

AmaPorter – Submersible motor pump



Applications:

- Pumping all types of waste water
- Disposal of sludges and solids-laden fluids

More information: www.ksb.com/products



2539.024/06-EN / 07.23 / © KSB SE & Co. KGaA 2023 · Subject to technical modification without prior notice

AmaPorter – Submersible motor pump

High operating reliability

even under tough operating conditions, due to generously sized motor, thermal overload protection by temperature switch integrated in the winding, and encapsulated, watertight motor design.

2 Safe connection

Plug-type connector, polarized to prevent incorrect insertion.

3 Service-friendly

all bolts made of stainless steel.

Easy to dismantle, even after years of operation.

4 Easy installation and removal

Straightforward installation of stationary pump with multiple choice of guiding type.

5 Trouble-free operation

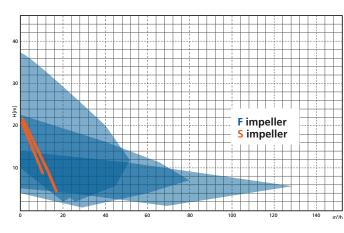
Clogging by rough media is prevented by

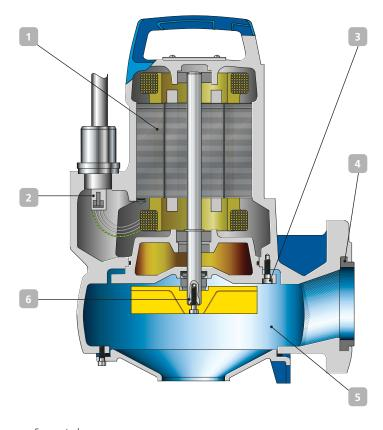
- large passage (free-flow impeller "F")
- by cutter with high mechanical resistance for waste water (cutter "S")

6 Long service life

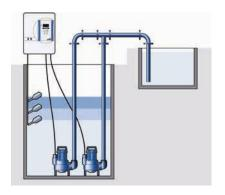
thanks to shaft made of corrosion-resistant stainless steel and single or double bi-rotational mechanical seal with special SiC/Al₂O₃ contact faces.

AmaPorter performance curves





Suggested
AmaPorter installation with LevelControl Basic 2



Technical data

	AmaPorter F	AmaPorter S
Capacity	Up to 130 m ³ /h (36.1 l/s)	Up to 17 m ³ /h (4.7 l/s)
Discharge head	38 m	21 m
Motor	4.2 kW with three-phase asynchronous motor 1.1 kW max. with single-phase a.c. motor	
Temperature	Up to +40 °C (+70 °C for short periods)	
Nominal diameter	DN 50, 65, 80	DN 50

Automation options: LevelControl Basic 2

