



## 62<sup>nd</sup> Annual Report, 2021





# Pumps, Valves & Services Everything for fluid transfer application





## KSB Limited opened a new service station in Baddi, Himachal Pradesh on November 26<sup>th</sup>, 2021

KSB Limited inaugurated it's 6th service station at Baddi, Himachal Pradesh, India at the hands of Mr. Rajeev Jain, Regional Executive Officer, KSB Asia West and Managing Director KSB Limited to provide reliable, efficient and prompt service for pumps to its customers. With its service stations situated at Noida, Howrah, Chennai, Odhav and Chinchwad, Baddi shall be the new addition to the portfolio.

This service station is a part of SupremeServ, the aftermarket business, which aims to provide world class services for our customers. Considering the huge installations of KSB pumps in the hilly areas of Himachal Pradesh and its adjoining states, setting up an additional company owned service station to be in the close proximity to our customers was necessary.

This service station is built in accordance with global best practices followed by KSB group and is equipped to provide superior service to its customers.



#### **Glimpse of the Inauguration Ceremony :**

## Inauguration of new Facility at Sinnar plant





We recently inaugurated a new facility in our Sinnar plant premises. This facility is about 9000 Sq.M and shall contain submersible /Industrial Finished goods, 4" motor pump packing automation line, 3" & 5" manual packing, Solar Business, Subcontract stores and Spare department





## KSB Limited inaugurates it's very first 'Innovation Lab' at Nashik, India



To provide an atmosphere where one can conceptualize new and innovative ideas and bring them into reality, we inaugurated our very first Innovation Lab in Nashik on 27th December, 2021.Germany has set up an Innovation Lab, which inspired us to undertake this remarkable initiative.

The lab is about 700 sq. ft. near Nashik and away from our Sinnar plant to ensure zerointervention with the factory functions and to provide an atmosphere where one can conceptualize new and innovative deas and bring them into reality.



## KSB Limited inaugurates it's first Mechanical Seal Repair Centre of KSB Asia West at KSB PPD Chinchwad location

This Centre will cater to the various repairs & service requirements of Mechnical Seals





## CONTENTS

## **KSB LIMITED**

## Page Nos.

General Information	2	
Notice of the Annual General Meeting	3 - 21	
Board's Report	22 - 27	
Annexure		
i. Form No. AOC - 1	28	
ii. Management Discussion and Analysis Report	29 - 33	
iii Report on Corporate Governance	34 - 48	
iv Other Annexures	49 - 70	
Auditors' Report	71 - 79	
Balance Sheet	80	
Statement of Profit and Loss	81	
Statement of Changes in Equity		
Statement of Cash Flows		
Notes forming part of Financial Statements	85 - 130	
Consolidated Financial Statements		

		ANNUAL GENERAL MEETING
Date	:	11th May, 2022
Day	:	Wednesday
Time	:	12.00 PM IST
Mode	:	Through Video Conferencing ("VC")/Other Audio Visual Means ("OAVM").

		COMMUNICATION DETAILS	
Tel No.	:	020-27101024	
Shareholders' Grievance Cell for 62nd AGM : Shraddha.Kavathekar@ksbin.onmicrosoft.com			
Website	:	www.ksbindia.co.in	

## **GENERAL INFORMATION**

#### Board of Directors

Mr. Gaurav Swarup (Chairman) Mr. D. N. Damania Mr. Pradip Shah Mr. V. K. Viswanathan Ms. Sharmila Barua Roychowdhury Dr. Stephan Bross Dr. Matthias Schmitz Mr. Rajeev Jain (Managing Director)

#### **Registered** Office

Office No. 601, Runwal R-Square, L.B.S. Marg, Mulund (West), Mumbai - 400 080.

#### Factories

Maharashtra -Pimpri, Pune, Chinchwad, Pune Vambori, Dist. Ahmednagar Sinnar, Dist. Nashik Kesurdi, Shirwal, Dist. Satara

Tamil Nadu -NSN Palayam, Coimbatore

#### Bankers

Deutsche Bank AG Standard Chartered Bank ICICI Bank Axis Bank HSBC Bank Federal Bank Kotak Mahindra Bank Citi Bank Central Bank of India

#### Chief Financial Officer

Mr. Milind Khadilkar

#### **Company Secretary**

Mr. Mahesh Bhave

#### Collaborators

KSB SE & Co. KGaA, Germany

#### Zonal and Branch Offices

North -	Noida (ZO)
Offices -	Chandigarh, Jaipur and Lucknow
East -	Kolkata (ZO)
Offices -	Bhubaneshwar, Jamshedpur and
	Raipur
West -	Mumbai (ZO)
Offices -	Odhav, Baroda, Indore and Pune
South -	Chennai (ZO)
Offices -	Bengaluru & Secunderabad

#### Registrar & Transfer Agent

Link Intime India Pvt. Ltd.

#### Statutory Auditors

Price Waterhouse Chartered Accountants LLP

#### **Cost Auditors**

Dhananjay V. Joshi & Associates

#### Secretarial Auditors

Nilesh Shah & Associates



## NOTICE

NOTICE is hereby given that the Sixty Second Annual General Meeting of the members of KSB LIMITED will be held on Wednesday, 11th May, 2022 at 12.00 P.M. IST through Video Conferencing ("VC")/Other Audio Visual Means ("OAVM") to transact the following business:

## **ORDINARY BUSINESS:**

- 1. To receive, consider and adopt the audited standalone financial statements and the audited consolidated financial statements of the Company for the year ended 31st December, 2021, together with the Board's Report and the Auditors' Report thereon.
- 2. To declare dividend on equity shares for the Financial Year 2021.
- 3. To appoint a Director in place of Dr. Matthias Schmitz (DIN: 07884418), who retires by rotation, and being eligible, offers himself for re-appointment.
- 4. To consider and, if thought fit, to pass with or without modification, the following resolution as an ORDINARY RESOLUTION:

"RESOLVED THAT pursuant to the provisions of Section 139 and other applicable provisions, if any, of the Companies Act, 2013 and Rules thereunder, M/s Price Waterhouse Chartered Accountants LLP (ICAI Firm Registration No. 012754N/N500016) who have offered themselves for re-appointment and have confirmed their eligibility to be appointed as the Statutory Auditors of the Company be and are hereby appointed as Statutory Auditors of the Company be and are hereby appointed as Statutory Auditors of the Company to hold office from the conclusion of 62nd Annual General Meeting until the conclusion of the 67th Annual General Meeting of the Company on such remuneration as shall be decided by the Board of Directors of the Company including any Committee thereof;

RESOLVED FURTHER THAT the Board of Directors of the Company be and is hereby authorized to perform and execute all such deeds, matters and things as may be deemed necessary or expedient to give effect to this resolution and for the matters annexed therewith or incidental thereto."

## SPECIAL BUSINESS:

Explanatory Statement under Section 102 of the Companies Act, 2013 ("the Act"), is annexed to the Notice.

5. To consider and, if thought fit, to pass, with or without modification, the following resolution as an ORDINARY RESOLUTION:

"RESOLVED THAT pursuant to the provisions of Section 148 of the Companies Act, 2013, the remuneration payable for the year ending 31st December, 2022 to M/s Dhananjay V. Joshi & Associates, Cost Accountants, Pune, (Firm Registration No. 000030), appointed by the Board of Directors of the Company to conduct the audit of the Cost Records of the Company, amounting to ₹ 4,85,000 (Rupees Four Lakhs Eighty Five Thousand) as also the payment of GST as applicable and reimbursement of out of pocket expenses incurred during the course of audit be and is hereby ratified and confirmed;

RESOLVED FURTHER THAT the Board of Directors of the Company be and is hereby authorized to perform and execute all such deeds, matters and things as may be deemed

necessary or expedient to give effect to this resolution and for the matters annexed therewith or incidental thereto."

6. To consider and, if thought fit, to pass the following Resolution as ORDINARY RESOLUTION:

"RESOLVED THAT pursuant to the provisions of section 188 and other applicable provisions, if any, of the Companies Act, 2013 and Rules thereunder, Regulation 23 of the Securities and Exchange Board of India (Listing Obligations and Disclosure Requirements) Regulations, 2015 ("Listing Regulations, 2015") and the Company's Related Party Transactions Policy, and subject to such approvals as may be necessary from time to time and on the recommendation of the Audit Committee and Board of Directors, the approval of the Members of the Company be and is hereby accorded to authorize the Board of Directors of the Company including any Committee thereof or Key Managerial Persons, to enter into contract(s)/arrangement(s)/ transaction(s) with KSB SE & Co. KGaA, Germany ("KSB SE, Germany") a Related Party within the meaning under the Act and the Listing Regulations, 2015 for purchase and sale of goods, rendering and availing of services, and other transactions, from time to time, on terms and conditions as Board of Directors may deem fit, up to an aggregate sum of ₹ 4,000 Million (Rupees Four Thousand Million) per annum, at arm's length basis and in the ordinary course of business of the Company, as per the details set out under the Explanatory Statement annexed;

RESOLVED FURTHER THAT the Board of Directors or Key Managerial Persons be and are hereby authorized to sign, execute, alter, negotiate all such deeds, agreements, contracts, applications, documents, forms, papers, writings that may be required for and on behalf of the Company and to perform all such deeds, matters and things including delegation of such authority as may be deemed necessary or expedient to give effect to this resolution and for the matters annexed therewith or incidental thereto."

> By Order of the Board GAURAV SWARUP Chairman

**Registered Office:** 

Office No. 601, Runwal R-Square, L.B.S. Marg, Mulund (West), Mumbai- 400 080,

Kolkata, 24th February, 2022



## NOTES:

- a. In view of Covid-19 pandemic, social distancing norms and restrictions on movement of persons at several places in the country and pursuant to General Circular Nos.14/2020, 17/2020, 20/2020, 02/2021 and 21/2021 dated 8th April, 2020, 13th April, 2020, 5th May, 2020, 13th January, 2021, 14th December 2021 respectively (collectively referred to as "MCA Circulars") issued by the Ministry of Corporate Affairs ("MCA") and in compliance with the provisions of SEBI (Listing Obligations and Disclosure Requirements) Regulations, 2015 ("Listing Regulations"), 2015 the 62nd Annual General Meeting ("AGM") of the Company is being held through VC / OAVM which does not require physical presence of members at a common venue. The proceedings of the AGM will be deemed to be conducted at the Registered Office of the Company which shall be the deemed Venue of the AGM.
- b. Since this AGM is being held through VC / OAVM, the facility for appointment of proxies by the Members will not be available for the AGM and hence the Proxy Form and Attendance Slip are not annexed to this Notice.
- c. Members attending the AGM through VC / OAVM shall be counted for the purpose of reckoning the quorum under Section 103 of the Act.
- d. Institutional / Corporate Members (i.e. other than individuals/HUF/NRI etc.) are required to send scanned copy of Board Resolution authorizing their representative to attend the AGM through VC / OAVM on its behalf and to vote through remote E-voting to the Company's Registrar & Transfer Agent ("RTA"), Link Intime India Pvt. Ltd. at the email address : rnt.helpdesk@linkintime.co.in
- e. The Register of Members and the Share Transfer Books of the Company will remain closed from Saturday, 30th April, 2022 to Wednesday, 11th May, 2022 (both days inclusive).
- f. Dividend as recommended by the Board of Directors, if declared at the AGM, will be paid on or after 25th May, 2022 to those members whose names appear in the Register of Members at the close of the business hours on 29th April, 2022 in respect of shares held by them in physical form and whose names appear in the statement of beneficial ownership furnished by National Securities Depository Limited and Central Depository Services (India) Limited at the close of the business hours on 29th April, 2022 in respect of shares held by them in dematerialised form.
- g. Unclaimed interim Dividend for the financial year ended 31st December, 2013 has been transferred to the Investor Education and Protection Fund ("IEPF") after completion of seven years in accordance with Section 124 of the Companies Act, 2013. Other unpaid dividends that are due for transfer are detailed below:

NOTICE (	Contd.)
----------	---------

Dividend	For the Financial Year ended	Date of Payment	Due for Transfer on
Final	31st Dec. '14	15th May '15	14th May '22
Final	31st Dec. '15	17th May '16	16th May '23
Final	31st Dec. '16	17th May '17	16th May '24
Final	31st Dec. '17	16th May '18	15th May '25
Final	31st Dec. '18	13th May'19	12th May'26
Final	31st Dec. '19	16th Oct'20	15th Oct'27
Final	31st Dec. '20	16th May'21	15th May'28

Members who have not encashed their Dividend Warrants/Demand Drafts pertaining to the earlier years may approach the Company's Registrar & Transfer Agent ("RTA"), Link Intime India Pvt. Ltd., at C 101, 247 Park, L B S Marg, Vikhroli West, Mumbai 400 083, for the same.

Pursuant to the provisions of Section 124 of the Companies Act, 2013 and Investor Education and Protection Fund Authority (Accounting, Audit, Transfer and Refund) Rules, 2016, all shares on which dividend has not been paid or claimed for seven consecutive years or more shall be transferred to an IEPF Account established by the Central Government, within thirty days of such shares becoming due for transfer to the Fund. The Members whose shares/ unclaimed dividend have been transferred to the Fund may claim the shares or apply for refund by making an application to IEPF Authority in form IEPF 5 (available on www.iepf.gov.in) along with requisite fee as decided by the Authority from time to time. The details of the unclaimed dividends are available on the Company's website at www.ksbindia.co.in and on the website of Ministry of Corporate Affairs at: www.mca.gov.in

- h. Members who hold equity shares in physical form and desirous of availing Electronic Clearance Scheme (ECS) facility for direct credit of dividend to their bank account, may submit their request to the Company's RTA. Any query related to dividend should be directed to RTA.
- i. The information regarding the Director/s who is/are proposed to be appointed/re- appointed, as required to be provided under Listing Regulations, 2015 and Secretarial Standard on General Meetings, is annexed hereto.
- j. In compliance with the aforesaid MCA Circulars and SEBI Listing Regulations, 2015 the Notice of the 61st AGM of the Company along with the Annual Report for the year 2021 is being sent only through electronic mode to those Members whose email addresses are registered with their respective Depository Participants ("Dps"), Company or Company's RTA. Members may note that the Notice of the AGM and the Annual Report for the year 2020 will also be available on the Company's website at www.ksbindia.co.in, and also on the website of the Stock Exchanges where the shares of the Company have been listed viz., BSE Limited- www.bseindia.com and National Stock Exchange of India Limited www.nseindia.com. The Company has published a Public Notice by way of advertisement with the required details of 62nd AGM, for information of the Members.



- k. Members having more than one folio in identical names are requested to consolidate the same.
- 1. The Company has made necessary arrangements for the members to hold their shares in dematerialised form. Members holding shares in physical form are requested to dematerialise their shares by approaching any of the Dps.
- M. All documents referred in the accompanying Notice and Statement setting out material facts will be available electronically for inspection for Members on all working days between 9.00 a.m. and 11.00 a.m upto Wednesday, 11th May, 2022 being the date of the AGM. Members seeking to inspect such documents can send an email at : Shraddha.Kavathekar@ksbin.onmicrosoft.com
- n. Since the AGM will be held through VC / OAVM, the Route Map is not annexed to this Notice.

## o. Instructions for Remote E-voting before AGM:

In compliance with the provisions of Section 108 of Act and Rule 20 of the Companies (Management and Administration) Rules, 2014 and the provisions of the Regulation 44 of the Listing Regulations, 2015, the members are provided with the facility to cast their vote electronically, through the remote e-voting services provided by Link Intime India Pvt. Ltd., on all resolutions set forth in this Notice.

The instructions for members opting to vote electronically are as under:

- i. Visit the e-Voting website of Link Intime India Private Limited ("LIIPL") at the link: https://instavote.linkintime.co.in
- ii. Click on "Log-in" under "Shareholders" section.
- iii. Now enter your User ID, password and image verification code (CAPTCHA) as shown on the screen.
- iv. User ID details are given below:
  - a. For CDSL: 16 digits beneficiary ID,
  - b. For NSDL: 8 Character DP ID followed by 8 Digits Client ID,
  - c. Members holding shares in Physical Form: Event Number + Folio Number registered with the Company/RTA.
- v. Password details are given below:

If you are using e-Voting system of LIIPL: https://instavote.linkintime.co.in for the first time or if you are holding shares in physical form, you need to follow the steps given below:

Click on "Sign Up" tab available under "Shareholders" section, register your details and set the password of your choice and confirm (the password should contain minimum 8 characters, at least one special character, at least one numeral, at least one alphabet and at least one capital letter).

vi. For shareholders holding shares in Demat Form or Physical Form:

PAN*	Enter your 10 digit alpha-numeric PAN issued by Income Tax Department (applicable for both demat shareholders as well as physical shareholders).	
	*Members who have not updated their PAN with the Company/ Depository are requested to use the sequence number which is enclosed/printed on Attendance Slip indicated in the PAN Field.	
DOB# DOI	Enter the DOB (Date of Birth)/DOI (Date of Incorporation) as recorded in your demat account or in the Company/DP records for the said demat account or folio.	
Dividend Bank details#	Enter the Dividend Bank Account Details as recorded in your demat account or in the Company records for the said demat account or folio.	
	#Please enter the DOB/ DOI or Dividend Bank Details in order to login. If the details are not recorded with the Depository or Company, please enter the member id / folio number in the Dividend Bank Details field as mentioned in instruction No. iv-c.	

- vi. After entering these details appropriately, click on "SUBMIT".
- viii. If you are holding shares in demat form and had registered on to e-Voting system of LIIPL at https://instavote.linkintime.co.in, and/or voted on an earlier voting of any Company then your existing password is to be used.
- ix. If Shareholders holding shares in Demat Form or Physical Form have forgotten password:

Enter User ID, select Mode and Enter Image Verification code (CAPTCHA). Click on "SUBMIT".

In case shareholder is having valid email address, Password will be sent to the shareholder's registered e-mail address. Else, shareholder can set the password of his/her choice by providing the information about the particulars of the Security Question & Answer, PAN, DOB/DOI, Dividend Bank Details etc. and confirm. (The password should contain minimum 8 characters, at least one special character, at least one numeral, at least one alphabet and at least one capital letter).

- x. The password is to be used by demat shareholders for voting on the resolutions placed by the Company in which they are a shareholder and eligible to vote, provided that the Company opts for e-voting platform of LIIPL.
- xi. For shareholders holding shares in physical form, the details can be used only for voting on the resolutions contained in this Notice.
- xii. It is strongly recommended not to share your password with any other person and take utmost care to keep your password confidential.
- xiii. After successful login, you will be able to see the notification for e-voting on the home page of INSTA Vote. Select/View "Event No" of the company, you choose to vote.



xiv. On the voting page, you will see "Resolution Description" and against the same the option "Favour/ Against" for voting.

Cast your vote by selecting appropriate option i.e. Favour/Against as desired.

Enter the number of shares (which represents no. of votes) as on the cut-off date under 'Favour/ Against'. You may also choose the option 'Abstain' and the shares held will not be counted under 'Favour/Against'.

- xv. If you wish to view the entire Resolution details, click on the 'View Resolutions' File Link.
- xvi. After selecting the appropriate option i.e. Favour/Against as desired and you have decided to vote, click on "SUBMIT". A confirmation box will be displayed. If you wish to confirm your vote, click on "YES", else to change your vote, click on "NO" and accordingly modify your vote.
- xvii. Once you confirm your vote on the resolution, you will not be allowed to modify or change your vote subsequently. You can also take the printout of the votes cast by you by clicking on "Print" option on the Voting page.
- xviii. Note for Non-Individual Shareholders and Custodians:
  - a. Non-Individual shareholders (i.e. other than Individuals, HUF, NRI etc.) and Custodian are required to log on to e-Voting system of LIIPL at https://instavote. linkintime.co.in and register themselves as 'Custodian/ Mutual Fund / Corporate Body'.
  - b. A scanned certified true copy of the Board resolution /authority letter/power of attorney etc. is required to be uploaded together with attested specimen signature of the duly authorised representative(s) in PDF format in the 'Custodian / Mutual Fund / Corporate Body' login for the Scrutinizer to verify the same.
- xix. Shareholders holding multiple folios/demat account shall choose the voting process separately for each of the folios/demat account.
- xx. Any person, who acquires shares of the Company and becomes a member of the Company after dispatch of the Notice and holding shares as of the cut-off date i.e., 5th May, 2022 follow the same instructions as mentioned above for e-voting.
- xxi. In case the shareholders have any queries or issues regarding e-voting, please refer the Frequently Asked Questions ("FAQs") and Instavote e-Voting manual available at https://instavote.linkintime.co.in, under Help section or write an email to enotices@linkintime.co.in or Call: Tel: 022 - 49186000.

## Other Instructions

 The remote e-voting period commences on Sunday, 8th May, 2022 at 9.00 am and ends on Tuesday, 10th May, 2022 at 5.00 p.m. During this period shareholders of the Company, holding shares either in physical form or in dematerialized form, as on Thursday, 5th May, 2022 (the cut- off date) may cast their vote electronically. The e-voting module shall be disabled for voting thereafter.

- ii. The voting rights of members shall be in proportion to their shares of the paid-up equity share capital of the Company as on Thursday, 5th May, 2022.
- iii. A person whose name is recorded in the Register of Members or in the Register of Beneficial Owners maintained by the depositories as on the cut-off date only shall be entitled to avail the facility of remote e-voting and voting during the AGM.
- iv. Ms. Ashwini Inamdar, Partner, M/s Mehta and Mehta Associates, Company Secretaries has been appointed as the Scrutinizer to scrutinize the voting process (electronically or otherwise) in a fair and transparent manner.
- v. The results declared along with the Scrutinizer's Report shall be placed on the Company's website at www.ksbindia.co.in within two days of the 62nd AGM of the Company to be held on 11th May, 2022.
- vi. The contact details for Registrar and Transfer Agent: Link Intime India Pvt. Ltd., Tel. No. : 022 4918 6270, E-mail:rnt.helpdesk@linkintime.co.in
- p. Instructions for Members to attend the AGM through (VC/OAVM) :

Members are entitled to attend the AGM through VC/OAVM provided by RTA, Link Intime Pvt. Ltd., by following the below mentioned process:

- i. Facility for joining the AGM through VC/OAVM shall open 15 minutes before the time scheduled for the AGM and shall be kept open till the expiry of 15 minutes after the scheduled time on first-come-first basis.
- ii. Members with >2% shareholding, Promoters, Institutional Investors, Directors, KMPs, Chair Persons of Audit Committee, Nomination and Remuneration Committee, Stakeholders Relationship Committee and Auditors etc. may be allowed to the meeting without restrictions of first-come-first serve basis.
- iii. Members will be provided with Insta Meet facility wherein they shall register their details and attend the AGM as under:
  - 1. Open the internet browser and open the URL https://instameet.linkintime.co.in
  - 2. Select the "Company" and "Event date" and register with your following details:
    - A. Demat Account No. or Folio No: Enter your 16 digit Demat Account No. or Folio No.
      - (a) Members holding shares in CDSL demat account shall provide 16 Digit Beneficiary ID
      - (b) Members holding shares in NSDL demat account shall provide 8 Character DP ID followed by 8 Digit Client ID
      - (c) Members holding shares in physical form shall provide Folio Number registered with the Company
    - **B. PAN:** Enter your 10-digit Permanent Account Number (PAN) (Members who have not updated their PAN with the Depository Participant (DP)/ Company shall use the sequence number provided to you, if applicable.
    - C. Mobile No.: Enter your mobile number.
    - D. Email ID: Enter your email id, as recorded with your DP/Company/RTA.



3. Click "Go to Meeting": You are now registered for InstaMeet and your attendance is marked for the meeting.

(Note: Members are encouraged to join the Meeting through Tablets/Laptops connected through broadband for better experience. Members are required to use Internet with a good speed (preferably 2 MBPS download stream) to avoid any disturbance during the meeting).

## q. Instructions for Members to Vote during the AGM:

- (a) Only those Members, who are present in the AGM through VC/OAVM facility and have not cast their vote on the Resolutions through remote e-voting and are otherwise not barred from doing so, shall be eligible to vote through e-voting system available during the AGM.
- (b) If any Votes are cast by the Members through the e-voting available during the AGM and if the same Members have not participated in the meeting through VC/OAVM facility, then the votes cast by such Members shall be considered invalid as the facility of e-voting during the meeting is available only to the Members attending the meeting.
- (c) Members who have voted through remote e-voting will be eligible to attend the AGM. However, they will not be eligible to vote at the AGM.

Once the electronic voting is activated by the scrutinizer/ moderator during the AGM, the Members who have not exercised their vote through the remote e-voting can cast the vote as under:

- i. On the Members VC page, click on the link for e-Voting "Cast your vote"
- ii. Enter your 16 digit Demat Account No. / Folio No. and OTP (received on the registered mobile number/ registered email Id) received during registration for InstaMEET and click on "Submit".
- iii. After successful login, you will see "Resolution Description" and against the same the option "Favour/Against" for voting.
- iv. Cast your vote by selecting appropriate option i.e. "Favour/Against" as desired. Enter the number of shares (which represents no. of votes) as on the cut-off date under 'Favour/Against'.
- v. After selecting the appropriate option i.e. Favour/Against as desired and you have decided to vote, click on "Save". A confirmation box will be displayed. If you wish to confirm your vote, click on "Confirm", else to change your vote, click on "Back" and accordingly modify your vote.
- vi. Once you confirm your vote on the resolution, you will not be allowed to modify or change your vote subsequently.
- r. Instructions for Members to Speak during the AGM:
  - i. Members who would like to express their views/ask questions during the meeting may register themselves as a speaker by sending their request on or before 3rd May 2022, mentioning their name, demat account number/folio number, e-mail ID, mobile number at: Shraddha.Kavathekar@ksbin.onmicrosoft.com

- ii. Only those Members who have registered themselves as a speaker will be allowed to express their views/ ask questions during the meeting.
- iii. Members will get confirmation on first cum first basis. First 10 Speakers registered with the Company will only be allowed to speak at the AGM for a duration upto 3 minutes each.
- iv. Members will receive "speaking serial number" once they mark attendance for the meeting.
- v. Members are requested to speak only when moderator of the meeting/ management will announce the name and serial number for speaking.
- vi. Please remember your speaking serial number and start your conversation with panelist by switching on video mode and audio of your device.
- vii. Please note that the Company reserves the right to restrict the number of questions and number of speakers, depending upon availability of time as appropriate for smooth conduct of the AGM.

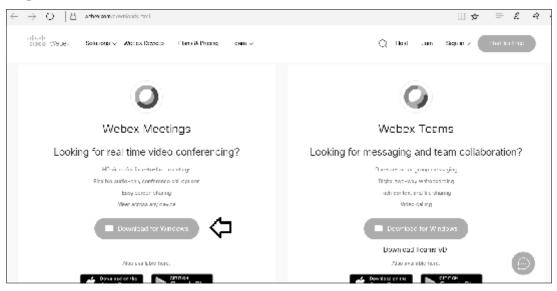
The Members who do not wish to speak during the AGM but have queries may send their queries in advance on or before 3rd May, 2022 mentioning their name, demat account number/ folio number, e-mail ID, mobile number at:

Shraddha.Kavathekar@ksbin.onmicrosoft.com

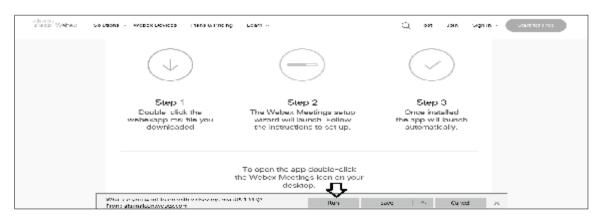
These queries will be replied to by the Company suitably by e-mail.

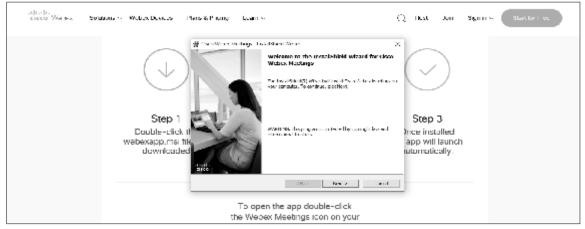
For a smooth experience of viewing the AGM proceedings of Link Intime India Pvt. Ltd. InstaMEET, shareholders/ members who are registered as speakers for the event are requested to download and install the Webex application in advance by following the instructions as following:

p. Please download and install the Webex application by clicking on the link https://www.webex.com/downloads.html/









altali cisco webeci Folinos - Manai amina i	aan simong Lean - C	) line line wige n ⊂ -πατικεί το
Step 1 Double elickre webexapp.msi fil downloaded	Certainer, generalizer faller bereichtigt der innen ein Generalen Agreenenis (D. 2000). Bis Still für Nationen zum die Kinnen der Treibulg der Statik zum Kennig Gulder um Treibulg der sin	Stop 3 noe installed app will launch utomatically.



or

q. If you do not want to download and install the Webex application, you may join the meeting by following the process mentioned as under:

Step 1: Enter your First Name, Last Name and Email ID and click on "Join Now".

1 (A): If you have already installed the Webex application on your device, join the meeting by clicking on "Join Now".

Click on "Run a temporary application", an exe file will be downloaded. Click on this exe file to run the application and join the meeting by clicking on "Join Now".

1 (B): If Webex application is not installed, a new page will appear giving you an option to either Add Webex to chrome or Run a temporary application.

altatta cisco Webex	
Event Information:	Cosish: Monital Tree
Event status:	Join Event Now
Date and time:	You cannot join the event now because it has not started
Duration:	First name:
Description:	Last name: Mention your First name, Last name and
	Email address:
	Event preswand:
ey joining this event, you are accepting the Cisco Webex <u>terms of Service</u> and <u>Privacy</u> Statement.	
	4
	- Jon by branker MEM
<u>^</u>	If you are the host, start your event.

In case shareholders/members have any queries regarding login, they may send an e-mail to instameet@linkintime.co.in or contact on: - Tel: 022-49186175.

## s. Instructions for Income Tax compliances with respect to dividend:

- i. The Finance Act, 2020 has abolished dividend distribution tax (DDT). Accordingly, effective from 1st April, 2020, dividend income will be taxable in the hands of shareholders. Hence the Company is required to deduct tax at source ("TDS") from the amount of dividend paid to shareholders at the prescribed rates. The detailed TDS rates and required documents for claiming non-deduction/lower deduction of TDS are uploaded in the website of the company at: www.ksbindia.co.in
- ii. To avail the benefit of non-deduction/lower deduction of TDS kindly submit the required documents by email to ksbdivtax@linkintime.co.in on or before 3rd May, 2022:

or

The forms/documents (duly completed and signed) for claiming tax exemption are required to be uploaded on the url: https://linkintime.co.in/formsreg/submission-of-form-15g-15h.html

- On this page the user shall be prompted to select / share the required information therein to register their request.



- iii. The forms for tax exemption can be downloaded from Link Intime's website. The url for the same is: https://www.linkintime.co.in/client-downloads.html
  - On this page select the General tab. All the forms are available under the head "Form 15G/15H/10F"
- iv. The upload of forms/documents (duly completed and signed) on the above mentioned URL of Link Intime India Private Ltd should be done on or before to enable the Company to determine and deduct appropriate TDS / Withholding Tax.
- v. Incomplete and/or unsigned forms and declarations will not be considered by the Company. No communication on the tax determination/ deduction shall be considered after 3rd May, 2022.
- vi. In terms of the MCA and SEBI circular, in case the Company is unable to pay the dividend to any share holder by electronic mode due to non-availability of the details of their bank account, the Company will upon normalisation of the postal services, despatch the Dividend Warrants/Demand Drafts to such share holders by post.
- vii. All communications/ queries in this respect should be addressed to our RTA, Link Intime India Private Limited to: ksbdivtax@linkintime.co.in

## ANNEXURE TO THE NOTICE

## EXPLANATORY STATEMENT PURSUANT TO THE PROVISIONS OF SECTION 102 OF THE COMPANIES ACT, 2013

## **BUSINESS 4:**

Pursuant to the provisions of Section 139 of the Act and the Rules thereunder, M/s Price Waterhouse Chartered Accountants LLP (ICAI Firm Reg. No. 012754N/N500016), Chartered Accountants, complete their term as Statutory Auditors of the Company at the conclusion of 62nd Annual General Meeting.

In view of the above, the Board of Directors of the Company, on the recommendation of the Audit Committee has re-appointed M/s Price Waterhouse Chartered Accountants LLP as Statutory Auditors for a term of five years from the conclusion of 62nd Annual General Meeting until the conclusion of the 67th Annual General Meeting subject to approval of the Members of the Company on such remuneration plus applicable taxes and out of pocket expenses as shall be decided by the Board of Directors including any Committee thereof. M/s Price Waterhouse Chartered Accountants LLP, have communicated their willingness and eligibility to be re-appointed as statutory auditors of the company. Accordingly, the Board recommends the appointment of M/s Price Waterhouse Chartered Accountants LLP as statutory auditors of the company for approval of the members.

The recommendations are based on the fulfilment of the eligibility criteria prescribed by RBI guidelines and the Companies Act, 2013 with regard to the fulltime partners, statutory and branch audit experience of the firms, capability, independence assessment.

Credentials: M/s Price Waterhouse Chartered Accountants LLP is registered with the Institute of Chartered Accountants of India (Registration No. 012754N/N500016). The Firm was established in the Year 1991 and was converted into a Limited Liability Partnership in the Year 2014. The registered office of the Firm is at Sucheta Bhawan, 11 A, Vishnu Digambar Marg, New

Delhi -110 002 and has ten branch offices in various cities in India. The Firm is primarily engaged in providing auditing and other assurance services to its clients and is a member firm of M/s Price Waterhouse & Affiliates, a network of firms registered with the Institute of Chartered Accountants of India, having Network Registration No. NRN/E/14. Price Waterhouse & Affiliates is a network of twelve separate, distinct and independent Indian chartered accountant firms, each of which is registered with the Institute of Chartered Accountants of India. M/s Price Waterhouse Chartered Accountants LLP have subjected themselves to the peer review process of Institute of Chartered Accountants of India (ICAI) and hold a valid certificate issued by the Peer Review Board of the ICAI.

The Directors recommend the resolution for approval.

None of the Directors or Key Managerial Personnel of the Company or their relatives are in any way, concerned or interested, financially or otherwise, in the said resolution.

## **BUSINESS 5:**

The Board of Directors of the Company, on the recommendation of its Audit Committee, has approved the appointment of M/s Dhananjay V. Joshi & Associates, Cost Accountants, Pune, as the Cost Auditors to conduct the audit of the cost records of the Company for the financial year ending 31st December, 2022. In accordance with the provisions of Section 148 of the Companies Act, 2013 read with the Companies (Audit and Auditors) Rules, 2014, the remuneration payable to the Cost Auditors has to be ratified by the members of the Company. Accordingly, consent of the members is sought by way of an Ordinary Resolution as set out at Business No. 5 of the Notice for ratification of the remuneration amounting to ₹ 4,85,000 plus applicable GST and out-of pocket expenses incurred by them in connection with the aforesaid audit.

The Directors recommend the resolution for approval.

None of the Directors or Key Managerial Personnel of the Company or their relatives are in any way, concerned or interested, financially or otherwise, in the said resolution.

## **BUSINESS 6:**

The Members of the Company had approved material Related Party Transactions ("RPT") upto ₹ 2,000 Million per annum, between the Company and KSB SE, Germany at the 54th Annual General Meeting of the Company held on 22nd April, 2015.

Based on the below justification the Audit Committee and Board of Directors in their respective meetings held on 24th February, 2022 have recommended to increase the said limit of material RPTs to an amount upto ₹ 4,000 Million per annum upto the date of the AGM to be held during the Financial year 2026.

Pursuant to the amendments in the Listing Regulations, 2015, proposed revised material RPT with KSB SE, Germany will require prior approval of the Members since the said transactions exceed 10% of the consolidated turnover of the Company. Pursuant to the provisions of Section 188 of the Act and Regulation 23 of Listing Regulations, 2015 the Company is seeking approval of the Members for revised material RPT limit with KSB SE, Germany.

The other related information as envisaged under the Act and SEBI Regulations, 2015 are furnished hereunder:



No.	Particulars	Details
a)	Type, material terms and particulars of the proposed transactions	Commercial transactions on an ongoing basis for purchase and sale of goods / rendering and availing of services related to business mainly for products, sales support, systems including IT, knowhow and royalty. These transactions are in the ordinary course of business and are conducted on an arm's length basis.
		Terms and conditions for transactions in ordinary course of business and arm's length:
		<ul> <li>i. Delivery of materials – Mainly FOB;</li> <li>ii. Services – On satisfactory completion;</li> <li>iii. Payment terms – As per the Agreements;</li> <li>iv. Indirect taxes - as applicable</li> <li>v. Currency – Euro/ USD</li> </ul>
b)	Name of the related party and its relationship with the listed entity or its subsidiary, including nature of its concern or interest (financial or otherwise);	KSB SE & Co. KGaA ("KSB SE, Germany"), being Company's collaborators and the parent Company of KSB Limited. KSB SE, Germany holds 40.54% shares of the total issued and paid up share capital of KSB Limited through its wholly owned subsidiary Canadian Kay Pump Limited, Toronto, Canada.
c)	Tenure of the proposed transaction (particular tenure shall be specified);	The transactions are undertaken from time to time depending on needs of business. Sale and purchase of goods are against specific orders. Services are based on Agreements for a period. The proposed approval is sought for transactions to be entered upto the Annual General Meeting of the Company to be held in the Financial Year 2026.
d)	Value of the proposed transaction;	Not exceeding INR 4,000 Million in each financial year. KSB Limited has existing and prospective contracts/ agreements/ transactions with KSB Germany.

No.	Particulars	Details
		This includes contracts or arrangements entered into for delivery/receipt of products which are likely to continue beyond a financial year and hence not fully comparable to the executed projects value reported in the audited financial statements.
		The annual value of the transactions proposed is estimated on the basis of the Company's current level of business operations and future business projections.
e)	The percentage of the listed entity's annual consolidated turnover, for the immediately preceding financial year, that is represented by the value of the proposed transaction	More than 10%.
f)	If the transaction relates to any loans, inter-corporate deposits, advances or investments made or given by the listed entity or its subsidiary:	Not Applicable
	<ul> <li>i) details of the source of funds in connection with the proposed transaction;</li> </ul>	
	<ul> <li>ii) where any financial indebtedness is incurred to make or give loans, inter-corporate deposits, advances or investments: nature of indebtedness, cost of funds and tenure;</li> </ul>	
	<ul> <li>iii) applicable terms, including covenants, tenure, interest rate and repayment schedule, whether secured or unsecured; if secured, the nature of security; and</li> </ul>	
	iv) the purpose for which the funds will be utilized by the ultimate beneficiary of such funds pursuant to the RPT.	



No.	Particulars	Details
g)	Justification as to why the RPTs are in the interest of the listed entity	The proposed transactions with KSB SE, Germany play a significant role in the Company's business operations. These transactions are critical to the business interest of the Company considering the export potential, strategic value to the Business, technology support, administrative support, sales support, manufacturing support, requirements of third-party customers, strategic outsourcing, strategy based on location and customers and similar reasons.
h)	A copy of the valuation or other external party report, if any such report has been relied upon;	The transactions do not contemplate any valuation.
i)	A statement that the valuation or other external report, if any, relied upon by the listed entity in relation to the proposed transactions will be made available through the registered e-mail address of the shareholders;	Not Applicable
j)	Percentage of the counter-party's annual consolidated turnover that is represented by the value of the proposed RPT on a voluntary basis	Less than 2% (as per the financial statements of KSB SE, Germany for the year ended December 31, 2021)
k)	Name of the Director or KMP who is related, if any	None of the Directors and Key Managerial Personnel of the Company or their respective relatives are concerned or interested financially or otherwise in the Business No. 6 of the Notice, except to the extent of their shareholding, if any, in the Company and except Mr. Rajeev Jain, Dr. Stephan Bross and Dr. Matthias Schmitz and Dr. Stephan Bross being nominee/ representative of KSB SE, Germany on the Board of KSB Limited.

No.	Particulars	Details
1)	Any other information that may be relevant	KSB SE, Germany is one of the world's leading manufacturers of pumps, valves and systems for process engineering applications, building services, for water and waste water management, energy and mining sectors. The Group has a presence across more than 100 countries with its own sales and marketing organizations, manufacturing facilities and service operations having its head quarters situated at Germany.
		KSB Limited, over and above the standard products, operates in core infrastructure, capital goods sectors such as energy, oil and gas, process industry, solar, etc. The products to such projects are long lead items depending on complexity of development and execution. The amount sought to be approved takes this aspect into consideration. Approval of the proposed Resolution will allow the Company to accept large value orders for such major projects.

Accordingly, the Directors recommend the Resolution for the approval of the Members.



## Notes on Director/s seeking appointment/re-appointment

As required under Listing Regulations, 2015 and Secretarial Standards on General Meetings, particulars of Director who is to be appointed/re-appointed are given below:

Name of the Director	Dr. Matthias Schmitz
Director Identification	07884418
Number	
Date of Birth	15 November, 1963
Director since	25th July, 2017
Qualifications	Doctorate and, Engineering and Business Administration degree from University of Kaiserslautern
Experience	Vast experience in the engineering industry
List of other Directorships in India	Nil
Chairmanship/ Membership of Audit and Stakeholders' Relationship Committees in other Public companies	Nil
Relationship with other Directors and Key Managerial Personnel	Nil
No. of shares held in the Company	Nil
No. of Board meetings attended during last Financial Year	4 (Four)
Details of Remuneration paid/ sought to be paid	Sitting fees and commission
Terms and conditions of appointment	Non Executive Director (Non Independent), liable to retire by rotation.

## **BOARD'S REPORT**

## То

The Shareholders,

The Board of Directors have pleasure to submit the report and audited financial statements of the Company for the year ended 31st December, 2021.

## FINANCIAL RESULTS AND DIVIDEND

Financial Results (Standalone):

		₹ Million
	Year ended December 31, 2021	Year ended December 31, 2020
Revenue from operations and Other Income	15,336.68	12,404.14
Profit before tax	1,972.79	1,549.34
Income tax expense		
Current	560.50	421.79
Tax settlement relating to previous years	-	190.38
Deferred tax	(53.73)	(36.21)
Total tax expense	506.77	575.96
Profit for the year	1,466.02	973.38
Other comprehensive income	6.39	(37.74)
Total comprehensive income	1,472.41	935.64
Appropriations:		
Opening balance of retained earnings	7,027.71	6,370.53
Profit for the year	1,466.02	973.38
Dividend paid (including tax thereon)	(295.87)	(278.46)
Other comprehensive income recognised directly in retained earnings	6.39	(37.74)
Total retained earnings	8,204.25	7,027.71
EPS	42.12	27.96

The Company does not propose to transfer any amount to its Reserves for the year under review.

## Dividend:

The Board of Directors propose a dividend of ₹12.50 per share of ₹10 each (125 %).

Dividend Distribution Policy of the Company as required under Securities and Exchange Board of India (Listing Obligations and Disclosure Requirements) Regulations, 2015 ("Listing Regulations, 2015") is available on the Company's website at: www.ksbindia.co.in

## **GENERAL REVIEW**

## Working:

The Financial year 2021 posed challenges on account of the second wave of COVID-19, but with adherence to strict safety protocols, the Company managed to keep the impact on the operations and business activities to minimum. The company's plants across locations have performed well despite multi-pronged challenges. During the year, we took up capacity expansion project at our plant in Sinnar, which is nearing completion. The Company is focusing on new segments like Solar, which has helped us achieve good growth in Solar pumps business.

The company could achieve good performance during the year 2021, despite multiple challenges



in terms of COVID-19 restrictions, commodity price increase and supply chain disruptions on the back of excellent mitigation strategies adopted by the management. Building supply chain resilience and long term capabilities has helped the Company in reducing impact of disruptions and improving productivity.

Export increased by ₹652 Million from ₹2,373 Million last year to ₹3,025 Million.

The Company continues with its efforts to maintain growth even during the continued pandemic situation and related challenges.

## **Credit Rating:**

Reaffirmation for the Long Term rating (Fund based) [ICRA] AA+ (stable) and Short Term Rating [ICRA] A1+ assigned for the Line of Credit of the Company continues during the year 2021. This reaffirms the high reputation and the trust Company has earned for its sound financial management and its ability to meet financial obligations. Below Credit Ratings are obtained during past 3 years:

Year	Amount (₹ in Million)	Rating
2020	25,000.00	Long Term AA+, Short Term A1+
2019	25,000.00	Long Term AA+, Short Term A1+
2018	12,000.00	Long Term AA+, Short Term A1+

The Company does not have any debt instruments, fixed deposit program or any scheme for mobilization of funds and accordingly it has not obtained any credit ratings during the financial year for these purposes.

## Fixed Deposits:

The Company has not accepted any deposits.

## Transfer to Investor Education and Protection Fund ("IEPF"):

During the year, in accordance with section 125 of the Companies Act, 2013 ("the Act") an amount of ₹ 4,18,991.50 being unclaimed dividends up to the year 31st December, 2013, were transferred to the Investor Education and Protection Fund established by the Central Government.

Pursuant to the provisions of Investor Education and Protection Fund Authority (Accounting, Audit, Transfer and Refund) Rules 2016 ("IEPF Rules"), as amended, the shares on which dividend remains unpaid / unclaimed for seven consecutive years or more shall be transferred to the Investor's Education and Protection Fund (IEPF). Accordingly, during the year Company has transferred 2,836 equity shares to the IEPF. The details of equity shares transferred are available on the Company's website at: www.ksbindia.co.in

## Subsidiary and Associate:

The Company has 1 subsidiary, viz. Pofran Sales and Agency Limited and 1 associate, viz. KSB MIL Controls Limited as on 31st December, 2021.

In accordance with Section 129 (3) of the Act and Regulation 34 of Listing Regulations, 2015, the audited consolidated financial statements of the Company form part of the Annual Report. A statement containing salient features of the financial statements of the Company's subsidiary and associate is annexed to this Report in prescribed form AOC-1 as Annexure I.

The audited financial statements of Pofran Sales and Agency Limited for the year ended 31st March, 2021 have been placed on the website of the Company viz. www.ksbindia.co.in and are available for inspection at the registered office of the Company. The Company will also make

available these documents electronically upon request by any member of the Company interested in obtaining the same.

MANAGEMENT DISCUSSION AND ANALYSIS REPORT

Annexed to this report as Annexure II.

## REPORT ON CORPORATE GOVERNANCE

Annexed to this Report alongwith certificate thereon as Annexure III.

#### BUSINESS RESPONSIBILITY REPORT

Annexed to this report as Annexure IV.

## ANNUAL RETURN

In accordance with the provisions of the Act, the Annual Return of the Company is hosted on website of the Company at : www.ksbindia.co.in

#### PARTICULARS OF CONTRACTS OR ARRANGEMENTS WITH RELATED PARTIES

Contracts or arrangements with related parties referred to under Section 188 of the Act, entered into during the financial year, were on an arm's length basis. No material contracts or arrangements with related parties were entered into during the year under review. Accordingly, no transactions are being reported in form AOC- 2 in terms of section 134 of the Act.

DISCLOSURE UNDER REGULATION 34(3) OF SEBI LISTING REGULATIONS, 2015

There are no loans and advances in the nature of loans to subsidiary/associate/firms/ Companies in which Directors are interested.

## PARTICULARS OF LOANS, GUARANTEES OR INVESTMENTS

The Company has not granted any loans, guarantees and investments covered under section 186 of the Act during the year.

## VIGIL MECHANISM / WHISTLE BLOWER POLICY

The Company has established a vigil mechanism to provide avenues to the stakeholders to bring to the attention of the management, the concerns about behaviours employees that raise concerns including fraud by using the mechanism provided in the Whistle Blower Policy. The details of the said policy are included in the report on Corporate Governance.

## **RISK MANAGEMENT**

The Company has laid down procedures and informed the Board members about the risk assessment and minimization procedures. These procedures are periodically reviewed to ensure that executive management controls risk through means of a properly defined framework. The Risk Management Committee monitors the risks and their mitigation actions.

## SIGNIFICANT AND MATERIAL ORDERS PASSED BY THE REGULATORS OR COURTS

There is no significant or material order passed during the year by any regulators, courts or tribunals impacting the going concern status of the Company or its future operations.



## MATERIAL CHANGES AND COMMITMENTS AFFECTING THE FINANCIAL POSITION OF THE COMPANY

There have been no material changes and commitments affecting the financial position of the Company which have occurred between the end of the financial year of the Company to which the financial statements relate and the date of this report.

## POLICY ON PREVENTION, PROHIBITION AND REDRESSAL OF SEXUAL HARASSMENT OF WOMEN AT WORKPLACE

The Company has complied with provisions relating to the constitution of Internal Complaints Committee under the Sexual Harassment of women at Workplace (Prevention, Prohibition and Redressal) Act, 2013 and Rules framed thereunder, to redress complaints received regarding sexual harassment. The Company has in place a policy in line with the requirements of the said Act. During the year, nil complaint with allegations of sexual harassment was received by the Company.

## DIRECTORS AND KEY MANAGERIAL PERSONNEL

Dr. Matthias Schmitz retires by rotation and is eligible for reappointment. The Board recommends the re-appointment.

The Members in the 61st Annual General Meeting of the Company held on 29th April, 2021, based on recommendation of the Nomination and Remuneration Committee, and the Board of Directors, had re-appointed Mr. Rajeev Jain as Managing Director and Key Managerial Personnel of the Company for a term of 5 years effective from 1st July, 2021.

## DECLARATIONS BY INDEPENDENT DIRECTORS

The Independent Directors have given a declaration to the Company that they meet the criteria of independence as per Section 149(6) of the Act and Regulation 25 of the Listing Regulations, 2015.

## **BOARD MEETINGS**

During the year ended 31st December, 2021, four meetings of the Board were held.

## POLICY ON DIRECTORS' APPOINTMENT AND REMUNERATION

The policy on Director's appointment and remuneration including criteria for determining qualifications, positive attributes, independence of Director, and other matters forms part of report on Corporate Governance. The detailed policy is available on the Company's website at: www.ksbindia.co.in

## EVALUATION OF BOARD OF DIRECTORS

The details of the annual evaluation of Board, its Committees and individual Directors are mentioned in the report on Corporate Governance.

## BOARD COMMITTEES

The Company has five Committees of Board, viz,

- 1. Audit Committee
- 2. Stakeholders' Relationship Committee
- 3. Nomination and Remuneration Committee
- 4. Corporate Social Responsibility Committee
- 5. Risk Management Committee

Details of all the Committees along with their composition, terms of reference and meetings held

during the year are provided in report on Corporate Governance.

## DIRECTORS' RESPONSIBILITY STATEMENT

Pursuant to Section 134(5) of the Act, the Board of Directors report that:

- (a) in the preparation of the annual accounts, the applicable accounting standards had been followed along with proper explanation relating to material departures;
- (b) they have selected such accounting policies and applied them consistently and made judgments and estimates that are reasonable and prudent so as to give a true and fair view of the state of affairs of the Company at the end of the financial year and of the profit or loss of the Company for that period;
- (c) proper and sufficient care has been taken for the maintenance of adequate accounting records in accordance with the provisions of this Act for safeguarding the assets of the Company and for preventing and detecting fraud and other irregularities;
- (d) they have prepared the annual accounts on a going concern basis;
- (e) proper internal financial controls are in place and that such internal financial controls are adequate and are operating effectively; and
- (f) systems to ensure compliance with the provisions of all applicable laws were in place and that such systems were adequate and operating effectively.

## PARTICULARS OF EMPLOYEES AND RELATED INFORMATION

In terms of the provisions of Section 197(12) of the Act read with Rule 5 of the Companies (Appointment and Remuneration of Managerial Personnel) Rules, 2014, a statement containing the disclosures pertaining to remuneration and other details as required under the Act and the above Rules are provided in the Annual Report. The disclosures as specified under Rule 5(1) of the Companies (Appointment and Remuneration of Managerial Personnel) Rules, 2014, is annexed to this Report as Annexure V.

The information regarding employee remuneration as required pursuant to Rule 5(2) and Rule 5(3) of the Companies (Appointment and Remuneration of Managerial Personnel) Rules, 2014, will be available electronically for inspection by members on all working days (Monday to Friday) between 10.00 a.m. and 12.00 noon upto Wednesday 11th May, 2022, being the date of the 62nd AGM. Any member interested in obtaining such information may write to the Company Secretary and the same will be furnished electronically on such request.

## STATUTORY AUDITORS

Pursuant to the provisions of Section 139 of the Act and the Rules thereunder, M/s Price Waterhouse Chartered Accountants LLP (Firm Reg. No. 012754N/N500016), the present Auditors of the Company, complete their term as Statutory Auditors of the Company at the conclusion of 62nd Annual General Meeting.

In view of the above, the Board of Directors of the Company, on the recommendation of the Audit Committee has recommended re-appointment of M/s Price Waterhouse Chartered Accountants LLP, as Statutory Auditors of the Company for a term of five years from the conclusion of this Annual General Meeting until the conclusion of the 67th Annual General Meeting. The said Auditors have communicated their willingness and eligibility as statutory auditors of the company.



Accordingly, the Board recommends the re-appointment of M/s Price Waterhouse Chartered Accountants LLP, as statutory auditors of the company for approval of the shareholders.

## **COST AUDITORS**

Maintenance of cost records as specified by the Central Government under sub-section (1) of section 148 of the Act, 2013, is required by the Company and accordingly such accounts and records are prepared and maintained. Pursuant to Section 148, the Board on the recommendation of the Audit Committee has re-appointed M/s Dhananjay V. Joshi and Associates, Cost Accountants, Pune as Cost Auditors to carry out the audit of Cost Accounts of the Company for the financial year 2022 at a remuneration as mentioned in the Notice convening the 62nd Annual General Meeting and the same is recommended for your consideration and ratification. The Cost Audit Report for financial year 2020 which was due to be filed with the Ministry of Corporate Affairs before 29th June, 2021, was filed on 24th June, 2021 and it did not contain any qualification, reservation, adverse remark or disclaimer.

## SECRETARIAL AUDITORS

Pursuant to provisions of Section 204 of the Act and Rules thereunder, the Secretarial Audit Report for financial year 2021 issued by Secretarial Auditors, M/s Nilesh Shah and Associates, Company Secretaries, Mumbai is annexed to this report as Annexure VI and it does not contain any qualification, reservation, adverse remark or disclaimer except the self explanatory comments.

The Board based on the recommendation of Audit Committee has appointed M/s Mehta and Mehta Associates, Company Secretaries as the Secretarial Auditors of the Company for the Financial Year 2022.

## SECRETARIAL STANDARDS

During the year 2021, the Company has complied with applicable Secretarial Standards issued by the Institute of the Company Secretaries of India.

## CONSERVATION OF ENERGY, TECHNOLOGY ABSORPTION AND FOREIGN EXCHANGE EARNINGS AND OUTGO

Information as required to be given under Section 134(3)(m) of the Act read with Rule 8(3) of the Companies (Accounts) Rules, 2014 is furnished in the annexure to this report as Annexure VII.

## CORPORATE SOCIAL RESPONSIBILITY (CSR)

The composition of the CSR Committee, CSR Policy and other required details are given in the Annual Report on CSR Activities annexed to this Report as Annexure VIII.

## ACKNOWLEDGEMENTS

The Board of Directors are grateful to Canadian Kay Pump Ltd., the main shareholder, and to KSB SE & Co. KGaA, Germany, the Company's collaborators, for their valuable assistance and support. They wish to record their appreciation for the co-operation and support of the Company's shareholders, bankers and all employees including the workers, staff and management and all others concerned with the Company's business.

On behalf of the Board of Directors GAURAV SWARUP Chairman

## **ANNEXURE TO BOARD'S REPORT**

#### ANNEXURE I TO BOARD'S REPORT

## FORM NO. AOC-1

#### Statement containing salient features of the financial statement of subsidiaries/associate companies as per Section 129 (3) and Rules thereunder Part "A": Subsidiaries

Talt A . Subs	₹ Million
Name of the subsidiary	Pofran Sales and Agency Limited
The date since when subsidiary was acquired	7th January, 2005
Reporting period for the subsidiary concerned, if different from the holding company's reporting period	1st April, 2021 to 31st March, 2022*
Reporting currency and Exchange rate	₹
Share capital	0.50
Reserves & Surplus	1.30
Total Assets	1.85
Total Liabilities	0.05
Investments	-
Turnover	_**
Profit / (Loss) before taxation	(0.09)
Provision for taxation	0.01
Profit / (Loss) after taxation	(0.08)
Proposed Dividend	-
% of shareholding	100

\*The consolidation is based on the unaudited financial information for the period ended as on 31st December, 2021 of the subsidiary.

\*\* Subsidiary's business operations are temporarily stopped subsequent to termination of agency agreement with its sole customer.

Part	<b>"B"</b> :	Associate
------	--------------	-----------

Part "B": Ass	Territe ₹ Million
Name of the associate	KSB MIL Controls Limited
The date on which associate was associated / acquired	24th October, 1997
Latest audited Balance Sheet date	31st December, 2021
Number of shares of associate held by the company on the year end	7,35,000
Amount of investment in associate	62.65
Extent of holding %	49%
Description of how there is significant influence	Ownership of 20% or more of the voting power
Reason why the associate is not consolidated	Ownership of not more than 50% of the voting Power and no control over the Board
Networth attributable to shareholding as per latest audited Balance Sheet	697.48
Profit / Loss for the year	131.02
i. Considered in consolidation	64.02
ii. Not Considered in consolidation	66.82

	For and or
Milind Khadilkar	Gaurav Sw
Chief Financial Officer, Pune	Chairman
Mahesh Bhave	D. N. Dam
Company Secretary, Pune	Director, P

For and on behalf of the Board of Directors

warup 1, Kolkata

nania Pune

Rajeev Jain Managing Director, Pune

24th February, 2022



## MANAGEMENT DISCUSSION AND ANALYSIS REPORT

#### ANNEXURE II TO BOARD'S REPORT

## INTRODUCTION

The Company is engaged in the business of manufacture of power driven pumps and industrial valves. Castings are mainly produced for captive consumption.

## INDUSTRY STRUCTURE AND DEVELOPMENT

#### General

Global growth is expected to decelerate markedly to 4.1% in 2022, after rebounding to an estimated 5.5% in 2021, reflecting continued COVID-19 flare-ups, diminished fiscal support, and lingering supply bottlenecks. The near-term outlook for global growth is somewhat weaker, and for global inflation notably higher, than previously envisioned, owing to pandemic resurgence, higher food and energy prices, and more pernicious supply disruptions. Global growth is projected to soften further to 3.2% in 2023, as pent-up demand wanes and supportive macroeconomic policies continue to be unwound.

In India, the economic damage caused by the second wave has already been unwound with output effectively back to levels reached prior to the pandemic as COVID-19 cases and restrictions subsided. India's economy is expected to expand by 9.2% in fiscal year 2022, unchanged from last June's forecast as the recovery is yet to become broad-based. The economy should benefit from the resumption of contact-intensive services, and ongoing but narrowing monetary and fiscal policy support. In FY2022 and FY2023 growth has been upgraded, to 8.7% and 6.8% respectively, to reflect an improving investment outlook with private investment, particularly manufacturing, benefiting from the Production-Linked incentive (PLI) Scheme, and increases in infrastructure investment.

#### Pumps and valves industries

With an annual turnover of ₹ 200 billion and annual production of 4.5 million pumps, India's pumps and valves industry is the fastest growing in the Asia Pacific region. The growing demand for pumps and valves by industries in almost all major sectors, especially industry, oil and gas and water and wastewater, is a major inducement for further growth in India's pumps and valves sector.

Investment in infrastructure, sanitation, energy, manufacturing, and real estate is expected to sustain in the medium to long term. Government support to boost economic development is also expected to provide an attractive avenue for the pumps and valves industry.

## **OPPORTUNITIES AND THREATS**

The broad uptick in private capex and the general momentum of government investment presents opportunities for growth of the industry. The Company continues to focus on augmenting the product offerings, identify emerging opportunities and deploy necessary resources to capitalize on them.

Necessary mitigation actions for threats from supply chain disruptions, commodity costs, competition are actively implemented with continued focus on evolving our existing competence.

## SEGMENTWISE PERFORMANCE (Consolidated)

During the year under review, pumps and related spares worth ₹ 12,474 Million (Previous year ₹ 9,570 Million) and valves and related spares worth ₹ 2,336 Million (Previous year ₹ 1,991 Million) were sold. Out of the above, export of pumps, valves and their spares in terms of value were ₹ 3,025 Million (Previous year ₹ 2,339 Million)

## OUTLOOK

In line with the general economic outlook and the pickup in industrial capex, the Company expects the market for pumps, valves and services to grow reasonably well. The export sector is

## **MANAGEMENT DISCUSSION AND ANALYSIS REPORT (Contd.)**

also expected to grow moderately; provided the pandemic effect and the commodity price pressures subside gradually.

## RISKS AND CONCERNS THE MANAGEMENT PERCEIVE

Risks to the outlook are primarily to the downside. All regions are vulnerable to continued outbreaks of COVID-19 and the spread of new variants of the virus. Risks related to financial stress due to rising inflation, hawkish monetary policies, geopolitical tensions, increasing energy prices can adversely affect economic activity. With entry of more players in the domestic market, competition is expected to be more aggressive leading to price pressures. Uncertainty in global economic growth is expected to impact the growth rate in India and consequently the Company's operations.

## INTERNAL CONTROL SYSTEM AND THEIR ADEQUACY

Internal Control Systems are implemented:

- To safeguard the Company's assets from loss or damage.
- To keep constant check on cost structure.
- To provide adequate financial and accounting controls and implement accounting standards.

The system is improved and modified continuously to meet with changes in business condition, statutory and accounting requirements.

Internal controls are adequately supported by Internal Audit and periodic review by the management.

The Audit Committee meets periodically to review -

- Financial statement, with the management and statutory auditors.
- Adequacy/scope of internal audit function, significant findings and followup thereon of any abnormal nature, with the internal auditors.

## DISCUSSION ON FINANCIAL PERFORMANCE WITH RESPECT TO OPERATIONAL EFFICIENCY

Cost reduction have been achieved in certain areas by implementing efficiency improvement programme within the company.

The following statements cover financial performance review, which are attached to this report.

- a) Distribution of income
- b) Financial position at a glance
- c) Financial summary

## MATERIAL DEVELOPMENTS IN HUMAN RESOURCES, INDUSTRIAL RELATIONS

The spread of COVID-19 has disrupted businesses worldwide which has led to dramatic changes in how businesses act and the way stakeholders behave. In just a few months' time, the COVID-19 crisis has brought about years of change in the way Companies do business and work environment. Despite the havoc wreaked by COVID-19 pandemic in last two years, with our collective efforts and steadily improving confidence, we have attained good progress in business. To stay competitive in the business and economic environment, we focused on our strategy and continued bringing new practices by keeping the business & our employees at the core. Three ways the Company has mitigated uncertainty is by adopting Digitalization & Innovation, by redesigning work processes & by enhancing our employee experience. With this backdrop, we have implemented various measures like restructuring the organization of various departments to meet the business expectations, introduction of new business segments and Innovation Cell, Diversity & Inclusion, Employee Engagement activities, Open Communication Platforms, focus



## MANAGEMENT DISCUSSION AND ANALYSIS REPORT (Contd.)

on Health and Safety to embrace the culture of strong Values. The Company has been attentive towards health of our employees and workmen through vaccination camps and support to family of the deceased employees and workmen due to COVID-19. To deliver sustainable organizational performance, we focused upon skill and knowledge enhancement, retention of employees, leadership development, performance management and employee engagement mixing it with the comparable amount of process reformation. The process advancement affected the way employees are hired, developed and managed to the way they communicate, interact and contribute to the business requirement. Our constant efforts on the Reward and Recognition, Competence and Career Development, Development of Infrastructure, Communication Mechanisms, Succession Planning and Compensation restructuring and revision helped us to mark our attrition rate much below than the industry standard. Healthy employee relations at all plants ensured balanced and responsible operations having a great impact on the quality of products and services and in establishing us as a strong brand in the market. For 60+ years, KSB India has been committed to sustainable and responsible business practices. Under this initiative we are focusing and building on our sustainability principles like Environmental protection, Social commitments and Governance Culture. We believe this will continue to make a big difference to trust, confidence, inclusion and effective stakeholder engagement. We continue with our virtuous employee experience and will strive for better employee engagement score in the upcoming time.

## CAUTION

This report is based on the experience and information available to the Company in the pumps and valves business and assumption in regard to domestic and global economic conditions, government and regulation policies etc. The performance of the Company is dependent on these factors. It may be materially influenced by the changes therein beyond the Company's control, affecting the views expressed in or perceived from this report.

## **KEY FINANCIAL RATIOS**

Key financial ratios of the Company showing financial performance are as under:

Ratios (Standalone)		Year Ended	Year Ended
		31st December, 2021	31st December, 2020
1.	Debtors Turnover (days)	71	86
2.	Inventory Turnover	104	110
3.	Operating Profit Margin (%)	12.16	11.33
4.	Net Profit Margin (%)	9.90	8.12
5.	Return on Net Worth (%)*	16.19	11.96
6.	Interest Coverage Ratio (%)	40.46	46.56

\* Refer to Note 13(b)(i) of Notes to the standalone Financial Statements for details of increase in Return on Net Worth.

On behalf of the Board of Directors, GAURAV SWARUP Chairman

## MANAGEMENT DISCUSSION AND ANALYSIS REPORT (Contd.)

## DISTRIBUTION OF INCOME (STANDALONE)

	DISTRIBUTION OF INCOM		UNL)		
					₹ Million
		Yea	ar ended		Year ended
		31st Decemb	ber, 2021	31st Decer	nber, 2020
		₹	%	₹	%
1.	Raw Materials/Bought-out Components Consumed	7,924	51.66	6,205	50.03
2.	Excise Duty (till 30th June, 2017)	-	-	-	-
3.	Employee benefits expense	2,154	14.04	1,862	15.01
4.	Other Expenses	2,800	18.26	2,336	18.83
5.	Finance cost	50	0.33	34	0.27
6.	Depreciation	436	2.84	418	3.37
7.	Taxation				
	Current	561	3.66	422	3.40
	Tax settlement relating to previous years	-	-	190	1.53
	Deferred	(54)	(0.35)	(36)	(0.29)
8.	Other Comprehensive (Income)/Expense	(6)	(0.04)	38	0.31
9.	Dividend (including tax thereon)	296	1.93	278	2.24
10.	Retained Earnings	1,176	7.67	657	5.30
	TOTAL	15,337	100.00	12,404	100.00

## FINANCIAL POSITION AT A GLANCE (STANDALONE)

#### ₹ Million

CAPITAL				
of the		Year ended	Year ended	
		31st December, 2021	31st December, 2020	
ASSETS OWNED		,	,	
Non-Current Assets				
1. Property, Plant and Equipment (inclu	ding Capital			
Work in Progress and RoU assets)		3,485	3,421	
2. Intangible Assets		13	14	
3. Investments		63	63	
4. Other Non-Current Assets (net)		106	(81)	
5. Deferred Tax Assets (net)		220	168	
Current Assets (Net) excluding borrowings-		5,754	5,479	
	TOTAL	9,641	9,064	
FINANCED BY				
1. Borrowings		-	600	
2. Net Worth*		9,641	8,464	
	TOTAL	9,641	9,064	
*Represented by Equity Share		2.40	2.10	
Equity Share Capital		348	348	
Other equity	TOTAL	9,293	8,116	
	TOTAL	9,641	8,464	
INCOME EARNED		14.072	12 001	
1. Revenue from operations		14,973	12,081	
2. Other Income	TOTAL	364	323	
INCOME DISTRIBUTED	TOTAL	15,337	12,404	
1. Materials consumed		7 924	6 205	
		7,924	6,205	
<ol> <li>Excise Duty (till 30th June, 2017)</li> <li>Employee benefits expense</li> </ol>		2,154	1,862	
5. Employee benefits expense		2,134	1,002	



# MANAGEMENT DISCUSSION AND ANALYSIS REPORT (Contd.)

			₹ Million
		Year ended	Year ended
		31st December, 2021	31st December, 2020
4.	Other expenses	2,800	2,336
5.	Finance cost	50	34
6.	Depreciation	436	418
7.	Taxation		
	Current	561	422
	Tax settlement relating to previous years	-	190
	Deferred	(54)	(36)
8.	Other Comprehensive (Income)/Expense (net)	(6)	38
7.	Dividend (including tax thereon)	296	278
8.	Retained Income	1,176	657
	TOTAL	15,337	12,404

FINANCIAL SUMMARY (STANDALONE)					
	2021	2020	2019	2018	2017
CAPITAL ACCOUNTS (₹ Million)					
Liabilites					
EEquity Share Capital	348	348	348	348	348
Other Equity	9,293	8,116	7,459	6,784	6,277
Non-Current Liabilities	537	462	424	366	373
Assets					
Non-Current Assets					
Gross Block	7,805	7,482	7,184	6,615	6,152
Net Block	3,498	3,435	3,418	3,252	3,123
Investments	63	63	63	63	63
Other Non-Current Assets	643	381	408	520	629
Deferred Tax Assets (net)	220	168	119	161	176
Current Assets (Net)	5,754	4,879	4,223	3,502	3,007
REVENUE ACCOUNTS (₹ Million)					
Revenue from operations and Other Income	15,337	12,404	13,308	11,198	10,008
Gross Profit before					
finance cost and depreciation	2,459	2,001	1,886	1,550	1,391
Finance cost	50	34	53	37	35
Depreciation	436	418	457	397	309
Profit before tax	1,973	1,549	1,376	1,116	1,047
Profit after tax	1,466	973	978	740	677
Dividend amount (including tax thereon)	296	278	251	243	230
Retained earnings	1,176	657	675	507	470
SELECTED INDICATORS					
Return on Capital Employed %	20.98	17.46	17.00	15.24	16.03
Current Ratio	2.06	2.01	1.96	1.96	1.99
Earnings per share	42.12	27.96	28.10	21.27	19.45
Debt equity ratio	0.00	0.07	0.08	0.06	0.02
Book value per share	276.99	243.18	224.30	204.91	190.34
Dividend %	85	80	60	60	55
Fixed Assets Turnover	4.38	3.61	3.89	3.44	3.20

### NIANCIAL CUNANA DV (CTANDAL

## **REPORT ON CORPORATE GOVERNANCE**

#### ANNEXURE III TO BOARD'S REPORT

### 1. COMPANY'S PHILOSOPHY OF CORPORATE GOVERNANCE

The Company aims at conducting its business efficiently, by following professionally acknowledged good governance policies, thus meeting its obligations to all stakeholders in a balanced and accountable manner.

### 2. BOARD OF DIRECTORS

(a) Composition

The Board of Directors comprises of eight Directors as on signing of this report, of whom one is Managing Director. The office of Managing Director is held by a nominee of Canadian Kay Pump Ltd., the Company's main shareholder.

(b) Attendance of each Director at the Board Meetings and the last Annual General Meeting ("AGM")

Name of the Director	DIN	Category of Directorship	No. of Board Meetings attended	Attendance at the last AGM
Mr. Gaurav Swarup	00374298	Chairman - NED	4	Yes
Mr. D. N. Damania	00403834	NED - I	4	Yes
Mr. Pradip Shah	00066242	NED - I	4	Yes
Mr. V. K. Viswanathan	01782934	NED - I	4	Yes
Ms. Sharmila Barua Roychowdhury	08242998	NED - I	4	Yes
Dr. Stephan Bross	00423114	NED	4	Yes
Dr. Matthias Schmitz	07884418	NED	4	Yes
Mr. Rajeev Jain*	07475640	Managing Director - ED	4	Yes

ED : Executive Director

NED : Non-Executive Director

NED – I : Non-Executive Director – Independent

\* Mr. Rajeev Jain is re-appointed as the Managing Director of the Company for the second term effective from 1st July, 2021.



(c) Number of other Companies or Committees the Director of the Company is a Director/Member/Chairman

Name of Director	No. of Directorships in other Boards @	No. of Memberships in other Board Committees #	No. of Chairmanships in other Board Committees #
Mr. Gaurav Swarup	6	1	2
Mr. D. N. Damania	3	4	Nil
Mr. Pradip Shah	7	3	3
Mr. V. K. Viswanathan	7	2	5
Ms. Sharmila Barua Roychowdhury	Nil	Nil	Nil
Dr. Stephan Bross	1	Nil	Nil
Dr. Matthias Schmitz	Nil	Nil	Nil
Mr. Rajeev Jain	2	0	1

@ Directorships of other Indian Public Limited Companies are included.

# Memberships / Chairmanships in Audit Committee and Stakeholders' Relationship Committee of Indian Public Limited Companies are included in above table.

Name of Director	Name of other Listed Company	Category
Mr. Gaurav Swarup	Swadeshi Polytex Limited	Chairman & NED
	Industrial And Prudential Investment Company Limited	Chairman & MD
	Avadh Sugar & Energy Limited	NED-I
	TIL Limited	NED-I
	Graphite Limited	NED-I
Mr. D. N. Damania	Sanghvi Movers Limited	NED-I
	Sudarshan Chemical Industries Limited	NED-I
Mr. Pradip Shah	BASF India Limited	Chairman & NED-I
	Kansai Nerolac Paints Limited	Chairman & NED-I
	Sonata Software Limited	Chairman & NED-I
	Pfizer Limited	NED-I
	Bajaj Auto Limited	NED-I
	Bajaj Holding and Investment Limited	NED-I

(d) Membership on the Boards of other listed Companies

Mr. V. K. Viswanathan	Bharti Airtel Limited	NED-I
	HDFC Life Insurance Company Limited	NED-I
	United Spirits Limited	NED-I
	ABB India Limited	NED-I
Ms. Sharmila Barua Roychowdhury	Nil	Nil
Dr. Stephan Bross	Nil	Nil
Dr. Matthias Schmitz	Nil	Nil
Mr. Rajeev Jain	Nil	Nil

MD : Managing Director, NED : Non-Executive Director NED – I : Non-Executive Director – Independent

(e) Details of Board Meetings held during the year under review

Meetings were held on 25th February, 2021, 28th April, 2021, 29th July, 2021 and 10th November, 2021.

- (f) There are no inter-se relationships between the Board members.
- (g) Number of shares held by Non-Executive Directors

Name of Non-Executive Director	No. of shares held
Mr. Gaurav Swarup	34,000
Mr. D. N. Damania	4,200

No other Non-Executive Directors hold shares in the Company.

- (h) Web-link of familiarisation programme for Independent Directors : https://www.ksbindia.co.in
- (i) The Board evaluates its composition to ensure that the Board has the appropriate mix of skills, experience, independence and knowledge to ensure their continued effectiveness. In the table below, the specific areas of focus or expertise of individual Board members have been highlighted.



No.	Essential Core skills/expertise/ competencies required for the Company	Core skills/expertise/competencies of all the Directors on the Board of the Company
1	Strategic and Business Leadership	The Directors and especially the Managing Director have many years of experience.
2	Financial expertise	The Board has eminent business leaders with deep knowledge of finance and business.
3	Governance, Compliance and Regulatory	The presence of Directors with qualifications and expertise in Law and Regulatory affairs lends strength to the Board.
4	Knowledge and expertise of Trade and Technology	The Directors have profound knowledge of economic Affairs, trade and technology related matters.

(j) The Board has noted the declaration received from the Independent Directors pursuant to Listing Regulations, 2015 with regard to their Independence and is of the opinion that the Independent Directors fulfil the conditions of independence and are independent of the management of the Company.

### 3. COMMITTEES OF THE BOARD

- A. Audit Committee
  - i. Terms of Reference

The terms of reference of this Committee are wide enough covering the matters specified under the Listing Regulations, 2015 and the Act.

ii. Composition, Name of Members and Chairperson

No. of Meetings held	No. of Meetings attended
4	4
4	4
4	4
4	4
4	4
4	3
4	1
	0

\*Effective from 26th February, 2021

\*\* Upto 25th February, 2021

iii. Details of Audit Committee Meetings held during the year under review

Meetings were held on 25th February, 2021, 28th April, 2021, 29th July, 2021 and 10th November, 2021.

Managing Director, Chief Financial Officer, Internal Auditors and Statutory Auditors are invitees to the meeting. The Company Secretary of the Company acts as the Secretary to the Committee.

- B. Nomination and Remuneration Committee
  - i. Terms of Reference

The terms of reference of this Committee are wide enough covering the matters specified under the Listing Regulations, 2015 and the Act.

ii. Composition, Name of Members and Chairperson

Name of Member	No. of Meetings held	No. of Meetings attended
Mr. D. N. Damania (Chairman)	4	4
Mr. Pradip Shah	4	4
Mr. Gaurav Swarup	4	4

iii. Details of Nomination and Remuneration Committee Meetings held during the year under review

Meetings were held on 25th February, 2021, 28th April, 2021, 29th July, 2021 and 10th November, 2021.

iv. Remuneration Policy

Remuneration Policy of the Company aims at recommending and reviewing the remuneration to Managing Director, Non-Executive Directors and Key Managerial Personnel of the Company and is based on evaluation criteria such as industry benchmarks, Company's annual performance and its strategy, expertise, talent and meritocracy including criteria for determining qualification, positive attributes, independence of a Director etc.

v. Annual evaluation of Board, Committees and individual Directors

Pursuant to the provisions of the Act, Listing Regulations, 2015 and the Remuneration Policy of the Company, the Board of Directors/ Independent Directors/ Nomination and Remuneration Committee (as applicable) has undertaken an evaluation of its own performance, the performance of its Committees and of all the individual Directors including the Chairman of the Board of Directors based on various parameters relating to roles, responsibilities and obligations of the Board, effectiveness of its functioning, contribution of Directors at meetings and the functioning of its Committees. Summary of evaluation is presented to the Nomination and Remuneration Committee and the Board of Directors (as applicable).

Directors express their satisfaction with the evaluation process.



- C. Corporate Social Responsibility Committee
  - i. Terms of Reference

The terms of reference of this Committee are wide enough covering the matters specified under Companies Act, 2013 and the Rules made thereunder.

ii. Composition, Name of Members and Chairperson

Name of Member	No. of Meetings held	No. of Meetings attended
Mr. D. N. Damania (Chairman)	3	3
Mr. Gaurav Swarup	3	3
Mr. Rajeev Jain	3	3

iii. Details of Corporate Social Responsibility Committee meetings held during the year under review

Meetings were held on 25th February, 2021, 29th July, 2021 and 10th November, 2021.

- D. Stakeholders' Relationship Committee
  - i. Terms of Reference:

The terms of reference of this Committee are wide enough covering the matters specified under the Listing Regulations, 2015 and the Act.

ii. Composition, Name of Members and Chairperson

Name of Member	No. of Meetings held	No. of Meetings attended
Mr. D. N. Damania (Chairman)	1	1
Mr. Gaurav Swarup	1	1
Mr. Rajeev Jain	1	1

iii. Details of Stakeholders' Relationship Committee Meetings held during the year under review:

Meeting was held on 10th November, 2021.

iv. Compliance Officer is Mr. Mahesh Bhave, Company Secretary.

During the year under review 4 grievances were received based on the reports from Link in time India Private Limited.

The grievances have been resolved to the satisfaction of the shareholder. There are no pending Complaints as at the year end.

- E. Risk Management Committee
  - i. Terms of Reference

The terms of reference of this Committee are wide enough covering the matters specified under the Listing Regulations, 2015 and the Act.

ii.	Composition, Name of Members and O	Chairperson

Name of Member	No. of Meetings held	No. of Meetings attended
Mr. Pradip Shah (Chairman)	3	3
Dr. Matthias Schmitz	3	3
Mr. Rajeev Jain	3	3

Details of Risk Management Committee meetings held during the year under iii. review

Meetings were held on 25th February, 2021, 29th July, 2021 and 10th November, 2021.

#### 4. **REMUNERATION OF DIRECTORS**

The remuneration payable to the Executive Director is approved by the members at the general meeting of the Company. Remuneration of Executive Director consists of a fixed salary, perquisites, performance linked bonus, based on the individual and the Company's performance and commission based on net profits of the Company subject to a ceiling of 50% of the annual salary. The Board of Directors on the recommendation of Nomination and Remuneration Committee determine the performance linked bonus from year to year.

Details of remuneration paid/payable to the Executive Director for the year under review (a)

₹	'0	0	0s
---	----	---	----

Name of the	Salary	Commission	Performance linked bonus	Perquisites Contribution to	Total	Terms of appointment
Director				Provident Fund		
Mr. Rajeev Jain	11,956	5,978	9,910	13,708	41,552	First term ended on 30th June, 2021. Fresh term of 5 years is effective from 1st July, 2021 to 30th June, 2026

Notes:

- i. The above remuneration to Mr. Rajeev Jain excludes contribution for gratuity, superannuation and personal accident insurance premium and the liability for encashable leave as the figures for the Director are not separately available.
- The Company does not have a stock option scheme. ii.
- iii. The notice period for Mr. Rajeev Jain will be as per the service contract mutually agreed between him and the Board. No severance fees are payable to the Director.



**- ?**000.

## **REPORT ON CORPORATE GOVERNANCE (Contd.)**

(b) The Board of Directors decide the remuneration of Non-Executive Directors which consists of a sitting fee as well as commission based on the net profits of the Company. As approved by the members commission amount is limited to 1% of the net profits of the Company.

Details of remuneration to Non-Executive Directors for the period 1st January, 2021 to 31st December, 2021 are as under:

		₹ 1000s
Name of the Directors	Directors' Fees	Commission (to be proposed)
Mr. Gaurav Swarup	360	2,904
Mr. D. N. Damania	360	1,452
Mr. Pradip Shah	350	1,452
Mr. V. K. Viswanathan	255	1,452
Ms. Sharmila Barua Roychowdhury	255	1,452
Dr. Stephan Bross	165	1,452
Dr. Matthias Schmitz	275	1,452
Total	2,020	11,616

### 5. GENERAL BODY MEETINGS

### (i) Location and time where last three Annual General Meetings were held

Financial Year	Date	Time	Venue
2018	2018 8th May, 2019		Bajaj Bhavan, Mumbai
2019	28th September, 2020	3.00 p.m.	Video Conferencing ("VC")/ Other Audio Visual Means ("OAVM")
2020	29th April, 2021	3.00 pm	Video Conferencing ("VC")/ Other Audio Visual Means ("OAVM")

(ii) Special Resolution passed in the previous three Annual General Meetings

Financial Year	Special Resolution Passed
2018	Yes
2019	No
2020	Yes

(iii) Postal Ballot

No resolution was required to be passed by means of a postal ballot during the last year. Resolution, if required, shall be passed by Postal Ballot during the Financial Year 2022, as per the prescribed procedure.

### 6. MEANS OF COMMUNICATION

i.	Quarterly Results	Published in the newspaper every quarter
ii.	Newspapers wherein results are normally published	Business Standard, Navshakti, Free Press Journal
iii.	Any website, where results are displayed	On the website of the Company at www. ksbindia.co.in and on websites of BSE Limited and National Stock Exchange of India Ltd.
iv.	Whether it also displays official news releases	Yes
v.	The presentations made to institutional investors or to the analysts	Yes and the same is available on the website of the Company at www.ksbindia.co.in

### 7. GENERAL SHAREHOLDER INFORMATION

GENERAL SI IAREI IOLDEK INFORM			
AGM: Date, Time and Venue	11th May, 2022 at 12.00 P.M. through Video Conferencing ("VC")/Other Audio Visual Means ("OAVM").		
Financial Year	The financial year under review covers the period 1st January, 2021 to 31st December, 2021.		
Date of Book Closure	30th April, 2022 to 11th May, 2022 (both days inclusive).		
Dividend Payment date	25th May, 2022 onwards		
Listing on Stock Exchanges	<ol> <li>BSE Limited, Mumbai</li> <li>National Stock Exchange of India Limited (NSE), Mumbai</li> <li>The Company has paid the listing fees for the period 1st April, 2021 to 31st March, 2022.</li> </ol>		
Stock Code	<ol> <li>BSE: 500249</li> <li>NSE: KSB</li> <li>ISIN: INE999A01015</li> </ol>		
Market Price Data: High, Low during each month in last Financial year	Please see Annexure 'A'.		
Performance in comparison to broad- based indices such as BSE Sensex, CRISIL index etc.	The performance of the Company's share relative to the BSE sensitive index is given in Annexure 'B'.		
Registrar and Transfer Agent	Link Intime India Pvt. Ltd.		
Share Transfer System	Transfer of shares held in physical form is not permitted after 31st March, 2019 as per the SEBI notifications.		



Updation of KYC details	Members are requested to update their KYC details with Company's RTA viz. Link in time India Pvt. Ltd. at the earliest.
Distribution of Shareholding and Shareholding pattern as on 31st December, 2021	Please see Annexure 'C'.
Dematerialisation of shares and liquidity	99.27% of the Paid-up Capital has been dematerialised as on 31st December, 2021.
Outstanding GDRs/ADRs/Warrants or any Convertible instruments conversion date and likely impact on equity	Not issued.
Plant Locations	The Company's plants are located at <b>Maharashtra</b> - Pimpri, Pune Chinchwad, Pune Vambori, Ahmednagar Sinnar, Nashik Kesurdi, Shirwal / Khandala <b>Tamil Nadu</b> - NSN Palayam, Coimbatore
Address for correspondence	Shareholders should address correspondence to Link Intime India Pvt. Ltd., C 101, 247 Park, L B S Marg, Vikhroli West, Mumbai 400 083 Tel No.: 022 49186270 E-mail: rnt.helpdesk@linkintime.co.in
Credit Rating	The Company does not have any debt instruments, fixed deposit program or any scheme for mobilization of funds and accordingly it has not obtained any credit ratings during the financial year for these purposes. The details of Credit Rating obtained for borrowings are covered in the Board's Report annexed herewith.

### 8. DISCLOSURES

- A. Pursuant to requirements of Listing Regulations, 2015 the Company has adopted the policy determining material subsidiaries and the policy on related party transactions and the said policies are available on the Company's website at: www.ksbindia.co.in
- B. Disclosure on Material Related Party Transactions

The Company has not entered into any transactions of a material nature with the promoters, Directors or management their subsidiaries or relatives etc. that may have a potential conflict with the interests of the Company at large.

Normal trade transactions, sales commission agreement for exports and license and technical collaboration agreements are being entered into with KSB SE (Previously KSB AG), Germany and other group Companies from time to time. Further,

remuneration is paid to Directors, dividend is paid on shares held by Directors, etc. Full disclosures on related party transactions, as per the Ind AS 24 are given under Notes to the financial statements. The link of the Related Party Transction Policy of the Company has been included in the annexure to the Board's Report.

Name of the Directors	No. of shares held	Dividend paid (₹)
Mr. Gaurav Swarup	34,000	2,89,000
Mr. D. N. Damania	4,200	35,700

Details of shareholdings of Non-Executive Directors and dividend paid thereon:

C. Details of non-compliance, penalties and strictures imposed on the Company by the Stock Exchanges/ SEBI/ Statutory Authorities on matters relating to capital markets during the last three years.

The Company has complied with the requirements of regulatory authorities on capital markets and no penalties / strictures have been imposed against it in the last three years.

D. Board Disclosures - Risk Management

The Company has laid down procedures and informed the Board members about the risk assessment and minimization procedures. These procedures are periodically reviewed to ensure that executive management controls risk through means of a properly defined framework.

E. Whistle Blower Policy

The Whistle Blower Policy has been adopted to provide appropriate avenues to the stakeholders to bring to the attention of the management, the concerns about any unethical behaviour, by using the mechanism provided in the Policy. We affirm that no personnel has been denied access to the Chairman of the Audit Committee.

- F. Details required under Sexual Harassment of Women at Workplace (Prevention, Prohibition and Redressal) Act, 2013:
  - i. number of complaints filed during the financial year: Nil
  - ii. number of complaints disposed of during the financial year: The Company had received one complaint during the previous financial year 2020 which was dismissed during the current year due to no response received from complaint after sufficient follow up by the Company and the Committee established for this purpose.

c. number of complaints pending as on end of the financial year: Nil

- G. Certificate from practicing Company Secretary on eligibility of the Board of Directors to serve as Directors is annexed to this Report.
- H. The Board has accepted the recommendations of its Committees, as applicable.
- I. The total fees for all services paid by the Company to the statutory auditor are mentioned in financial statements.

### 9. NON-MANDATORY REQUIREMENTS

The Company has complied with all requirements of corporate governance specified in Listing Regulations, 2015.

The status with regard to compliance by the Company with discretionary requirements as listed out in Part E of Schedule II of the SEBI Listing Regulations is as under:



- a. The position and office of the Chairman of the Board of Directors and that of MD / CEO are separate.
- b. The audit report of the Company's Financial Statements for the year ended 31st December, 2021 is unmodified.
- c. The Internal Auditors engaged by the Company report directly to the Audit Committee.
- d. The Company follows a robust process of communicating with the shareholders which has been elaborated in the Report under the Heading 'Means of Communication'.

On behalf of the Board of Directors GAURAV SWARUP Chairman

#### Kolkata, 24th February, 2022

Declaration by the Managing Director under Schedule V to SEBI Listing Regulations, 2015 regarding compliance with Business conduct Guidelines (Code of Conduct)

All Board members and senior management personnel have affirmed compliance with the Code of Conduct for the year 2021.

Rajeev Jain Managing Director

Pune, 24th February, 2022

### CERTIFICATE ON CORPORATE GOVERNANCE

To the Members of

KSB Limited

We have examined the compliance with conditions of Corporate Governance by KSB Limited ('The Company') for the financial year ended on 31st December, 2021, as stipulated in Regulation 17 to 27 and clauses (b) to (i) of regulation 46(2) and para C and D of Schedule V of the Securities and Exchange Board of India (Listing Obligation and Disclosure Requirements) Regulations, 2015 to the extent applicable.

The compliance with conditions of Corporate Governance is the responsibility of the management. Our examination was limited to the procedures and implementation thereof adopted by the Company for ensuring the compliance of the conditions of the Corporate Governance. It is neither an audit nor an expression of opinion on the financial statements of the Company.

In our opinion and to the best of our information and according to the explanations given to us and the representations made by the management, we certify that the Company has substantially complied with the conditions of Corporate Governance as stipulated in the above mentioned SEBI Listing Regulations.

Based on the representation received from the Company and certified by the Registrars and Transfer Agent, no investor grievance is pending for a period exceeding one month as on 31st December, 2021 against the Company and the Registrars and Transfer Agents have reported to the Stakeholders Relationship Committee on the status of the grievances, if any.

We further state that such compliance is neither an assurance as to the future viability of the Company nor the efficiency or effectiveness with which the management has conducted the affairs of the Company.

For Nilesh Shah & Associates Company Secretaries Nilesh Shah (FCS:4554) C.P. No. : 2631 UDIN: F004554C002706759 Peer Review No.: 698/2020

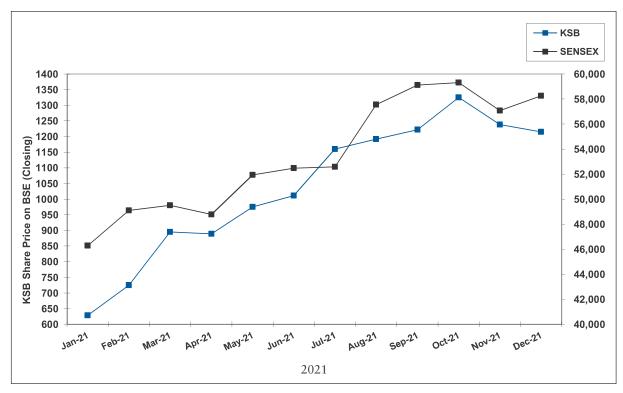
Mumbai, 24th February, 2022

#### ANNEXURE A

Month/Year		BSE Ltd.			National Stoc nange of India	
	High (₹)	Low (₹)	Volume traded	High (₹)	Low (₹)	Volume traded
January, 2021	707	623	53,112	708	625	623,931
February, 2021	787	627	82,095	787	625	1,310,470
March, 2021	909	724	70,479	908	722	1,374,504
April, 2021	953	816	83,713	954	821	1,249,833
May, 2021	1,050	863	118,305	1035	864	1,774,932
June, 2021	1,110	911	156,609	1105	913	2,264,643
July, 2021	1,265	1,003	132,962	1270	1001	2,004,886
August, 2021	1,250	1,111	87,152	1251	1107	1,086,219
September, 2021	1,375	1,151	93,495	1375	1150	1,298,930
October, 2021	1,348	1,204	67,315	1348	1204	578,271
November, 2021	1,409	1,192	52,066	1411	1190	633,045
December, 2021	1,341	1,180	23,490	1324	1176	601,281

#### Price and volume of shares traded

### ANNEXURE B





#### ANNEXURE C

Number of shares held	Members		Sha	res
	Number	%	Number	%
1-500	18,831	90.24	15,20,245	4.37
501-1,000	944	4.52	7,02,965	2.02
1,001-2,000	605	2.90	8,86,231	2.54
2,001-3,000	195	0.94	4,73,165	1.36
3,001-4,000	80	0.38	2,76,036	0.79
4,001-5,000	37	0.18	1,65,981	0.48
5,001-10,000	78	0.37	5,52,807	1.59
10,001 and above	97	0.47	3,02,30,414	86.85
Total	20,876	100.00	3,48,07,844	100.00

Distribution of shareholding as on 31st December, 2021

Shareholding pattern as on 31st December, 2021

Category	No. of Members	No. of Shares held	% to the Capital
Indian Promoters	8	91,03,458	26.15
Foreign Promoters	1	1,41,10,848	40.54
Mutual Funds and UTI	32	25,60,852	7.36
Banks, Financial Institutions and Insurance Companies	10	12,27,556	3.53
Foreign Institutional Investors	-	-	-
Private Corporate Bodies	280	14,51,515	4.17
Indian Public/Trust	19,538	50,15,368	14.41
Foreign Nationals/NRIs	998	13,38,247	3.84
Total	20,867	3,48,07,844	100.00

### CERTIFICATE OF NON-DISQUALIFICATION OF DIRECTORS

(Pursuant to Regulation 34(3) and Schedule V Para C clause (10) (i) of the SEBI (Listing Obligations and Disclosure Requirements) Regulations, 2015)

To, The Members, KSB LIMITED Office No. 601, Runwal R-Square, L.B.S. Marg, Mulund (West), Mumbai - 400080.

We have examined the relevant registers, records, forms, returns, declarations and other disclosures received from the Directors of KSB LIMITED, having CIN : L29120MH1960PLC011635 and having registered office situated at Office No. 601, Runwal R- Square, L.B.S. Marg, Mulund (West), Mumbai - 400080 (hereinafter referred to as 'the Company'), produced before us by the Company for the purpose of issuing this Certificate, in accordance with Regulation 34(3) read with Schedule V Para-C Sub clause 10(i) of the Securities Exchange Board of India (Listing Obligations and Disclosure Requirements) Regulations, 2015.

In our opinion and to the best of our information and according to the verifications (including Directors Identification Number (DIN) status at the portal www.mca.gov.in) as considered necessary and carried by us and explanations furnished to us by the Company & its officers, we hereby certify that none of the Directors on the Board of the Company as stated below for the Financial Year ending on December 31, 2021 have been debarred or disqualified from being appointed or continuing as Directors of Companies by the Securities and Exchange Board of India, Ministry of Corporate Affairs, or any such other Statutory Authorities:

Sr. No.	Name of Director	DIN	Date of Appointment in Company
1.	Gaurav Swarup	00374298	24/01/2000
2.	Pradip Panalal Shah	00066242	21/06/2008
3.	Dara Nadirshaw Damania	00403834	30/12/1981
4.	Stephan Bross	00423114	11/02/2014
5.	Vegulaparanan Kasi Viswanathan	01782934	16/01/2015
6.	Rajeev Jayantiprasad Jain	07475640	01/07/2016
7.	Matthias Gunter Schmitz	07884418	25/07/2017
8.	Sharmila Barua Roychowdhury	08242998	30/09/2018

Ensuring the eligibility for the appointment / continuity of every Director on the Board is the responsibility of the management of the Company. Our responsibility is to express an opinion on these based on our verification. This certificate is neither an assurance as to the future viability of the Company nor of the efficiency or effectiveness with which the management has conducted the affairs of the Company.

For Nilesh Shah & Associates Company Secretaries Nilesh Shah (FCS:4554) C.P. No. : 2631 UDIN: F004554C002706761 Peer Review No.: 698/2020

Mumbai, 24th February, 2022



## **BUSINESS RESPONSIBILITY REPORT**

### ANNEXURE IV TO BOARD'S REPORT

### SECTION A: GENERAL INFORMATION ABOUT THE COMPANY

- 1. Corporate Identity Number (CIN) : L29120MH1960PLC011635
- 2. Name of the Company : KSB LIMITED
- 3. Registered Address : Office No. 601, Runwal R-Square, L.B.S. Marg, Mulund (West), Mumbai-400 080, Tel. : +91 (022) 2168 1300
- 4. Website : www.ksbindia.co.in
- 5. E-mail id : compsec.india@ksb.com
- 6. Financial Year Reported : 1st January, 2021 to 31st December, 2021
- 7. Sector(s) the Company is engaged in (industrial activity code-wise):

Industrial Group	Description
281	Manufacture of general purpose machinery

- 8. List three key products/services that the Company manufactures/provides (as in balance sheet):
  - i) Manufacture of power driven pumps and spares thereof
  - ii) Manufacture of industrial valves and spares thereof
  - iii) Production of castings for captive consumption
- 9. Total number of locations where business activity is undertaken by the Company:
  - i. Number of international locations (provide details of major 5): Nil
  - ii. Number of national locations: 6 manufacturing units, 4 zonal offices, 5 service stations, 22 warehouses and 14 branch offices at different locations across India.
- 10. Markets served by the Company: Local, state, national, international

### SECTION B: FINANCIAL DETAILS OF THE COMPANY

- 1. Paid up Capital (₹ Million): 348.08
- 2. Total turnover (₹ Million): 14,972.91 (Standalone)
- 3. Total profit after taxes (₹ Million): 1,466.02 (Standalone)
- 4. Total spending on Corporate Social Responsibility (CSR) as percentage of profit after tax (%): 1.80% (Profit after tax pertains to FY 2021. CSR spending is based on the average profit of previous three years viz., 2020, 2019, 2018 which is spent in FY 2021).
- 5. List of activities in which expenditure in 4 above has been incurred:

Details are in the Annual Report on CSR Activities annexed to Board's Report.

### SECTION C: OTHER DETAILS

1. Does the Company have any Subsidiary Company / Companies?

Yes, the Company has 1 subsidiary viz. Pofran Sales and Agency Limited.

2. Does the Subsidiary Company/ Companies participate in the Business Responsibility ("BR") Initiatives of the parent company? If yes, then indicate the number of such subsidiary company(s):

There is no participation by the subsidiary Company in business responsibility initiatives.

3. Do any other entity/entities (e.g. suppliers, distributors etc.) that the Company does business with participate in the BR Initiatives of the Company? If yes, then indicate the percentage of such entity/entities? [Less than 30%, 30-60%, More than 60]

The Company encourages its suppliers, dealers and other stakeholders to support various initiatives taken by the Company towards its business responsibility.

#### SECTION D: BR INFORMATION

- 1. Details of Director/Directors responsible for BR
  - (a) Details of the Director / Directors responsible for implementation of the BR policy/policies:
     DIN: 07475640
     Name: Mr. Rajeev Jain
     Designation: Managing Director
  - (b) Details of the BR head

No.	Particulars	Details
1.	DIN (if applicable)	07475640
2.	Name	Rajeev Jain
3.	Designation	Managing Director
4.	Telephone number	020 2710 1000
5.	e-mail id	rajeev.jain@ksb.com

#### 2. Principle-wise (as per NVGs) BR Policy/policies (Reply in Y/N):

The National Voluntary Guidelines on Social, Environmental and Economic Responsibilities of Business (NVGs) released by the Ministry of Corporate Affairs has adopted nine areas of Business Responsibility.

These are briefly as under:

- P1 Businesses should conduct and govern themselves with Ethics, Transparency and Accountability
- P2 Businesses should provide goods and services that are safe and contribute to sustainability throughout their life cycle
- P3 Businesses should promote the well being of all employees
- P4 Businesses should respect the interests of, and be responsive towards all stakeholders, especially those who are disadvantaged, vulnerable and marginalized
- P5 Businesses should respect and promote human rights
- P6 Businesses should respect, protect and make efforts to restore the environment
- P7 Businesses, when engaged in influencing public and regulatory policy, should do so in a responsible manner
- P8 Businesses should support inclusive growth and equitable development
- P9 Businesses should engage with and provide value to their customers and consumers in a responsible manner

S. No.	Questions	P1	P2	P3	P4	P5	P6	P7	P8	Р9
1	Do you have policy/policies for principle	Y	Y	Y	Y	Y*	Y	Ν	Y	Y
2	Has the policy being formulated in consultation with the relevant stakeholders?	Y	Y	Y	Y	Y	Y	-	Y	Y



S. No.	Questions	P1	P2	P3	P4	P5	P6	P7	P8	Р9
3	Does the policy confirm to any national / international standards? If yes, specify?	The policies are developed and aligned to applicable legal and regulatory requirements, guidelines, regulations and our internal mandates; and are in line with international standards and practices such as ISO 9001, ISO 45001, OHSAS 18001, PED 2014/68/EU etc.						e in s		
4	Has the policy being approved by the board? If yes, has it been signed by MD/ owner/ CEO/ appropriate Board Director?	syst	ems a	-	roved	and si		-	ons an evant s	
5	Does the company have a specified committee of the Board/ Director/ Official to oversee the implementation of the policy?	Boa	rd/Dir	-	/Offic	ials to	overs		tees of	the
6	Indicate the link for the policy to be viewed online?	KSB Code of Conduct is available at: https://www.ksbindia.co.in CSR Policy is available at: https://www.ksbindia.co.in Whistle Blower Policy is available at: https://www.ksbindia.co.in								
				policie etworl		availa	ble on	the C	ompar	ıy's
7	Has the policy been formally communicated to all relevant internal and external stakeholders?	stak Poli	cies co	ers are	e avail nicate	able o d to ex	n the	interna l stake	nternal al netv eholder y.	vork.
8	Does the company have in-house structure to implement the policy/ policies?			e is an respoi			ructur	e with	define	ed
9	Does the Company have a grievance redressal mechanism related to the policy/policies to address stakeholders' grievances related to the policy/policies?	Yes. The Company has a grievance redressal mechanism.								
10	Has the company carried out independent audit/evaluation of the working of this policy by an internal or external agency?	Yes. The Company's policies and procedures are supported by internal risk controls. These risk controls are continually evaluated for their efficacy through internal audit mechanism and are also subject to external audits.								

\*This Principle is encompassed in the KSB Code of Conduct.

S. No.	Questions	P1	P2	P3	P4	P5	P6	P7	P8	Р9
1	The company has not understood the Principle	_	_	_	_	_	_	_	_	-
2	The company is not at a stage where it finds itself in a position to formulate and implement the policies on specified principles	_	_		_	-	_	_	_	-
3	The company does not have financial or manpower resources available for the task	_	_	_	_	_	_	_	_	-
4	It is planned to be done within next 6 months	_	_	_	_	_	_	_	-	_
5	It is planned to be done within the next 1 year	_	_	_	_	_	_	_	_	_
6	Any other reason (please specify)	P7 The Company through the various industry forums endeavours to promote growth and technological progress, economic reforms, inclusive development policies and sustainable business principles. Therefore, need for a formal policy has not been felt.								

#### 2a. If answer to S. No. 1 against any principle, is 'No', please explain why: (Tick up to 2 options)

#### 3. Governance related to BR

(a) Indicate the frequency with which the Board of Directors, Committee of the Board or CEO assess the BR performance of the Company. Within 3 months, 3-6 months, Annually, More than 1 year.

Assessment is an ongoing exercise and is an inherent part of corporate functions.

(b) Does the Company publish a BR or a Sustainability Report? What is the hyperlink for viewing this report? How frequently it is published?

The BR is published annually as part of the annual report.

### SECTION E: PRINCIPLE-WISE PERFORMANCE

Principle 1: Businesses should conduct and govern themselves with Ethics, Transparency and Accountability

Does the policy relating to ethics, bribery and corruption cover only the company? Yes/No.

Does it extend to the Group/ Joint Ventures/ Suppliers/ Contractors/ NGOs/Others?

No. The Policy extends to the group, suppliers, dealers, service providers, contractors and all relevant stakeholders.

2. How many stakeholder complaints have been received in the past financial year and what percentage was satisfactorily resolved by the management? If so, provide details thereof, in about 50 words or so. Nil

1.



Principle 2: Businesses should provide goods and services that are safe and contribute to sustainability throughout their life cycle.

- 1. List up to 3 of your products or services whose design has incorporated social or environmental concerns, risks and/or opportunities.
  - i. Stainless steel Sheet metal pumps and DC motors (corrosion free Pump and high efficiency motors)
  - ii. Vertical can (barrel) inserted pump WKTR 200 (for API market)
  - iii. Gamma (Horizontal split case Water handling pumps)
- 2. For each such product, provide the following details in respect of resource use (energy, water, raw material etc.) per unit of product (optional):
  - (a) Reduction during sourcing/ production/ distribution achieved since the previous year throughout the value chain?
  - (b) Reduction during usage by consumers (energy, water) has been achieved since the previous year?

The above products are energy efficient designs and hence lead to conservation of drive power i.e. electricity as well as reducing environmental pollution.

- i. CORACHROM pumps and KSB SOL DC : To achieve better product quality and long service life, stainless steel sheet metal pumps are launched to cater solar as well as conventional business. Special DC motors developed for Solar application are highly efficient and can work on solar power. This helps to protect the environment.
- ii. WKTR 200 : The vertical cannister multistage pump series has been developed by optimizing weights and hydraulics for refinery and petrochemical market. Due to their maintenance friendly design and optimised hydraulics, lesser input power will be consumed there by reducing electricity requirement. With Mech seal emissions of petrochemical products to environment is also avoided
- iii. Gamma : This horizontal split case pump series is developed and launched by optimizing weights and hydraulics with intention of providing light weight efficient and maintenance friendly product. Weight reduction is to the tune of 15% which will save the material cost thus requiring lesser raw material and reduce the pollution to surroundings
- 3. Does the company have procedures in place for sustainable sourcing (including transportation)?

#### If yes, what percentage of your inputs was sourced sustainably?

The supplier selection, assessment and evaluation process includes elements of sustainability. This includes audits by internal Quality Management as well external audits like "Made by KSB" are carried out by the parent entity viz. KSB SE, Germany. KSB ensures contractual agreement with logistic providers for safe transportation of goods. More than 50% goods were sourced sustainably based on mentioned sourcing criteria.

Various aspects of sustainability are laid down in procurement activity e.g. legal compliance, health, safety and environmental protection. Bribery and corruption is addressed by a statement forming part of the purchase order documentation. The Company respects rules of free competition and has built strong partnerships with suppliers.

4. Has the company taken any steps to procure goods and services from local & small producers, including communities surrounding their place of work? If yes, what steps have been taken to improve their capacity and capability of local and small vendors?

Overall large portion of goods to the extent of 55 % is sourced from small and medium enterprises. The Company continuously looks for opportunities to source its material locally. Local suppliers are

generally preferred if they meet quality specifications and cost criteria as well Environment, Health and Safety ("EHS") compliance. Suppliers are audited and supported for the development. Outsourcing to local suppliers is ongoing activity. A structured development plan is in place for localization. Further, components and products have been identified which are currently imported. Support is provided to suppliers for local manufacturing.

5. Does the company have a mechanism to recycle products and waste? If yes what is the percentage of recycling of products and waste (separately as <5%, 5-10%, >10%). Also, provide details thereof, in about 50 words or so.

The Company is committed to increase waste management efficiency. The robust waste management system in the Company regulates the measures with regard to waste prevention, recycling and ecologically acceptable disposal of the waste, internal collection and treatment of waste for recycling and disposal. At all the locations of the Company, wastes are segregated based on their characteristics, collected and stored in an appropriate manner. The wastes collected are sent to the Company's plant at foundry for recycling or to the Central / state pollution board approved recyclers for suitable reuse/ recycle/ disposal.

Principle 3 : Businesses should promote the wellbeing of all employees

- 1. Please indicate the total number of employees: 1,839
- 2. Please indicate the total number of employees hired on temporary/ contractual/ casual basis: 1,197
- 3. Please indicate the number of permanent women employees: 69
- 4. Please indicate the number of permanent employees with disabilities: 0
- 5. Do you have an employee association that is recognized by management?: Yes
- 6. What percentage of your permanent employees are members of this recognized employee association? 59 %
- 7. Number of complaints relating to child labour, forced labour, involuntary labour, sexual harassment in the last financial year and pending, as on the end of the financial year: zero
- 8. What percentage of your under mentioned employees were given safety & skill up-gradation training in the last year?
  - (a) **Permanent Employees :** 100 %
  - (b) Permanent Women Employees: 100 %
  - (c) Casual/Temporary/Contract Employees: 100 %
  - (d) Employees with Disabilities: N.A.

Principle 4 : Businesses should respect the interests of, and be responsive towards all stakeholders, especially those who are disadvantaged, vulnerable and marginalized

1. Has the company mapped its internal and external stakeholders?

Yes. The company has mapped its internal and external stakeholders.

2. Out of the above, has the company identified the disadvantaged, vulnerable & marginalized stakeholders?

Yes. The company has identified the disadvantaged, vulnerable & marginalized stakeholders.

3. Are there any special initiatives taken by the company to engage with the disadvantaged, vulnerable and marginalized stakeholders. If so, provide details thereof, in about 50 words or so.

The details of initiatives undertaken for disadvantaged, vulnerable and marginalised stakeholders are in the Annual Report on CSR Activities annexed to Board's Report.



Principle 5: Businesses should respect and promote human rights

1. Does the policy of the company on human rights cover only the company or extend to the Group/ Joint Ventures/ Suppliers/ Contractors/NGOs/ Others?

The Company's policy on human rights extends to the group, suppliers, dealers, service providers, contractors and all relevant stakeholders.

2. How many stakeholder complaints have been received in the past financial year and what percent was satisfactorily resolved by the management? Nil

Principle 6: Businesses should respect, protect and make efforts to restore the environment

1. Does the policy related to Principle 6 cover only the company or extends to the Group/ Joint Ventures/Suppliers/Contractors/NGOs/ others.

The Company has well laid down policies, principles and standards that all its units in India must adhere to. Our Environment, Health and Safety Policy also specifies requirements to be extended to the contractors.

2. Does the company have strategies / initiatives to address global environmental issues such as climate change, global warming, etc.? Y/N. If yes, please give hyperlink for webpage etc.

Yes. The strategies / initiatives are covered in the action arising on implementation of the Policy.

3. Does the company identify and assess potential environmental risks? Y/N

Yes. The Company identifies and assesses potential environmental risks.

4. Does the company have any project related to Clean Development Mechanism? If so, provide details thereof, in about 50 words or so. Also, if yes, whether any environmental compliance report is filed?

The Company currently does not have any Clean Development Mechanism Project.

5. Has the company undertaken any other initiatives on – clean technology, energy efficiency, renewable energy, etc. Y/N. If yes, please give hyperlink for web page etc.

Innovative technologies are used to reduce the impact on the environment. In the entire chain of manufacturing, the emphasis is on preserving natural resources. Processes are designed to minimize use of raw materials and energy. Details of conservation of energy are in the annexure to the Board's Report.

6. Are the emissions/waste generated by the company within the permissible limits given by CPCB/ SPCB for the financial year being reported?

The Company is in compliance with the applicable environmental laws and regulations. The Company's emissions, effluents and waste are within Central and State Pollution Control Boards permission limits.

7. Number of show cause / legal notices received from CPCB/SPCB which are pending (i.e. not resolved to satisfaction) as on end of Financial Year: Nil

Principle 7: Businesses, when engaged in influencing public and regulatory policy, should do so in a responsible manner

1. Is your company a member of any trade and chamber or association? If Yes, name only those major ones that your business deals with:

The Company is a member of:

- i. Mahratta Chamber of Commerce Industries and Agriculture (MCCIA)
- ii. Indian Pumps Manufacturers' Association (IPMA)
- iii. Confederation of Indian Industry (CII)
- iv. Indo-German Chamber of Commerce (IGCC)
- v. Indian Plumbing Association
- vi. German Machinery and Plant Manufacturer's Association

2. Have you advocated/lobbied through above associations for the advancement or improvement of public good? Yes/No; if yes specify the broad areas (drop box: Governance and Administration, Economic Reforms, Inclusive Development Policies, Energy security, Water, Food Security, Sustainable Business Principles, Others)

Yes, following are the broad areas:

- i. Governance and Administration
- ii. Economic Reforms

Principle 8: Businesses should support inclusive growth and equitable development

1. Does the company have specified programmes/ initiatives/ projects in pursuit of the policy related to Principle 8? If yes details thereof.

The details of programmes/ initiatives/ projects are in the Annual Report on CSR Activities annexed to Board's Report.

2. Are the programmes/ projects undertaken through in-house team/ own foundation/ external NGO/ government structures/ any other organization?

The activities are undertaken through KSB Care Charitable Trust.

3. Have you done any impact assessment of your initiative?

The impact assessment of initiatives is an ongoing exercise as per the CSR activities.

4. What is your company's direct contribution to community development projects- Amount in ₹ and the details of the projects undertaken.

The details of contribution are in the Annual Report on CSR Activities annexed to Board's Report.

5. Have you taken steps to ensure that this community development initiative is successfully adopted by the community? Please explain in 50 words, or so.

The Company ensures its presence is established right from the commencement of the initiatives. It collaborates with the communities right from need identification to project implementation phase. The Company has extensive engagement with various stakeholders. The feedback from the stakeholders are analysed and various actions like improvement actions are prioritized.

Principle 9: Businesses should engage with and provide value to their customers and consumers in a responsible manner

- 1. What percentage of customer complaints/consumer cases are pending as on the end of financial year. There were no new/ pending consumer complaints/ cases filed against the Company during the year.
- 2. Does the company display product information on the product label, over and above what is mandated as per local laws? Yes/ No/ N.A./Remarks (additional information)

Yes, apart from the mandated declarations, additional declarations are furnished on the products / labels relating to the products and their usage.

- 3. Is there any case filed by any stakeholder against the company regarding unfair trade practices, irresponsible advertising and/or anti-competitive behaviour during the last five years and pending as on end of financial year. If so, provide details thereof, in about 50 words or so: NIL
- 4. Did your company carry out any consumer survey/consumer satisfaction trends?: No.

On behalf of the Board of Directors

GAURAV SWARUP Chairman

Kolkata, 24th February, 2022



### ANNEXURE V TO BOARD'S REPORT

### STATEMENT OF DISCLOSURE OF REMUNERATION

under Section 197(12) of the Companies Act, 2013 read with Rule 5(1) of the Companies (Appointment and Remuneration of Managerial Personnel) Rules, 2014

I. Ratio of the remuneration of each Director to the median remuneration of the employees of the Company for the Financial Year 2021, the percentage increase in remuneration of Chief Executive Officer, Chief Financial Officer and Company Secretary during the Financial year 2021.

	•			
No.	Name of the Director / KMP	Designation	Ratio of remuneration of each Director to the median remuneration of employees	% Increase in remuneration during FY 2021
1.	Mr. Rajeev Jain	Managing Director	49:1	Nil (% Reduction in FY 2021)
2.	Mr. Milind Khadilkar	Chief Financial Officer	Not Applicable	14.62%
3.	Mr. Mahesh Bhave	Company Secretary	Not Applicable	12.87%

- Note: The Independent Directors of the Company are entitled for sitting fees and commission as per the statutory provisions and within the limits approved by the shareholders. The details of remuneration of Non-executive Directors are provided in the Corporate Governance Report. The ratio of remuneration and percentage increase for Non-executive Directors' Remuneration is therefore not considered for the above purpose.
- ii. The percentage increase in the median remuneration of the employees in the financial year: There has been an increase of 18.95% in median remuneration of employees in Financial Year 2021 as compared to Financial Year 2020.
- iii. The number of permanent employees on the rolls of the Company: There were 1,839 employees on the rolls of the Company as on 31st December, 2021.
- iv. Average percentile increase already made in the salaries of employees other than the key managerial personnel in Financial Year 2021 and its comparison with the percentile increase in the managerial remuneration: The aggregate remuneration of employees other than managerial personnel has increased by 7% and that of managerial personnel has also increased by 10%
- v. Affirmation that the remuneration is as per the remuneration policy of the Company: The remuneration of Directors was as per the Remuneration Policy of the Company.

On behalf of the Board of Directors

Gaurav Swarup Chairman

Kolkata, 24th February, 2022

#### ANNEXURE VI TO BOARD'S REPORT

### FORM NO. MR-3 SECRETARIAL AUDIT REPORT

### FOR THE FINANCIAL YEAR ENDED 31ST DECEMBER, 2021

[Pursuant to section 204(1) of the Companies Act, 2013 and Rule No. 9 of the Companies (Appointment and Remuneration Personnel) Rules, 2014]

То

The Members, KSB LIMITED Office No. 601, Runwal R-Square, L.B.S. Marg, Mulund (West), Mumbai- 400080

### Dear Sir / Madam,

We have conducted the secretarial audit of the compliance of applicable statutory provisions and the adherence to good Corporate Governance practice by KSB Limited (hereinafter called "the Company"). The Secretarial Audit was conducted in a manner that provided us a reasonable basis for evaluating the corporate conducts / statutory compliances and expressing our opinion thereon.

Based on our verification of the Company's Books, Papers, Minutes Books, Forms and Returns filed with regulatory authorities and other records maintained by the Company and also the information provided by the Company, its officers, agents and authorized representatives during the conduct of secretarial audit, we hereby report that in our opinion, the Company has, during the financial year ended 31st December, 2021, substantially complied with the statutory provisions listed hereunder and also that the Company has proper Board processes and compliance mechanism in place to the extent, in the manner and subject to reporting made hereinafter:

We herewith report that maintenance of proper and updated Books, Papers, Minutes Books, filing of Forms and Returns with applicable regulatory authorities and maintaining other records is responsibility of management and of the Company. Our responsibility is to verify the content of the documents produced before us, make objective evaluation of the content in respect of compliance and report thereon. We have examined on test check basis, the books, papers, minute books, forms and returns filed and other records maintained by the Company and produced before us for the financial year ended 31st December, 2021, as per the provisions of:

- (i) The Companies Act, 2013 and the rules made there under;
- (ii) The Securities Contracts (Regulation) Act, 1956 ('SCRA') and the rules made there under;
- (iii) The Depositories Act, 1996 and the Regulations and Bye-laws framed thereunder as amended from time to time;
- (iv) Foreign Exchange Management Act, 1999 and the rules and regulations made there under, of Foreign Direct Investment (FDI), Overseas Direct Investment (ODI) and External Commercial Borrowings (ECB), to the extent to which the same was applicable to the Company;



- (v) The following Regulations and Guidelines prescribed under the Securities and Exchange Board of India Act, 1992 ('SEBI Act'):-
  - (a) The Securities and Exchange Board of India (Substantial Acquisition of Shares and Takeovers) Regulations, 2011;
  - (b) The Securities and Exchange Board of India (Prohibition of Insider Trading) Regulations, 2015;
  - (c) The Securities and Exchange Board of India (Registrars to an Issue and Share Transfer Agents) Regulations, 1993, regarding the Companies Act and dealing with client;
  - (d) The Securities and Exchange Board of India (Listing Obligations and Disclosure Requirement) Regulations, 2015.
  - (e) The Securities and Exchange Board of India Regulations, 2018.
- (vi) Considering activities of the Company, there is no specific regulator / law subject to whose approval the company can carry on / continue business operation and hence no comment is invited in respect of the same. We have also in-principally verified systems and mechanism which is in place and the system driven Legal Compliance System established in the Company and followed by the Company which tracks compliances and generates necessary certificates and ensures Compliance of other applicable Laws like Labour Laws, Environmental Law, Legal Metrology Act etc. (in addition to the above mentioned Laws (i to v) and applicable to the Company) and we have also relied on the representation made by the Company and its Officers in respect of systems and mechanism formed / followed by the Company for compliances of other applicable Acts, Laws and Regulations and found the satisfactory operation of the same.

We have also examined compliance with the applicable clauses of the following:

- (i) Secretarial Standard issued by the Institute of Company Secretaries of India;
- (ii) The Listing Agreement(s) entered into by the Company with the Bombay Stock Exchange and National Stock Exchange.

We further Report that, during the year, it was not mandatory on the part of the Company to comply with the following Regulations / Guidelines:

- (a) The Securities and Exchange Board of India (Share Based Employee Benefits) Regulations, 2014;
- (b) The Securities and Exchange Board of India (Delisting of Equity Shares) Regulations, 2009;
- (c) The Securities and Exchange Board of India (Buy Back of Securities) Regulations, 1998;
- (d) The Securities and Exchange Board of India (Issue and Listing of Debt Securities) Regulations, 2008;
- (e) The Securities and Exchange Board of India (Issue of Capital and Disclosure Requirements) Regulations, 2009;

Based on aforesaid information provided by the Company, we report that during the financial year under report, save and except, few lapses in compliance of Investor Education and Protection Fund Authority (Accounting, Audit, Transfer and Refund) Rules, 2016 due to technical issues and maintaining the Structural Digital Database to reflect the movement of UPSI internally which is under the process of in-housing prescribed requirements, the Company has generally complied

with the provisions of the above mentioned Act/s including the applicable provisions of the Companies Act, 2013 and Rules, Regulations, Standards etc. mentioned above and we have not found material observation / instances of material non-Compliance in respect of the same.

### We further report that:

The Board of Directors of the Company is duly constituted with proper balance of Executive Directors, Non-Executive Directors and Independent Directors. The reappointment of the Managing Director was carried out in compliance with the provisions of the Act and rules made thereunder.

We also report that adequate notice was given to all Directors to schedule the Board Meetings and necessary compliances as envisaged in the Secretarial Standard was generally carried out in respect of holding of Board Meeting. The agenda along with detailed notes to agenda were generally sent at least 7 days in advance and a reasonable system exists for Board Members to seek and obtain further information and clarifications on the agenda items before the meeting and for meaningful participation at the meetings.

It is noted that majority decision is carried through and proper system is in place which facilitates / ensure to capture and record, the dissenting member's views, if any, as part of the Minutes.

Based on representation made by the Company and its Officers explaining us in respect of internal systems and mechanism established by the Company which ensures compliances of other Acts, Laws and Regulations applicable to the Company, we report that there are adequate systems and processes in the Company commensurate with the size and operations of the Company to monitor and ensure compliance with applicable laws, rules and regulations.

We further report that during the year under report, the Company has not undertaken any corporate action having a major bearing on the Company's affairs in pursuance of aforesaid laws, rules and regulations, guidelines, standards etc as mentioned above.

For Nilesh Shah & Associates Company Secretaries Rakesh Achhpal (ACS:54525 ) C.P. No. : 20438 UDIN: A054525C002706526 Peer Review No.: 698/2020

Mumbai, 24th February, 2022

Note : This Report has to be read with "Annexure - A"



'ANNEXURE A'

To, The Members, KSB LIMITED Office No. 601, Runwal R-Square, L.B.S. Marg, Mulund (West), Mumbai- 400080

- 1. Maintenance of secretarial record is the responsibility of the management of the company. Our responsibility is to express an opinion on these secretarial records based on our audit.
- 2. We have followed the audit practices and processes as were appropriate to obtain reasonable assurance about the correctness of the contents of the Secretarial records. The verification was done on test basis (by verifying records made available to us) to ensure that correct facts are reflected in secretarial records. We believe that the processes and practices, we followed, provide a reasonable basis for our opinion.
- 3. We have not verified the correctness and appropriateness of financial records and Books of Accounts of the company.
- 4. Wherever required, we have obtained Management representation about the compliance of laws, rules and regulations and occurrence of events.
- 5. The compliance of the provisions of Corporate and other applicable laws, rules, regulations, standards is responsibility of management. Our examination was limited to the verification of process followed by Company to ensure adequate Compliance.
- 6. Due to COVID-19 outbreak and lockdown situation in respect of part of the Audit, we have relied on the information, details, data, documents and explanation as provided by the Company and its officers and agents in electronic form without physically verifying their office.
- 7. The Secretarial Audit Report is neither an assurance as to the future viability of the company nor of the efficacy or effectiveness with which the management has conducted the affairs of the company.

For Nilesh Shah & Associates Company Secretaries Rakesh Achhpal (ACS:54525 ) C.P. No. : 20438 UDIN: A054525C002706526 Peer Review No.: 698/2020

Mumbai, 24th February, 2022

### A. CONSERVATION OF ENERGY

ANNEXURE VII TO BOARD'S REPORT

Steps taken or impact on conservation of energy, for utilising alternate source of energy, Capital Investment on Energy Conservation:

The Company has entered into a group captive solar agreement for 4.5 MW for its foundry plant boosting the use of solar power. The Company has been implementing various ESG-Sustainability measures from time to time.

The Company has taken various initiatives for reducing CO<sub>2</sub> emissions like,

- Upgradation of the conventional lighting system to efficient LED lighting at all Our plants of KSB Limited.
- Replacement of High KW old compressors with Low KW compressors.
- Installation of VFDs in test beds.
- Motion sensors at offices & shop floors to auto ON OFF the lights.
- Use of solar pumps on wells & for raw water purpose.
- Conducted Energy audit at Sinnar plant.

The Company is investing around ₹1 crore on energy conservation equipment and activities.

#### B. TECHNOLOGY ABSORPTION

Efforts made towards technology absorption, Benefits derived as a result of the above efforts, imported technology, expenditure incurred on research and development:

The Company has taken efforts to optimize various hydraulics of multistage engineered pumps. Leak proof motor concept is implemented for submersible range of products. For Industrial products, the Company has applied casting technology improvement program which has lead to lower casting consumption and help environment conservation. Company is also developing range of products for Solar market.

The Company continues to strengthen the products for Refinery and petrochemical as well as General Industry by developing axial split casing pumps and vertical cannister pumps as per latest API standards. Developing Submersible range of stainless steel sheet metal pump continues to be in focus. Company also developed additional two sizes special steel impellers for the FGD applications along with special heat treatment. On the Industrial products company introduced bigger size pumps for paper and pulp market and. Looking at the water transportation need in India, Company continues and could complete all development of light weight efficient pump series for water handling HSC Gamma pump. Company has also taken an initiative to launch an Innovation Lab program which will allow company to make significant headways in terms of offering digital products as well as monitoring equipment.

Taking the development route, the Company reduced its dependence on import of special impellers and developed new impellers locally. This has helped in availability of requisite material for the Company.

The Company plans to strengthen the product range in paper and pulp market as well as fire fighting building services segments to meet the needs of these sectors. Looking at teh growing needs of mechanical seals, the Company continues to offer new sizes and variants to the market. Solar is another segment where company would like to continue adding surface pumps, controllers and motors.



The recurring expenditure during the year amounted to ₹0.4 Million and it is 0.002% of the total turnover. There is no capital expenditure during the year under review and previous year.

Main focus of the Company was on localization program there by supporting government initiative of make in India. This will reduced import content and save foreign exchange. Company also made lot of progress in process digitisation, RPA robotic process automation, helping to move toward paperless process, this will reduce in paper consumption. The Company is also supporting government initiative on energy efficient pumps for Industrial application there by reducing the energy consumption of the products already installed by modifying the equipment. Company also introduced several adaptions of submersible Agriculture and Domestic products.

The Company has been importing technology from the parent company KSB SE, Germany in various segments like water, waste water, petrochemicals, energy and industrial applications.

### C. FOREIGN EXCHANGE EARNINGS AND OUTGO

Exports during the year were ₹ 3,025 Million. Total foreign exchange earned during the year was ₹ 2,841 Million. Export orders outstanding for execution are ₹ 1,168 Million. Total foreign exchange used during the year was ₹ 1,599 Million.

On behalf of the Board of Directors Gaurav Swarup Chairman

Kolkata, 24th February, 2022

### ANNEXURE VIII TO THE BOARD'S REPORT

### ANNUAL REPORT ON CORPORATE SOCIAL RESPONSIBILITY ("CSR") ACTIVITIES

1. Brief outline on CSR Policy of the company:

The CSR policy of the Company contains the activities that can be undertaken by the Company for CSR, composition of CSR committee, details of existing charitable trust, annual allocation for CSR activities, areas of CSR projects, criteria for selection of CSR projects, modalities of execution /implementation of CSR activities and the monitoring mechanism of CSR activities/projects.

The CSR activities of the Company are aligned with the activities specified in Schedule VII of the Companies Act, 2013.

- SI. Name of Director Designation / Number of Number of meetings of CSR No. Nature of meetings of CSR Committee attended during the Committee held Directorship year during the year 1 Mr. D.N. Damania Chairman 3 3 3 2 Mr. Gaurav Swarup Member 3 3 Mr. Rajeev Jain Member 3 3
- 2. Composition of CSR Committee:

3. Provide the web-link where Composition of CSR committee, CSR Policy and CSR projects approved by the board are disclosed on the website of the company.

The link for CSR Committee composition, CSR Policy and approved CSR Projects is: www.ksbindia.co.in

- 4. Provide the details of Impact assessment of CSR projects carried out in pursuance of sub-rule (3) of rule 8 of the Companies (Corporate Social responsibility Policy) Rules, 2014, if applicable (attach the report): Not Applicable
- 5. Details of the amount available for set off in pursuance of sub-rule (3) of rule 7 of the Companies (Corporate Social responsibility Policy) Rules, 2014 and amount required for set off for the financial year, if any.

Sl. No.	Financial Year	Amount available for set-off from preceding financial years (in Rs)	Amount required to be set-off for the financial year, if any (in Rs.)				
1	2021	Nil	Nil				
	Total	Nil	Nil				

- 6. Average net profit of the company as per section 135(5):₹1,322.84 Million
- 7. (a) Two percent of average net profit of the company as per section 135(5):₹26.46 Million
  - (b) Surplus arising out of the CSR projects or programmes or activities of the previous financial years: NIL
  - (c) Amount required to be set off for the financial year, if any: NIL
  - (d) Total CSR obligation for the financial year (7a+7b-7c):₹26.46 Million



	Amount Unspent (₹ Million)								
Total Amount Spent for the Financial Year. (₹)	Total Amount tra Unspent CSR Acc section 135	ount as per	Amount transferred to any fund specified under Schedule VII as per second proviso to section 135(5).						
	Amount.	Date of transfer.	Name of the Fund	Amount.	Date of transfer.				
26.46*	NA	NA	NA	NA	NA				

### 8. (a) CSR amount spent or unspent for the financial year:

\* The Company spends the prescribed CSR obligation by contributing to an eligible implementing agency.

(1) D $(1)$ COOD					C 1	C · 1	3. 1.1
(b) Details of CSR	amount spent	against	ongoing	projects	tor the	financial	vear. Nil
(b) Details of Cort	unioune opene	againe	ongoing.	projecto	ioi tiit	manenai	y cui . 1 111

(1)	(2)	(3)	(4)	(5)	(6)	(7)	(8)	(9)	(10)	(11)
Sl. No.	Of The	Item from the list of activities in Schedule VII to the Act		Location of the project (State. District.)	,	Amount allocated for the project (in Rs.)	the current	Amount transferred to Unspent CSR Account for the project as per Section 135(6) (in Rs.)	– Direct	Mode of Implem- entation – Through Implem- enting Agency (Name,CS R Registration Number)
	Nil									
	Total									

- (c) Details of CSR amount spent against other than ongoing projects for the financial year:
- (7) Mode of implementation Direct (Yes/No): No direct spending
- (8) Mode of implementation : Through implementing agency Name of the implementing Agency: KSB Care Charitable Trust, CSR Registration Number of the implementing Agency: CSR00012480

(1)	(2)	(3)	(4)	(5)	(6)
<b>S1.</b>	Name of The Project	Item from the list of	Local area	Location of the	Amount
No.		activities in schedule	(Yes/ No).	project	spent for
		VII to the Act.		(District, State.)	the
					project (₹ Million)
1.	Support to destitute students (Maher)	Education and	Yes	Pune,	1.20
		Destitute care		Maharashtra	
2.	Support to the existing study centers and Distribution of School kits (Seva Sahayog)	Education and Destitute care	Yes	Pune, Maharashtra	1.54

(2)	(3)	(4)	(5)	(6)
Name of The Project	Item from the list of activities in schedule VII to the Act.	Local area (Yes/ No).	Location of the project (District, State.)	Amount spent for the project (₹ Million)
Sponsoring skill development programme for deaf and dumb students and donation of computers (Vidya Mahamandal)	Education	Yes	Pune, Maharashtra	0.75
Support through skill development programme for underprivileged girls from rural area (Vidyadaan Sahayyak Mandal)	Education and Destitute care	Yes	Pune, Maharashtra	0.50
Sponsoring children under adoption project (Snehalay)	Education and destitute care	Yes	Vambori, Nashik, Maharashtra	1.4
Renovation of toilets and girls rooms (Maher)	Health care and sanitation	Yes	Pune, Maharashtra	1.25
Renovation of Dining areas and donation of therapy equipment and indoor playground set up (Bal Kalyan Sanstha)	Health care and destitute care	Yes	Pune, Maharashtra	3.76
Water drainage & sewage work, and Solar Power Project (Mother Theresa Home)	Health care, Sanitation and Environment	Yes	Pune, Maharashtra	1.22
Donation of Cardiac Monitor (Morya Hospital)	Health care	Yes	Pune, Maharashtra	0.45
Tree plantations (Grow tree.com)	Environment	Yes	Pune, Maharashtra	1.00
Sponsor Skill development programmes and hostel facility for students under poverty line (Don Bosco Vywasaik Prashikshan Kendra)	Education and destitute care	Yes	Pune, Maharashtra	0.78
Water Storage tank and essential school furniture (Sagunabai Bhikusa Primary School)	Sanitation and Education	Yes	Sinnar, Nashik, Maharashtra	0.60
			Sinnar,	0.80
	Name of The ProjectSponsoring skill development programme for deaf and dumb students and donation of computers (Vidya Mahamandal)Support through skill development programme for underprivileged girls from rural area (Vidyadaan Sahayyak Mandal)Sponsoring children under adoption project (Snehalay)Renovation of toilets and girls rooms (Maher)Renovation of Dining areas and donation of therapy equipment and indoor playground set up (Bal Kalyan Sanstha)Water drainage & sewage work, and Solar Power Project (Mother Theresa Home)Donation of Cardiac Monitor (Morya Hospital)Tree plantations (Grow tree.com)Sponsor Skill development programmes and hostel facility for students under poverty line (Don Bosco Vywasaik Prashikshan Kendra)Water Storage tank and essential school furniture (Sagunabai Bhikusa Primary	Name of The ProjectItem from the list of activities in schedule VII to the Act.Sponsoring skill development programme for deaf and dumb students and donation of computers (Vidya Mahamandal)EducationSupport through skill development programme for underprivileged girls from rural area (Vidyadaan Sahayyak Mandal)Education and Destitute careSponsoring children under adoption project (Snehalay)Education and destitute careRenovation of toilets and girls rooms (Maher)Health care and sanitationRenovation of Dining areas and donation of therapy equipment and indoor playground set up (Bal Kalyan Sanstha)Health care, Sanitation and EnvironmentWater drainage & sewage work, and Solar Power Project (Mother Theresa Home)Health care Sanitation and EnvironmentDonation of Cardiac Monitor (Morya Hospital)Education and destitute careTree plantations (Grow tree.com)EnvironmentSponsor Skill development programmes and hostel facility for students under poverty line (Don Bosco Vywasaik Prashikshan Kendra)Sanitation and Education and estitute careWater Storage tank and essential school furniture (Sagunabai Bhikusa PrimarySanitation and Education	Name of The ProjectItem from the list of activities in schedule VII to the Act.Local area (Yes/ No).Sponsoring skill development programme for deaf and dumb students and donation of computers (Vidya Mahamandal)Education and Destitute careYesSupport through skill development programme for underprivileged girls from rural area (Vidyadaan Sahayyak Mandal)Education and Destitute careYesSponsoring children under adoption project (Snehalay)Education and destitute careYesRenovation of toilets and girls rooms (Maher)Health care and sanitationYesRenovation of bining areas and donation of therapy equipment and indoor playground set up (Bal Kalyan Sanstha)Health care, Sanitation and EnvironmentYesWater drainage & sewage work, and Solar Power Project (Morya Hospital)Health careYesTree plantations (Grow tree.com)EnvironmentYesSponsor Skill development programmes and hostel facility for students under poverty line (Don Bosco Vywasaik Prashikshan Kendra)Sanitation and Estitute careYesWater Storage tank and essential school furniture (Sagunabai Bhikusa PrimarySanitation and EducationYes	Name of The ProjectItem from the list of activities in schedule VII to the Act.Local area (Yes/ No).Location of the project (District, State.)Sponsoring skill development programme for deaf and dumb students and donation of computers (Vidya Mahamandal)Education Destitute careYesPune, MaharashtraSupport through skill development programme for underprivileged girls from rural area (Vidyadaan Sahayyak)Education and Destitute careYesPune, MaharashtraSponsoring children under adoption project (Snehalay)Education and destitute careYesVambori, Nashik, MaharashtraRenovation of toilets and girls rooms (Maher)Health care and destitute careYesPune, MaharashtraRenovation of bining areas and donation of therapy equipment and indoor playground set up (Bal Kalyan Sanstha)Health care, Sanitation and EnvironmentYesPune, MaharashtraWater drainage & sewage work, and Solar Power Project (Morya Hospital)Health careYesPune, MaharashtraTree plantations (Grow tree.com)EnvironmentYesPune, MaharashtraSponsor Skill development programmes and hostel facility for students under poverty line (Don Bosco Vywasaik Prashikshan Kendra)Sanitation and Education and destitute careYesPune, MaharashtraWater Storage tank and essential school furniture (Sagunabai Bhikusa PrimarySanitation and EducationYesSinnar, Nashik, Maharashtra



	(2)	(3)	(4)	(5)	(6)
No.	Name of The Project	Item from the list of activities in schedule VII to the Act.	Local area (Yes/ No).	Location of the project District, State.)	Amount spent for the project (₹ Million)
14	Renovation of class rooms (Z.P Primary School, Duberwadi)	Education	Yes	Sinnar, Nashik, Maharashtra	2.00
15	Set up class room for Specially abled Children, cold storage unit. (Family For Children, Podanur)	Education and Destitute Care	Yes	Coimbatore, Tamil Nadu	2.35
16	Donation of Solar power panels (Snehalaya) Care	Environment and Destitute	Yes	Vambori, Nashik, Maharashtra	1.00
17	Solar power street lights (Anamprem)	Environment and Destitute Care	Yes	Vambori, Nashik, Maharashtra	0.30
18	Oxygen concentrator Machine (Rural Hospital )	Disaster management and Health care - Covid 19	Yes	Vambori, Nashik, Maharashtra	0.30
19	Donation of Ambulance and donation of Hand sanitizers, N95 masks (Kesurdi Grampanchayat and Shirwal Police station)	Disaster management and Health care - Covid 19	Yes	Kesurdi, Shirwal, Maharashtra	1.20
20	Oxygen concentrator Machines (Covid-19 Response – support to PCMC & other projects)	Disaster management and Health care - Covid 19	Yes	Pune, Maharashtra	0.47
21	Donation - CII Foundation	Disaster management and Health care - Covid 19	Yes	Pune, Maharashtra	0.50
22	Covid-19 Vaccination drive	Disaster management and Health care - Covid 19	Yes	Kesurdi, Shirwal, Maharashtra	0.99

	(2)	(3)	(4)	(5)	(6)
No.	Name of The Project	Item from the list of activities in schedule VII to the Act.	Local area (Yes/ No).	Location of the project District, State.)	Amount spent for the project (₹ Million)
23	Solar Panels for power generation for the entire unit (Snehalaya)	Environment and Destitute Care	Yes	Vambori, Nashik, Maharashtra	1.55
24	Solar water heaters (Shrivastva – Sassoon)	Environment and Destitute Care	Yes	Pune, Maharashtra	1.15
25	Donation of vehicle (Snehalaya)	Destitute Care	Yes	Vambori, Nashik, Maharashtra	1.70
26	Support to COVID Care Centre at Jagtap Hospital (NEERA Valley Association (Employers' Association of all industries in Shirwal)	Disaster management and Health care - Covid 19	Yes	Kesurdi, Shirwal, Maharashtra	0.30
27	Support to set up the Oxygen generation plant (MIDC through Swa-Roopwardhini)	Disaster management and Health care - Covid 19	Yes	Sinnar, Nashik, Maharashtra	1.00
28	Set up of Semi acoustic room (Moraya hospital)	Health care	Yes	Pune, Maharashtra	0.34
29	Donation of ambulance (Gramin Hospital)	Health care and Destitute care	Yes	Pune, Maharashtra	1.19
30	Donation of physiotherapy equipment	Health care and Destitute care	Yes	Pune, Maharashtra	0.24
31	Set up of smart Classroom for specially abled children	Education	Yes	Pune, Maharashtra	0.10
32	Class room and porch entry wall painting	Education and Destitute care	Yes	Pune, Maharashtra	0.25
33	Donating computers	Education	Yes	Pune, Maharashtra	0.05
34	Roof construction and donation of vehicle (Niwara)	Old age and Destitute care	Yes	Pune, Maharashtra	1.42
35	Donation of garbage collection vehicle	Environment and Sanitation	Yes	Nashik, Maharashtra	1.57
	Total				35.26



### **ANNEXURE TO BOARD'S REPORT (Contd.)**

- (d) Amount spent in Administrative Overheads: Nil
- (e) Amount spent on Impact Assessment, if applicable: Nil
- (f) Total amount spent for the Financial Year (8b+8c+8d+8e): INR 26.47 Million
- (g) Excess amount for set off, if any: Nil

Sl. No.	Particular	Amount (₹)
(i)	Two percent of average net profit of the company as per section $135(5)$	
(ii)	Total amount spent for the Financial Year	
(iii)	Excess amount spent for the financial year [(ii)-(i)]	
(iv)	Surplus arising out of the CSR projects or programmes or activities of the previous financial years, if any	
(v)	Amount available for set off in succeeding financial years [(iii)-(iv)]	

9. (a) Details of Unspent CSR amount for the preceding three financial years: Nil

	Preceding Financial Year.	Amount transferred to Unspent CSR Account under section 135 (6) (in Rs.)	Amount spent in the reporting Financial Year (in Rs.).	Name of the	l under S ection 13 any. Amount	Schedule 5(6), if	Amount remaining to be spent in succeeding financial years. (in Rs.)
1.		Nil					
	Total						

(b) Details of CSR amount spent in the financial year for ongoing projects of the preceding financial year(s): Nil

(1)	(2)	(3)	(4)	(5)	(6)	(7)	(8)	(9)
Sl. No.	Project ID.	Name of the Project.				the project in the reporting	Cumulative amount spent at the end of reporting Financial Year. (in Rs.)	Status of the project - Completed /Ongoing.
1	Nil							
	Total							

## ANNEXURE TO BOARD'S REPORT (Contd.)

10. In case of creation or acquisition of capital asset, furnish the details relating to the asset so created or acquired through CSR spent in the financial year. (asset-wise details): Not Applicable.

(a) Date of creation or acquisition of the capital asset(s).	-
(b) Amount of CSR spent for creation or acquisition of capital asset.	-
(c) Details of the entity or public authority or beneficiary under whose name such capital asset is registered, their address etc.	-
(d) Provide details of the capital asset(s) created or acquired (including complete address and location of the capital asset).	-

Specify the reason(s), if the company has failed to spend two per cent of the average net profit as per section 135(5): Not Applicable

Pune, 24th February 2022

Rajeev Jain Managing Director Mr. D. N. Damania Chairman, CSR Committee

# **INDEPENDENT AUDITORS' REPORT**

#### TO THE MEMBERS OF KSB LIMITED

# Report on the audit of the Standalone Financial Statements

#### Opinion

- 1. We have audited the accompanying standalone financial statements of KSB Limited ("the Company"), which comprise the Balance Sheet as at December 31, 2021 and the Statement of Profit and Loss (including Other Comprehensive Income), Statement of Changes in Equity and Statement of Cash Flows for the year then ended, and notes to the financial statements, including a summary of significant accounting policies and other explanatory information.
- 2. In our opinion and to the best of our information and according to the explanations given to us, the aforesaid standalone financial statements give the information required by the Companies Act, 2013 ("the Act") in the manner so required and give a true and fair view in conformity with the accounting principles generally accepted in India, of the state of affairs of the Company as at December 31, 2021, total comprehensive income (comprising of profit and other comprehensive income), changes in equity and it cash flows for the year then ended.

#### **Basis for Opinion**

3. We conducted our audit in accordance with the Standards on Auditing (SAs) specified under section 143(10) of the Act. Our responsibilities under those Standards are further described in the Auditor's Responsibilities for the Audit of the Financial Statements section of our report. We are independent of the Company in accordance with the Code of Ethics issued by the Institute of Chartered Accountants of India together with the ethical requirements that are relevant to our audit of the standalone financial statements under the provisions of the Act and the Rules thereunder, and we have fulfilled our other ethical responsibilities in accordance with these requirements and the Code of Ethics. We believe that the audit evidence we have obtained is sufficient and appropriate to provide a basis for our opinion.

#### Key audit matters

4. Key audit matters are those matters that, in our professional judgment, were of most significance in our audit of the standalone financial statements of the current period. These matters were addressed in the context of our audit of the financial statements as a whole, and in forming our opinion thereon, and we do not provide a separate opinion on these matters.

Key audit matter	How our audit addressed the key audit matter
Appropriateness of Revenue Recognition	Our audit procedures included the following:
(Refer to Note 1(e), 2(ii) and 21 to the standalone financial statements)	• Understanding and evaluation of the design and testing the operating effectiveness of controls
The Company recognises revenue in accordance with Ind AS 115 "Revenue from Contracts with Customers".	surrounding the recording of revenue in accordance with the principles of Ind AS 115.
This involves application of significant judgements by Management with respect to:	• Testing of customer contracts on a sample basis to assess the terms for identification of performance
<ul> <li>Combining of multiple contracts as single contract.</li> <li>Identification of distinct performance obligations;</li> </ul>	obligations in accordance with Ind AS 115 and comparing those to the management assessment;
<ul> <li>Allocation of consideration to identified performance obligations;</li> </ul>	• Assessing appropriateness of management's judgements and estimates involved in accounting for a sample of customer contracts including inquiry and
• Determination of timing of recognition of revenue either over a period of time or at a point in time on transfer of control to customers. This includes	discussion with appropriate client personnel especially regarding the nature of products and alternative use of the products to the Company.



### **INDEPENDENT AUDITORS' REPORT (Contd.)**

assessment of alternative use of the products to the Company basis technical analysis as well as legal assessment of right to payment.	• Evaluation of the Company's in-house legal counsel's views regarding the Company's right to payment for performance to date;
Considering the above-mentioned factors, appropriateness of revenue recognition has been considered as a Key Audit Matter.	• Testing the appropriateness of timing of recognition of revenue (including procedures related to cut off testing) in line with the terms of the customer contracts;
	• Testing the key assumptions used by the management to estimate contract risks, claims, liquidated damages etc.;
	• Verifying the reports used by management for monitoring contracts and their progress;
	• Evaluating appropriateness of the disclosures provided in the standalone financial statements.
	Based on above procedures, we did not identify any significant exceptions in the judgements applied by the management in recognition of revenue.

#### **Other Information**

5. The Company's Board of Directors is responsible for the other information. The other information comprises the information included in the Board's Report but does not include the standalone financial statements and our auditor's report thereon.

Our opinion on the financial statements does not cover the other information and we do not express any form of assurance conclusion thereon.

In connection with our audit of the financial statements, our responsibility is to read the other information and, in doing so, consider whether the other information is materially inconsistent with the financial statements or our knowledge obtained in the audit or otherwise appears to be materially misstated. If, based on the work we have performed, we conclude that there is a material misstatement of this other information, we are required to report that fact.

We have nothing to report in this regard.

# Responsibilities of management and those charged with governance for the Standalone financial statements

6. The Company's Board of Directors is responsible for the matters stated in section 134(5) of the Act with respect to the preparation of these standalone financial statements that give a true and fair view of the financial position, financial performance, changes in equity and cash flows of the Company in accordance with the accounting principles generally accepted in India, including the Accounting Standards specified under section 133 of the Act This responsibility also includes maintenance of adequate accounting records in accordance with the provisions of the Act for safeguarding of the assets of the Company and for preventing and detecting frauds and other irregularities; selection and application of appropriate accounting policies; making judgments and estimates that are reasonable and prudent; and design, implementation and maintenance of adequate internal financial controls, that were operating effectively for ensuring the accuracy and completeness of the accounting records, relevant to the preparation and presentation of the financial statements that give a true and fair view and are free from material misstatement, whether due to fraud or error.

7. In preparing the financial statements, management is responsible for assessing the Company's ability to continue as a going concern, disclosing, as applicable, matters related to going concern and using the going concern basis of accounting unless management either intends to liquidate the Company or to cease operations, or has no realistic alternative but to do so. Those Board of Directors are also responsible for overseeing the Company's financial reporting process.



### **INDEPENDENT AUDITORS' REPORT (Contd.)**

# Auditor's responsibilities for the audit of the financial statements

- 8. Our objectives are to obtain reasonable assurance about whether the financial statements as a whole are free from material misstatement, whether due to fraud or error, and to issue an auditor's report that includes our opinion. Reasonable assurance is a high level of assurance but is not a guarantee that an audit conducted in accordance with SAs will always detect a material misstatement when it exists. Misstatements can arise from fraud or error and are considered material if, individually or in the aggregate, they could reasonably be expected to influence the economic decisions of users taken on the basis of these standalone financial statements.
- 9. As part of an audit in accordance with SAs, we exercise professional judgment and maintain professional scepticism throughout the audit. We also:
  - Identify and assess the risks of material misstatement of the financial statements, whether due to fraud or error, design and perform audit procedures responsive to those risks, and obtain audit evidence that is sufficient and appropriate to provide a basis for our opinion. The risk of not detecting a material misstatement resulting from fraud is higher than for one resulting from error, as fraud may involve collusion, forgery, intentional omissions, misrepresentations, or the override of internal control.
  - Obtain an understanding of internal control relevant to the audit in order to design audit procedures that are appropriate in the circumstances. Under Section 143(3)(i) of the Act, we are also responsible for expressing our opinion on whether the company has adequate internal financial controls with reference to standalone financial statements in place and the operating effectiveness of such controls.
  - Evaluate the appropriateness of accounting policies used and the reasonableness of accounting estimates and related disclosures made by management.
  - Conclude on the appropriateness of management's use of the going concern basis of accounting and, based on the audit

evidence obtained, whether a material uncertainty exists related to events or conditions that may cast significant doubt on the Company's ability to continue as a going concern. If we conclude that a material uncertainty exists, we are required to draw attention in our auditor's report to the related disclosures in the standalone financial statements or, if such disclosures are inadequate, to modify our opinion. Our conclusions are based on the audit evidence obtained up to the date of our auditor's report. However, future events or conditions may cause the Company to cease to continue as a going concern.

- Evaluate the overall presentation, structure and content of the financial statements, including the disclosures, and whether the standalone financial statements represent the underlying transactions and events in a manner that achieves fair presentation.
- 10. We communicate with those charged with governance regarding, among other matters, the planned scope and timing of the audit and significant audit findings, including any significant deficiencies in internal control that we identify during our audit.
- 11. We also provide those charged with governance with a statement that we have complied with relevant ethical requirements regarding independence, and to communicate with them all relationships and other matters that may reasonably be thought to bear on our independence, and where applicable, related safeguards.
- 12. From the matters communicated with those charged with governance, we determine those matters that were of most significance in the audit of the standalone financial statements of the current period and are therefore the key audit matters. We describe these matters in our auditor's report unless law or regulation precludes public disclosure about the matter or when, in extremely rare circumstances, we determine that a matter should not be communicated in our report because the adverse consequences of doing so would reasonably be expected to outweigh the public interest benefits of such communication.

### **INDEPENDENT AUDITORS' REPORT (Contd.)**

#### Report on other legal and regulatory requirements

- 13. As required by the Companies (Auditor's Report) Order,2016 ("the Order"), issued by the Central Government of India in terms of sub-section (11) of section 143 of the Act, we give in the Annexure B a statement on the matters specified in paragraphs 3 and 4 of the Order, to the extent applicable.
- 14. As required by Section 143(3) of the Act, we report that:
  - (a) We have sought and obtained all the information and explanations which to the best of our knowledge and belief were necessary for the purposes of our audit.
  - (b) In our opinion, proper books of account as required by law have been kept by the Company so far as it appears from our examination of those books.
  - (c) The Balance Sheet, the Statement of Profit and Loss (including other comprehensive income), the Statement of Changes in Equity and Statement of Cash Flows dealt with by this Report are in agreement with the books of account.
  - (d) In our opinion, the aforesaid standalone financial statements comply with the Accounting Standards specified under Section 133 of the Act.
  - (e) On the basis of the written representations received from the directors as on December 31, 2021 taken on record by the Board of Directors, none of the directors is disqualified as on December 31, 2021 from being appointed as a director in terms of Section 164 (2) of the Act.
  - (f) With respect to the adequacy of the internal financial controls with reference to financial statements of the Company and the operating effectiveness of such controls, refer to our separate Report in "Annexure A".
  - (g) With respect to the other matters to be included in the Auditor's Report in

accordance with Rule 11 of the Companies (Audit and Auditors) Rules, 2014, in our opinion and to the best of our information and according to the explanations given to us:

- The Company has disclosed the impact of pending litigations as at December 31, 2021 on its financial position in its financial statements – Refer Note 19(b) and 31(a) to the standalone financial statements.
- ii. The Company has made provision as at December 31, 2021, as required under the applicable law or accounting standards, for material foreseeable losses, if any, on long-term contracts. The Company did not have any longterm derivative contracts as at December 31, 2021.
- iii. There has been no delay in transferring amounts, required to be transferred, to the Investor Education and Protection Fund by the Company during the year ended December 31, 2021.
- iv. The reporting on disclosures relating to Specified Bank Notes is not applicable to the Company for the year ended December 31, 2021.
- 15. The Company has paid/ provided for managerial remuneration in accordance with the requisite approvals mandated by the provisions of Section 197 read with Schedule V to the Act.
  - For Price Waterhouse Chartered Accountants LLP Firm Registration Number: 012754N/N500016

Neeraj Sharma Partner Membership Number: 108391 UDIN: 22108391ADMXVX6843

Pune February 24, 2022



### **ANNEXURE TO INDEPENDENT AUDITORS' REPORT**

### ANNEXURE A TO INDEPENDENT AUDITORS' REPORT

Referred to in paragraph 14(f) of the Independent Auditors' Report of even date to the members of KSB Limited on the standalone financial statements for the year ended December 31, 2021

#### Report on the Internal Financial Controls with reference to financial statements under Clause (i) of Sub-section 3 of Section 143 of the Act

 We have audited the internal financial controls with reference to standalone financial statements of KSB Limited ("the Company") as of December 31, 2021 in conjunction with our audit of the standalone financial statements of the Company for the year ended on that date.

# Management's Responsibility for Internal Financial Controls

2. The Company's management is responsible for establishing and maintaining internal financial controls based on the internal control over financial reporting criteria established by the Company considering the essential components of internal control stated in the Guidance Note on Audit of Internal Financial Controls Over Financial Reporting issued by the Institute of Chartered Accountants of India (ICAI). These responsibilities include the design, implementation and maintenance of adequate internal financial controls that were operating effectively for ensuring the orderly and efficient conduct of its business, including adherence to company's policies, the safeguarding of its assets, the prevention and detection of frauds and errors, the accuracy and completeness of the accounting records, and the timely preparation of reliable financial information, as required under the Act.

#### Auditors' Responsibility

3. Our responsibility is to express an opinion on the Company's internal financial controls with reference to standalone financial statements based on our audit. We conducted our audit in accordance with the Guidance Note on Audit of Internal Financial Controls Over Financial Reporting (the "Guidance Note") and the Standards on Auditing deemed to be prescribed under section 143(10) of the Act to the extent applicable to an audit of internal financial controls, both applicable to an audit of internal financial controls and both issued by the ICAI. Those Standards and the Guidance Note require that we comply with ethical requirements and plan and perform the audit to obtain reasonable assurance about whether adequate internal financial statements was established and maintained and if such controls operated effectively in all material respects.

- 4. Our audit involves performing procedures to obtain audit evidence about the adequacy of the internal financial controls system with reference to standalone financial statements and their operating effectiveness. Our audit of internal financial controls with reference to standalone financial statements included obtaining an understanding of internal financial controls with reference to standalone financial statements, assessing the risk that a material weakness exists, and testing and evaluating the design and operating effectiveness of internal control based on the assessed risk. The procedures selected depend on the auditor's judgement, including the assessment of the risks of material misstatement of the standalone financial statements, whether due to fraud or error.
- 5. We believe that the audit evidence we have obtained is sufficient and appropriate to provide a basis for our audit opinion on the Company's internal financial controls system with reference to standalone financial statements.

Meaning of Internal Financial Controls with reference to financial statements

6. A company's internal financial controls with reference to standalone financial statements is a process designed to provide reasonable assurance regarding the reliability of financial reporting and the preparation of standalone financial statements for external purposes in accordance with generally accepted accounting principles. A company's internal financial controls with

### **ANNEXURE TO INDEPENDENT AUDITORS' REPORT (Contd.)**

reference to standalone financial statements includes those policies and procedures that (1) pertain to the maintenance of records that, in reasonable detail, accurately and fairly reflect the transactions and dispositions of the assets of the company; (2) provide reasonable assurance that transactions are recorded as necessary to permit preparation of standalone financial statements in accordance with generally accepted accounting principles, and that receipts and expenditures of the company are being made only in accordance with authorisations of management and directors of the company; and (3) provide reasonable assurance regarding prevention or timely detection of unauthorised acquisition, use, or disposition of the company's assets that could have a material effect on the standalone financial statements.

# Inherent Limitations of Internal Financial Controls with reference to financial statements

7. Because of the inherent limitations of internal financial controls with reference to standalone financial statements, including the possibility of collusion or improper management override of controls, material misstatements due to error or fraud may occur and not be detected. Also, projections of any evaluation of the internal financial controls with reference to standalone financial statements to future periods are subject to the risk that the internal financial control controls with reference to standalone financial statements may become inadequate because of changes in conditions, or that the degree of compliance with the policies or procedures may deteriorate.

#### Opinion

8. In our opinion, the Company has, in all material respects, an adequate internal financial controls system with reference to standalone financial statements and such internal financial controls with reference to standalone financial statements were operating effectively as at December 31, 2021, based on the internal control over financial reporting criteria established by the Company considering the essential components of internal control stated in the Guidance Note on Audit of Internal Financial Controls Over Financial Reporting issued by the Institute of Chartered Accountants of India.

For Price Waterhouse Chartered Accountants LLP Firm Registration Number: 012754N/N500016

> Neeraj Sharma Partner Membership Number: 108391 UDIN: 22108391ADMXVX6843

Pune

February 24, 2022



### **ANNEXURE TO INDEPENDENT AUDITORS' REPORT**

### ANNEXURE B TO INDEPENDENT AUDITORS' REPORT

Referred to in paragraph 13 of the Independent Auditors' Report of even date to the members of KSB Limited on the Standalone Financial Statements as of and for the year ended December 31, 2021

- i. (a) The Company is maintaining proper records showing full particulars, including quantitative details and situation, of fixed assets.
  - (b) The fixed assets are physically verified by the Management according to a phased programme designed to cover all the items over a period of 3 years which, in our opinion, is reasonable having regard to the size of the Company and the nature of its assets. Pursuant to the programme, a portion of the fixed assets has been physically verified by the Management during the year and no material discrepancies have been noticed on such verification.
  - (c) The title deeds of immovable properties, as disclosed in Note 3 Property, plant and equipment and Note 4 Right-of-use assets (Leasehold land) to the standalone financial statements, are held in the name of the Company.
- ii. The physical verification of inventory excluding stocks with third party managed warehouse have been conducted at reasonable intervals by the Management during the year. In respect of inventory lying with third parties, these have substantially been confirmed by them. The discrepancies noticed on physical verification of inventory as compared to book records were not material and have been appropriately dealt with in the books of accounts.
- iii. The Company has not granted any loan secured or unsecured, to companies, firms, Limited Liability Partnerships or other parties covered in the register maintained under Section 189 of the Act. Therefore, the provisions of Clause 3(iii), (iii)(a), (iii)(b) and (iii)(c) of the said Order are not applicable to the Company.

- iv. The Company has not granted any loans or made any investments or provided any guarantees or security to the parties covered under Section 185 and 186. Therefore, the provisions of Clause 3(iv) of the said Order are not applicable to the Company.
- v. The Company has not accepted any deposits from the public within the meaning of Sections 73, 74, 75 and 76 of the Act and the Rules framed there under to the extent notified.
- vi. Pursuant to the rules made by the Central Government of India, the Company is required to maintain cost records as specified under Section 148(1) of the Act in respect of its products.We have broadly reviewed the same, and are of the opinion that, prima facie, the prescribed accounts and records have been made and maintained. We have not, however, made a detailed examination of the records with a view to determine whether they are accurate or complete.
- vii. According to the information and (a) explanations given to us and the records of the Company examined by us, in our opinion, the Company is regular in depositing the undisputed statutory dues in respect of employees' state insurance, income tax and goods and services tax though there has been a slight delay in a few cases and is regular in depositing undisputed statutory dues, including provident fund, sales tax, service tax, duty of customs, duty of excise, value added tax, cess and other material statutory dues as applicable, with the appropriate authorities.
  - (b) According to the information and explanations given to us and the records of the Company examined by us, there are no dues of sales tax, duty of customs, value added tax which have not been deposited on account of any dispute. The particulars of dues of income tax, goods and services tax, service tax, duty of excise as at December 31, 2021 which have not been deposited on account of a dispute, are as follows:

### **ANNEXURE TO INDEPENDENT AUDITORS' REPORT (Contd.)**

Name of the statute	Nature of dues	Amount (₹ in million)	Amount paid under protest (₹ in million)	Period to which the amount relates	Forum where the dispute is pending
Central Excise Act, 1944	Excise Duty (including interest and penalty if applicable)	24.07	7.87	Aug' 13 to June' 17	Customs, Excise and Service Tax Appellate Tribunal (CESTAT)
		574.29	191.20	Mar' 13 to June' 17	Principal Commissioner of Central Goods and Service and Central Excise
		1.66	0.12	Mar' 02	Customs, Excise and Service Tax Appellate Tribunal (CESTAT)
		0.39	0.39	April' 94 to Oct' 98	Customs, Excise and Service Tax Appellate Tribunal (CESTAT)
Finance Act, 1994	Service Tax (including interest and penalty, if applicable)	2.56	2.56	April-08 to Mar-13	Customs, Excise and Service Tax Appellate Tribunal
		497.36	9.49	Sept-04 to Mar-09	(CESTAT)
Goods and Service Tax Act, 2017	Goods and Service Tax Act (including interest and penalty, if applicable)	5.09	1.85	July' 17	Assistant Commissioner of CGST and Central Excise
Income Tax Act,1961	Income Tax (including interest and penalty if applicable)	3.21	-	AY 2005-06	Income Tax Appellate Tribunal (ITAT)

- viii. According to the records of the Company examined by us and the information and explanation given to us, the Company has not defaulted in repayment of loans or borrowings to any financial institution or bank or Government or dues to debenture holders as at the balance sheet date. The Company has not issued any debenture as at balance sheet date.
- ix. The Company has not raised any moneys by way of initial public offer, further public offer (including debt instruments) and term loans. Accordingly, the provisions of Clause 3(ix) of the Order are not applicable to the Company.
- x. During the course of our examination of the books and records of the Company, carried out in accordance with the generally accepted auditing practices in India, and according to the information

and explanations given to us, we have neither come across any instance of material fraud by the Company or on the Company by its officers or employees, noticed or reported during the year, nor have we been informed of any such case by the Management.

- xi. The Company has paid/ provided for managerial remuneration in accordance with the requisite approvals mandated by the provisions of Section 197 read with Schedule V to the Act. Also refer paragraph 15 of our standalone audit report.
- xii. As the Company is not a Nidhi Company and the Nidhi Rules, 2014 are not applicable to it, the provisions of Clause 3(xii) of the Order are not applicable to the Company.



### **ANNEXURE TO INDEPENDENT AUDITORS' REPORT**

- xiii. The Company has entered into transactions with related parties in compliance with the provisions of Sections 177 and 188 of the Act. The details of related party transactions have been disclosed in the financial statements as required under Indian Accounting Standard (Ind AS) 24, Related Party Disclosures, Related Party Disclosures specified under Section 133 of the Act.
- xiv. The Company has not made any preferential allotment or private placement of shares or fully or partly convertible debentures during the year under review. Accordingly, the provisions of Clause 3(xiv) of the Order are not applicable to the Company.
- xv. The Company has not entered into non-cash transactions with its directors or persons connected

with him. Accordingly, the provisions of Clause 3(xv) of the Order are not applicable to the Company.

- xvi. The Company is not required to be registered under Section 45-IA of the Reserve Bank of India Act, 1934. Accordingly, the provisions of Clause 3(xvi) of the Order are not applicable to the Company.
  - For Price Waterhouse Chartered Accountants LLP Firm Registration Number: 012754N/N500016

Neeraj Sharma Partner Membership Number: 108391 UDIN: 22108391ADMXVX6843

Pune February 24, 2022

## Balance Sheet as at December 31, 2021

ParticularsNotesASSETS.I.Non-current assetsProperty, plant and equipment3Right-of-use assets4Capital work-in-progress3Other Intangible assets5Financial assets6 (a)(b)Trade receivables7(c)Loans6 (b)Deferred tax assets (net)13 (a)Assets for current tax (net)13 (b)Other non-current assets11Total non-current assets10Financial assets7(a)Trade receivables7(b)Cash and cash equivalents8 (a)(c)Bank balances other than (b) above8 (b)(d)Loans6 (b)(e)Other financial assets9Other current assets12Total current assets12Total current assets12Total current assets12Total current assets14 (b)Total Assets9Cuther equity14 (b)Total Equity14 (b)Total Equity14 (b)Total anon-current liabilities15Provisions19 (a)Total non-current liabilities15(a)Borrowings16(b)Lease liabilities15(c)Trade payables17-Total outstanding dues of creditors other	As at December 31, 2021 2,819.53 273.43 391.76 13.41 63.15 145.36 122.27 219.72 160.98 214.59 4,424.20	As at December 31, 2020 2,907.53 262.92 251.00 13.71 63.15 166.41 81.27 168.14
I. Non-current assets Property, plant and equipment 3 Right-of-use assets 4 Capital work-in-progress 3 Other Intangible assets 5 Financial assets 5 Financial assets 6 (a) Investments 6 (b) Trade receivables 7 (c) Loans 6 Other non-current tax (net) 13 (a) Assets for current tax (net) 13 (b) Other non-current assets 11 Total non-current assets 11 Total non-current assets 11 I. Current assets 7 (a) Trade receivables 7 (b) Cash and cash equivalents 8 (a) Trade receivables 7 (b) Cash and cash equivalents 8 (a) Trade receivables 7 (b) Cash and cash equivalents 8 (c) Bank balances other than (b) above 8 (b) (d) Loans 6 (e) Other financial assets 12 Total current assets 12 Total current assets 12 Total Assets 12 Total Assets 12 Total Assets 12 Total Assets 12 Total Current labilities 15 EQUITY AND LIABILITIES EQUITY AND LIABILITIES EQUITY LABILITIES 15 EQUITY LIABILITIES 15 EQUITY LIABILITIES 15 EQUITY I I. Non-current liabilities 15 Provisions 19 (a) Total non-current liabilities 15 Provisions 19 (a) Total non-current liabilities 15 Provisions 15 (c) Trade payables 15 (c) Trade payables 15 (c) Trade payables 17 - Total outstanding dues of micro enterprises and small enterprises - Total outstanding dues of creditors other	2,819.53 273.43 391.76 13.41 63.15 145.36 122.27 219.72 160.98 214.59	2,907.53 262.92 251.00 13.71 63.15 166.41 81.27
Property, plant and equipment3Right-of-use assets4Capital work-in-progress3Other Intangible assets5Financial assets6 (a)(a) Investments6 (a)(b) Trade receivables7(c) Loans6 (b)Deferred tax assets (net)13 (a)Assets for current tax (net)13 (b)Other non-current assets11Total non-current assets11II. Current assets10Financial assets7(b) Cash and cash equivalents8 (a)(c) Bank balances other than (b) above8 (b)(d) Loans6 (b)(e) Other financial assets9Other current assets12Total current liabilities14 (a)Other equity14 (b)Total Equity14 (b)Total non-current liabilities15Provisions19 (a)Total non-current liabilities15I. Ourrent liabilities15(c) Trade payables17- Total outstanding dues of micro enterprises17- Total outstanding dues of creditors other17	273.43 391.76 13.41 63.15 145.36 122.27 219.72 160.98 214.59	262.92 251.00 13.71 63.15 166.41 81.27
Right-of-use assets4Capital work-in-progress3Other Intangible assets5Financial assets(a)(a)Investments6 (a)(b)Trade receivables7(c)Loans6 (b)Deferred tax assets (net)13 (a)Assets for current tax (net)13 (b)Other non-current assets11Total non-current assets11I.Current assets10Financial assets7(b)Cash and cash equivalents8 (a)(c)Bank balances other than (b) above8 (b)(d)Loans6 (b)(e)Other financial assets9Other current assets12Total current assets12Total current assets12Total current assets12Total Assets9Other equity14 (b)Total Equity14 (b)Total Equity14 (a)Other equity19 (a)Total non-current liabilities15Provisions19 (a)Total non-current liabilities15I.Current liabilities(a)Borrowings(b)Lease liabilities(c)Trade payables(c)Trade payables(c)Trade payables(c)Trade payables(c)Trade payables(c)Trade payables(c)Trade payables(c)Trade payables(c)Trade payables <td>273.43 391.76 13.41 63.15 145.36 122.27 219.72 160.98 214.59</td> <td>262.92 251.00 13.71 63.15 166.41 81.27</td>	273.43 391.76 13.41 63.15 145.36 122.27 219.72 160.98 214.59	262.92 251.00 13.71 63.15 166.41 81.27
Right-of-use assets4Capital work-in-progress3Other Intangible assets5Financial assets(a)(a)Investments6 (a)(b)Trade receivables7(c)Loans6 (b)Deferred tax assets (net)13 (a)Assets for current tax (net)13 (b)Other non-current assets11Total non-current assets11I.Current assets10Financial assets7(b)Cash and cash equivalents8 (a)(c)Bank balances other than (b) above8 (b)(d)Loans6 (b)(e)Other financial assets9Other current assets12Total current assets12Total current assets12Total current assets12Total Assets9Other equity14 (b)Total Equity14 (b)Total Equity14 (a)Other equity19 (a)Total non-current liabilities15Provisions19 (a)Total non-current liabilities15I.Current liabilities(a)Borrowings(b)Lease liabilities(c)Trade payables(c)Trade payables(c)Trade payables(c)Trade payables(c)Trade payables(c)Trade payables(c)Trade payables(c)Trade payables(c)Trade payables <td>391.76 13.41 63.15 145.36 122.27 219.72 160.98 214.59</td> <td>251.00 13.71 63.15 166.41 81.27</td>	391.76 13.41 63.15 145.36 122.27 219.72 160.98 214.59	251.00 13.71 63.15 166.41 81.27
Other Intangible assets5Financial assets6 (a)(a) Investments6 (a)(b) Trade receivables7(c) Loans6 (b)Deferred tax assets (net)13 (a)Assets for current tax (net)13 (b)Other non-current assets11Total non-current assets11I. Current assets10Financial assets7(b) Cash and cash equivalents8 (a)(c) Bank balances other than (b) above8 (b)(d) Loans6 (b)(e) Other financial assets9Other current assets12Total current assets12Total current assets12Total current assets12Total Assets12QUITY AND LIABILITIES2QUITY AND LIABILITIESQUITY AND LIABILITIES14 (a)Other equity14 (b)Total current liabilities15Provisions19 (a)Total non-current liabilities15Provisions19 (a)Total non-current liabilities15(c) Trade payables17- Total outstanding dues of micro enterprises and small enterprises - Total outstanding dues of creditors other	13.41 63.15 145.36 122.27 219.72 160.98 214.59	13.71 63.15 166.41 81.27
Other Intangible assets5Financial assets6 (a)(a) Investments6 (b)(b) Trade receivables7(c) Loans6 (b)Deferred tax assets (net)13 (a)Assets for current tax (net)13 (b)Other non-current assets11Total non-current assets11I. Current assets10Financial assets7(a) Trade receivables7(b) Cash and cash equivalents8 (a)(c) Bank balances other than (b) above8 (b)(d) Loans6 (b)(e) Other financial assets9Other current assets12Total current assets12Total current assets12Total current assets12Total current assets14 (a)Other equity14 (b)Total Equity14 (b)Total Equity14 (b)Total Equity19 (a)Total non-current liabilities15Provisions19 (a)Total non-current liabilities15Financial liabilities15(c) Trade payables17- Total outstanding dues of micro enterprises and small enterprises - Total outstanding dues of creditors other	63.15 145.36 122.27 219.72 160.98 214.59	63.15 166.41 81.27
(a)Investments6 (a)(b)Trade receivables7(c)Loans6 (b)Deferred tax assets (net)13 (a)Assets for current tax (net)13 (b)Other non-current assets11Total non-current assets11I.Current assets10Financial assets7(a)Trade receivables7(b)Cash and cash equivalents8 (a)(c)Bank balances other than (b) above8 (b)(d)Loans6 (b)(e)Other financial assets9Other current assets12Total current assets12Total current assets12Total current assets14 (a)Other equity14 (b)Total Equity14 (b)Total Equity19 (a)Total non-current liabilities15Provisions19 (a)Total non-current liabilities15(a)Borrowings16(b)Lease liabilities15(c)Trade payables17-Total outstanding dues of micro enterprisesand small enterprises-Total outstanding dues of creditors other	145.36 122.27 219.72 160.98 214.59	166.41 81.27
(b)Trade receivables7(c)Loans6 (b)Deferred tax assets (net)13 (a)Assets for current tax (net)13 (b)Other non-current assets11Total non-current assets11I.Current assets10Financial assets7(b)Cash and cash equivalents8 (a)(c)Bank balances other than (b) above8 (b)(d)Loans6 (b)(e)Other financial assets9Other current assets12Total current assets12Total current assets12Total current assets14 (a)Other equity14 (b)Total Equity14 (b)Total non-current liabilities15Provisions19 (a)Total non-current liabilities15(a)Borrowings16(b)Lease liabilities15(c)Trade payables17-Total outstanding dues of micro enterprises17	145.36 122.27 219.72 160.98 214.59	166.41 81.27
(b)Trade receivables7(c)Loans6 (b)Deferred tax assets (net)13 (a)Assets for current tax (net)13 (b)Other non-current assets11Total non-current assets11Total non-current assets10Financial assets10(a)Trade receivables7(b)Cash and cash equivalents8 (a)(c)Bank balances other than (b) above8 (b)(d)Loans6 (b)(e)Other financial assets9Other current assets12Total current assets12Total current assets12Total current assets14 (a)Other equity14 (b)Total Equity14 (a)Other equity19 (a)Total non-current liabilities15Provisions19 (a)Total non-current liabilities15(c)Trade payables17-Total outstanding dues of micro enterprisesand small enterprisesTotal outstanding dues of creditors other	122.27 219.72 160.98 214.59	81.27
Deferred tax assets (net)13 (a)Assets for current tax (net)13 (b)Other non-current assets11Total non-current assets11Total non-current assets10Financial assets10(a) Trade receivables7(b) Cash and cash equivalents8 (a)(c) Bank balances other than (b) above8 (b)(d) Loans6 (b)(e) Other financial assets9Other current assets12Total current assets12Total current assets12Total current assets14 (a)Other equity14 (b)Total Equity14 (b)Total Equity19 (a)Total non-current liabilities15Provisions19 (a)Total non-current liabilities15(c) Trade payables17- Total outstanding dues of micro enterprises17- Total outstanding dues of creditors other17	219.72 160.98 214.59	
Assets for current tax (net)13 (b)Other non-current assets11Total non-current assets11Total non-current assets10Financial assets7(a) Trade receivables7(b) Cash and cash equivalents8 (a)(c) Bank balances other than (b) above8 (b)(d) Loans6 (b)(e) Other financial assets9Other current assets12Total current assets12Total current assets12Total current assets14 (a)Other equity14 (b)Total Equity14 (b)Total Equity19 (a)IABILITIES19 (a)Other on-current liabilities15Provisions19 (a)Total non-current liabilities15(a) Borrowings16(b) Lease liabilities15(c) Trade payables17- Total outstanding dues of micro enterprises17- Total outstanding dues of creditors other17	160.98 214.59	168.14
Other non-current assets11Total non-current assets10Financial assets10Financial assets7(a) Trade receivables7(b) Cash and cash equivalents8 (a)(c) Bank balances other than (b) above8 (b)(d) Loans6 (b)(e) Other financial assets9Other current assets12Total current assets12Total current assets12Total Assets2QUITYEquity share capital14 (a)Other equity14 (b)Total Equity14 (b)Total Equity15Provisions19 (a)Total non-current liabilities15I. Current liabilities15I. Current liabilities15(c) Trade payables17- Total outstanding dues of micro enterprises17- Total outstanding dues of creditors other17	214.59	
Total non-current assetsI.Current assetsInventories10Financial assets7(a)Trade receivables7(b)Cash and cash equivalents8 (a)(c)Bank balances other than (b) above8 (b)(d)Loans6 (b)(e)Other financial assets9Other current assets12Total current assets12Total current assets12Total current assets14 (a)Other equity14 (b)Total Equity14 (b)Total Equity15Provisions19 (a)Total non-current liabilities15Lease liabilities15Provisions16(b)Lease liabilities(a)Borrowings(a)16(b)Lease liabilities(c)Trade payables(c)Trade payables(c)Trade non-current liabilities(c)Trade non-current liabilities(c)Total non-current liabilities(c)Total non-current liabilities(c)Total non-current liabilities(d)15(c)Trade payables(c)Trade payables(c)Trade non-current non-cu		125.64
I.       Current assets       10         Financial assets       7         (a)       Trade receivables       7         (b)       Cash and cash equivalents       8 (a)         (c)       Bank balances other than (b) above       8 (b)         (d)       Loans       6 (b)         (e)       Other financial assets       9         Other current assets       12       7         Total current assets       12       7         Total current assets       12       7         Total current assets       12       7         QUITY       Equity share capital       14 (a)         Other equity       14 (b)       7         Total Equity       14 (b)       7         Total Equity       14 (b)       7         IABILITTIES       15       9         Non-current liabilities       15       15         Provisions       19 (a)       19 (a)         Total non-current liabilities       15       15         (c)       Trade payables       15       15         (c)       Trade payables       17       16         (b)       Lease liabilities       15       15         <	4,424.20	8.03
Inventories10Financial assets7(a) Trade receivables7(b) Cash and cash equivalents8 (a)(c) Bank balances other than (b) above8 (b)(d) Loans6 (b)(e) Other financial assets9Other current assets12Total current assets12Total current assets12Total current assets14 (a)CQUITYEquity share capitalCQUITY14 (b)Total Equity14 (b)Total Equity14 (b)Total I abilities15Provisions19 (a)Total non-current liabilities15I. Current liabilities15(a) Borrowings16(b) Lease liabilities15(c) Trade payables17- Total outstanding dues of micro enterprises17- Total outstanding dues of creditors other10		4,047.84
Financial assets7(a) Trade receivables7(b) Cash and cash equivalents8 (a)(c) Bank balances other than (b) above8 (b)(d) Loans6 (b)(e) Other financial assets9Other current assets12Total current assets12Total current assets12QUITY AND LIABILITIES14 (a)Other equity14 (b)Total Equity14 (b)Total Equity14 (b)Total I abilities15Lease liabilities15Provisions19 (a)Total non-current liabilities15(a) Borrowings16(b) Lease liabilities15(c) Trade payables17- Total outstanding dues of micro enterprises17- Total outstanding dues of creditors other17		
(a)Trade receivables7(b)Cash and cash equivalents8 (a)(c)Bank balances other than (b) above8 (b)(d)Loans6 (b)(e)Other financial assets9Other current assets12Total current assets12Total current assets12CQUITY AND LIABILITIES20CQUITYEquity share capital14 (a)Other equity14 (b)Total Equity14 (b)Total Equity14 (b)Total non-current liabilities15Provisions19 (a)Total non-current liabilities15(a)Borrowings16(b)Lease liabilities15(c)Trade payables17-Total outstanding dues of micro enterprises and small enterprises17	4,230.84	3,608.73
(b)Cash and cash equivalents8 (a)(c)Bank balances other than (b) above8 (b)(d)Loans6 (b)(e)Other financial assets9Other current assets12Total current assets12Total current assets12Total current assets12CQUITY AND LIABILITIES20CQUITYEquity share capital14 (a)Other equity14 (b)Total Equity14 (b)Total Equity15Provisions19 (a)Total non-current liabilities15I.Current liabilitiesI.Current liabilities(a)Borrowings16(b)Lease liabilities15(c)Trade payables17-Total outstanding dues of micro enterprises and small enterprises -17		
(c)Bank balances other than (b) above8 (b)(d)Loans6 (b)(e)Other financial assets9Other current assets12Total current assets12Total Assets2CQUITY AND LIABILITIES2CQUITYEquity share capital14 (a)Other equity14 (b)Total Equity14 (b)Total non-current liabilities15Provisions19 (a)Total non-current liabilities15I. Current liabilities15(a)Borrowings16(b)Lease liabilities15(c)Trade payables17-Total outstanding dues of micro enterprises and small enterprises17	2,779.83	2,667.55
(d) Loans6 (b)(e) Other financial assets9Other current assets12Total current assets12Total current assets12Total current assets12CQUITY AND LIABILITIES20CQUITYEquity share capital14 (a)Other equity14 (b)Total Equity14 (b)Total Equity14 (b)Total Equity19 (a)Total non-current liabilities19 (a)Total non-current liabilities15Financial liabilities15(c) Trade payables17- Total outstanding dues of micro enterprises17- Total outstanding dues of creditors other17	565.39	870.34
(e)Other financial assets9Other current assets12Total current assets12Total Assets12QUITY AND LIABILITIES14 (a)QUITYEquity share capital14 (b)Total Equity14 (b)Total Equity14 (b)Total I equity14 (b)Total I equity19 (a)Total non-current liabilities15Fronvisions19 (a)Total non-current liabilities15(a)Borrowings16(b)Lease liabilities15(c)Trade payables17-Total outstanding dues of micro enterprises and small enterprises17	2,979.65	3,162.8
Other current assets12Total current assetsTotal AssetsQUITY AND LIABILITIESQUITYEquity share capital14 (a)Other equity14 (b)Total EquityIABILITIESNon-current liabilitiesLease liabilitiesLease liabilitiesSourcent liabilitiesCurrent liabilitiesCurrent liabilitiesCurrent liabilities(a) Borrowings(b) Lease liabilities(c) Trade payables(c) Trade payables(c) Trade not current liabilities(c) Trade not current liab	27.08	18.7
Total current assetsTotal AssetsQUITY AND LIABILITIESQUITYEquity share capitalOther equityTotal EquityIABILITIESNon-current liabilitiesLease liabilities15Provisions19 (a)Total non-current liabilitiesCurrent liabilitiesis Financial liabilities(a) Borrowings(b) Lease liabilities(c) Trade payables- Total outstanding dues of micro enterprisesand small enterprises- Total outstanding dues of creditors other	101.24	102.8
Total AssetsQUITY AND LIABILITIESQUITYEquity share capital14 (a)Other equity14 (b)Total EquityIABILITIESNon-current liabilities15Provisions19 (a)Total non-current liabilities.Current liabilities.Gurrent liabilities.16(a) Borrowings16(b) Lease liabilities15(c) Trade payables17- Total outstanding dues of micro enterprisesand small enterprises- Total outstanding dues of creditors other	517.94	481.0
CQUITY AND LIABILITIES         CQUITY         Equity share capital       14 (a)         Other equity       14 (b)         Total Equity       14 (b)         IABILITIES       15         Non-current liabilities       15         Lease liabilities       19 (a)         Total non-current liabilities       16         L. Current liabilities       15         Financial liabilities       15         (a) Borrowings       16         (b) Lease liabilities       15         (c) Trade payables       17         - Total outstanding dues of micro enterprises and small enterprises       17	11,201.97	10,912.12
CQUITYEquity share capital14 (a)Other equity14 (b)Total Equity14 (b)IABILITIES14 (b)Non-current liabilities15Lease liabilities15Provisions19 (a)Total non-current liabilities15I. Current liabilities16(a) Borrowings16(b) Lease liabilities15(c) Trade payables17- Total outstanding dues of micro enterprises17- Total outstanding dues of creditors other17	15,626.17	14,959.9
Equity share capital14 (a)Other equity14 (b)Total Equity14 (b)IABILITIES14 (b)IABILITIES15Non-current liabilities15Provisions19 (a)Total non-current liabilities19 (a)I. Current liabilities16(a) Borrowings16(b) Lease liabilities15(c) Trade payables17- Total outstanding dues of micro enterprises17- Total outstanding dues of creditors other17		
Other equity14 (b)Total EquityIABILITIESIABILITIES15Lease liabilities15Provisions19 (a)Total non-current liabilities15I. Current liabilities16(a) Borrowings16(b) Lease liabilities15(c) Trade payables17- Total outstanding dues of micro enterprises17- Total outstanding dues of creditors other17		
Total EquityIABILITIESNon-current liabilitiesLease liabilities19 (a)Total non-current liabilitiesNon-current lia	348.08	348.08
IABILITIES         Non-current liabilities         Lease liabilities         Provisions         Total non-current liabilities         I. Current liabilities         Financial liabilities         (a) Borrowings         (b) Lease liabilities         (c) Trade payables         17         - Total outstanding dues of micro enterprises         and small enterprises         - Total outstanding dues of creditors other	9,292.78	8,116.24
<ul> <li>Non-current liabilities         <ul> <li>Lease liabilities</li> <li>Provisions</li> <li>Total non-current liabilities</li> <li>Current liabilities</li> <li>Financial liabilities</li> <li>Borrowings</li> <li>Borrowings</li> <li>Lease liabilities</li> <li>Local payables</li> <li>Total outstanding dues of micro enterprises and small enterprises</li> <li>Total outstanding dues of creditors other</li> </ul> </li> </ul>	9,640.86	8,464.3
Lease liabilities15Provisions19 (a)Total non-current liabilities19 (a)I.Current liabilitiesFinancial liabilities16(b)Lease liabilities(c)Trade payables-Total outstanding dues of micro enterprisesand small enterprisesTotal outstanding dues of creditors other		
Provisions19 (a)Total non-current liabilities1I.Current liabilitiesFinancial liabilities16(a) Borrowings16(b) Lease liabilities15(c) Trade payables17- Total outstanding dues of micro enterprisesand small enterprises- Total outstanding dues of creditors other		
Total non-current liabilitiesI.Current liabilitiesFinancial liabilities(a) Borrowings16(b) Lease liabilities15(c) Trade payables17- Total outstanding dues of micro enterprisesand small enterprises- Total outstanding dues of creditors other	20.34	8.9
I. Current liabilities Financial liabilities (a) Borrowings 16 (b) Lease liabilities 15 (c) Trade payables 17 - Total outstanding dues of micro enterprises and small enterprises - Total outstanding dues of creditors other	516.67	453.5
Financial liabilities16(a) Borrowings16(b) Lease liabilities15(c) Trade payables17- Total outstanding dues of micro enterprisesand small enterprises- Total outstanding dues of creditors other	537.01	462.4
<ul> <li>(a) Borrowings 16</li> <li>(b) Lease liabilities 15</li> <li>(c) Trade payables 17</li> <li>- Total outstanding dues of micro enterprises and small enterprises</li> <li>- Total outstanding dues of creditors other</li> </ul>		
<ul> <li>(b) Lease liabilities</li> <li>(c) Trade payables</li> <li>Total outstanding dues of micro enterprises and small enterprises</li> <li>Total outstanding dues of creditors other</li> </ul>		
<ul> <li>(c) Trade payables 17</li> <li>- Total outstanding dues of micro enterprises and small enterprises</li> <li>- Total outstanding dues of creditors other</li> </ul>	-	600.0
<ul> <li>Total outstanding dues of micro enterprises and small enterprises</li> <li>Total outstanding dues of creditors other</li> </ul>	9.55	6.7
and small enterprises - Total outstanding dues of creditors other		
- Total outstanding dues of creditors other	212.05	24.73
	2,579.45	2,602.7
than micro enterprises and small enterprises		
(d) Other financial liabilities 18	827.15	667.3
Other current liabilities 20	1,261.71	1,453.74
Provisions 19 (b)	540.75	493.3
Current tax liabilities (net) 13 (b)	17.64	184.3
Total current liabilities		6,033.1
Total Liabilities	5,448.30	6,495.6
Total Equity and Liabilities		14,959.90
ummary of significant accounting policies The accompanying notes are an integral part of these financial statements.	5,448.30	

This is the Balance Sheet referred to in our report of even date.

For Price Waterhouse Chartered Accountants LLP

Firm Registration Number: 012754N/N500016

For and on behalf of the Board of Directors

Gaurav Swarup Chairman (DIN : 00374298) Place : Kolkata Rajeev Jain Managing Director (DIN : 07475640) Place : Pune D. N. Damania Director (DIN : 00403834) Place : Pune Milind Khadilkar Chief Financial Officer Place : Pune Mahesh Bhave Company Secretary Place : Pune

Neeraj Sharma Partner Membership No.: 108391

Place : Pune Date : February 24, 2022

Date: February 24, 2022



### Statement of Profit and Loss for the year ended December 31, 2021

(All amounts are in ₹ million, unless otherwise stated)

Particulars	Notes	Year ended December 31, 2021	Year ended December 31, 2020
Income			
Revenue from operations	21	14,972.91	12,081.15
Other income	22	363.77	322.99
Total Income		15,336.68	12,404.14
Expenses			
Cost of materials consumed	23	7,212.55	5,512.66
Purchases of stock-in-trade	24	1,353.31	970.63
Changes in inventories of finished goods,	25	(641.61)	(278.11)
work-in-progress and stock-in-trade			
Employee benefits expense	26	2,153.75	1,862.43
Finance costs	27	50.40	33.94
Depreciation and amortisation expense	28	435.34	417.70
Other expenses	29	2,800.15	2,335.55
Total Expenses		13,363.89	10,854.80
Profit before tax		1,972.79	1,549.34
Tax expense			
Current tax	13 (b)	560.50	421.79
Tax settlement relating to previous years	13 (b) (i)	-	190.38
Deferred tax	13 (a), (b)	(53.73)	(36.21)
Total tax expense		506.77	575.96
Profit for the year		1,466.02	973.38
Other comprehensive income			
Items that will not be reclassified to profit or loss			
Remeasurement of post-employment benefit obligations	32	8.54	(50.43)
Income tax relating to items that will not be reclassified to profit or loss	13 (a), (b)	(2.15)	12.69
		6.39	(27.74)
Total other comprehensive income for the year, net of tax Total comprehensive income for the year		1,472.41	(37.74) 935.64
* *			
Earnings per equity share	20	42.12	27.07
Basic and Diluted (face value of INR 10/- each)	30	42.12	27.96

Summary of significant accounting policies

1

The accompanying notes are an integral part of these financial statements.

This is the Statement of Profit and Loss referred to in our report of even date.

For Price Waterhouse Chartered Accountants LLP Firm Registration Number: 012754N/N500016

Neeraj Sharma Partner Membership No.: 108391

Place : Pune Date : February 24, 2022 For and on behalf of the Board of Directors

Gaurav Swarup Chairman (DIN : 00374298) Place : Kolkata Rajeev Jain Managing Director (DIN : 07475640) Place : Pune

Date: February 24, 2022

Director (DIN:00403834) Place:Pune Milind Khadilkar Chief Financial Officer Place:Pune Mahesh Bhave Company Secretary Place:Pune

D. N. Damania

# Statement of Changes in Equity for the year ended December 31, 2021

(All amounts are in ₹ million, unless otherwise stated)

A. Equity share capital

	Notes	
As at January 1, 2020		348.08
Change in equity share capital	14 (a)	-
As at December 31, 2020		348.08
Change in equity share capital	14 (a)	-
As at December 31, 2021		348.08

#### B. Other equity [ Refer note 14 (b) ]

	Capital reserve	Capital redemption reserve	Securities premium	General reserve	Amalgamation reserve	Retained earnings	Total
As at January 1, 2020	0.09	0.10	3.20	1,085.08	0.06	6,370.53	7,459.06
Profit for the year	-	-	-	-	-	973.38	973.38
Other Comprehensive Income							
Remeasurement of post employment benefit obligations (net of tax)	-	-	-	-	-	(37.74)	(37.74)
Transactions with owners in their capacity as owners:							
Dividends paid	-	-	-	-	-	(278.46)	(278.46)
As at December 31, 2020	0.09	0.10	3.20	1,085.08	0.06	7,027.71	8,116.24
	Capital reserve	Capital redemption reserve	Securities premium	General reserve	Amalgamation reserve	Retained earnings	Total
As at January 1, 2021	0.09	0.40					
115 at January 1, 2021	0.09	0.10	3.20	1,085.08	0.06	7,027.71	8,116.24
Profit for the year	- 0.09	0.10	3.20	1,085.08	0.06	,	8,116.24 1,466.02
	-	0.10	3.20	1,085.08	0.06	7,027.71 1,466.02	,
Profit for the year	-	0.10	3.20	1,085.08	0.06	,	,
Profit for the year Other Comprehensive Income Remeasurement of post employment benefit	-	0.10	3.20	1,085.08	0.06	1,466.02	1,466.02
Profit for the year Other Comprehensive Income Remeasurement of post employment benefit obligations (net of tax) Transactions with owners in their capacity as	-	0.10	3.20	1,085.08	0.06	1,466.02	1,466.02

As at December 31, 20210.090.103.201,085.080.068,204.25The above Statement of Changes in Equity should be read in conjunction with the accompanying notes.

9,292.78

This is the Statement of Changes in Equity referred to in our report of even date

For Price Waterhouse Chartered Accountants LLP Firm Registration Number: 012754N/N500016	For and on behalf of the Board of Directors	
•	Gaurav Swarup	D. N. Damania
	Chairman	Director
	(DIN:00374298)	(DIN:00403834)
	Place : Kolkata	Place : Pune
Neeraj Sharma	Rajeev Jain	Milind Khadilkar
Partner	Managing Director	Chief Financial Officer
Membership No.: 108391	(DIN:07475640)	Place : Pune
x	Place : Pune	Mahesh Bhave
Place : Pune		Company Secretary
Date : February 24, 2022	Date: February 24, 2022	Place: Pune



# Statement of Cash Flows for the year ended December 31, 2021

(All amounts are in ₹ million, unless otherwise stated)

(	Particulars	Decem	Year ended ber 31, 2021	Y December	ear ended 31, 2020
А.	Cash flows from operating activities				
	Profit before tax		1,972.79		1,549.34
	Adjustments for :				
	Depreciation and amortisation expense	435.34		417.70	
	Net loss on disposal of property, plant and equipment	3.69		8.40	
	Finance costs	50.40		33.94	
	Interest income	(195.76)		(192.72)	
	Dividend from investment in associate	(26.83)		(32.71)	
	Fair value (gain) / loss in derivative financial instruments	5.64		(8.20)	
	Sundry credit balances and provisions no longer	(3.77)		(21.05)	
	required, written back				
	Unrealised foreign exchange (gain) / loss	(11.92)		3.77	
	Allowance for doubtful receivables	30.86		91.91	
			287.65		301.04
	Operating profit before working capital changes		2,260.44		1,850.38
	Adjustment for changes in working capital:				
	(Increase) / decrease in operating assets:				
	Inventories	(622.09)		(360.32)	
	Trade receivables	(103.69)		178.06	
	Loans	(49.35)		2.52	
	Other assets	(256.26)		159.75	
	Increase / (decrease) in operating liabilities:				
	Trade payables	183.61		215.13	
	Other financial liabilities	47.76		53.25	
	Other liabilities	(192.03)		21.57	
	Provisions	119.13		5.65	
			(872.92)		275.61
	Cash generated from operations		1,387.52		2,125.99
	Income taxes paid		(762.58)		(411.32)
Net	cash flows generated from operating activities (A)		624.94		1,714.67

### Statement of Cash Flows for the year ended December 31, 2021 (Contd.)

(All	(All amounts in ₹ million, unless otherwise stated)					
	Particulars		Year ended	Ŷ	ear ended	
В.	Cash flows from investing activities	Decem	nber 31, 2021	December	31, 2020	
D.	-	(202.10)		(407.97)		
	Purchase of property, plant and equipment and intangible ass			(497.87)		
	Proceeds from disposal of property, plant and equipment	6.58		2.79		
	Investment in fixed deposits	(8,411.75)		(3,832.52)		
	Redemption of fixed deposits	8,597.07		3,087.23		
	Interest received	191.72		202.11		
	Dividend from investment in associate	26.83	_	32.71		
Net	cash flows generated from/(used in) investing activities (B)		28.26		(1,005.55)	
С.	Cash flows from financing activities					
	Proceeds from current borrowings	800.00		1,200.00		
	Repayment of current borrowings	(1,400.00)		(1,200.00)		
	Interest paid	(47.69)		(32.25)		
	Repayment of lease liabilities	(10.65)		(7.20)		
	Dividends paid	(295.87)		(278.46)		
Net	cash flows used in financing activities (C)		(954.21)		(317.91)	
Net	increase / (decrease) in Cash and cash equivalents (A+B+C)		(301.01)		391.21	
Cas	h and cash equivalents at the beginning of the year		870.34		483.51	
Effe	ects of exchange rate changes on cash and cash equivalents		(3.94)		(4.38)	
Cas	h and cash equivalents at the end of the year		565.39		870.34	
Rec	onciliation of Cash and cash equivalents as per Statement of	Cash Flows				
Cas	h and cash equivalents as per above comprise of following:		As at		As at	
		Decem	uber 31, 2021	Decemb	er 31, 2020	
	h and cash equivalents [Refer note 8 (a)]		565.39		870.34	
Bala Not	ances as per Statement of Cash Flows		565.39		870.34	

(i) Statement of Cash Flows has been prepared under the 'Indirect Method' in accordance with 'Ind AS 7 : Statement of Cash Flows'.

(ii) Refer note 16 for Net debt reconciliation.

The above Statement of Cash Flows should be read in conjunction with the accompanying notes. This is the Statement of Cash Flows referred to in our report of even date.

For Price Waterhouse Chartered Accountants LLP Firm Registration Number: 012754N/N500016

Neeraj Sharma Partner Membership No.: 108391

Place : Pune Date : February 24, 2022 For and on behalf of the Board of Directors

Gaurav Swarup Chairman (DIN : 00374298) Place : Kolkata Rajeev Jain Managing Director (DIN : 07475640) Place : Pune Date : February 24, 2022

D. N. Damania Director (DIN : 00403834) Place : Pune Milind Khadilkar Chief Financial Officer Place : Pune Mahesh Bhave Company Secretary Place : Pune



(All amounts are in ₹ million, unless otherwise stated)

#### Background:

KSB Limited (the 'Company') is a public limited Company domiciled in India with its registered office located at Office No. 601, Runwal R-Square, L.B.S Marg, Mulund (West), Mumbai - 400 080. The Company is listed on Bombay Stock Exchange (BSE) and National Stock Exchange (NSE). The Company is engaged in the business of manufacture of different types of power-driven pumps and industrial valves. Castings are mainly produced for captive consumption. CIN of the Company is L29120MH1960PLC011635. The financial statements have been authorized for issue by the Board of Directors on February 24, 2022. 1. Summary of significant accounting policies: This note provides a list of the significant accounting policies adopted in the preparation of these financial statements. These policies have been consistently applied to all the years presented, unless otherwise stated. (a) Basis of preparation (i) Compliance with Ind AS The financial statements comply in all material aspects with Indian Accounting Standards (Ind AS) notified under Section 133 of the Companies Act, 2013 (the Act) [Companies (Indian Accounting Standards) Rules, 2015, as amended from time to time] and other relevant provisions of the Act. (ii) Historical cost convention The financial statements have been prepared on a historical cost basis, except for the following: • Certain financial assets and liabilities (including derivative instruments) that are measured at fair value • Defined benefit plans - plan assets measured at fair value. All assets and liabilities have been classified as current or non-current as per the Company's operating cycle and other criteria set out in the Schedule III of the Companies Act, 2013. Based on the nature of products and the time between the acquisition of assets for processing and their realisation in cash and cash equivalents, the Company has ascertained its operating cycle as 12 months for the purpose of current and non-current classification of assets and liabilities. (b) New and amended standards adopted by the Company The Company has adopted the following amendments to Ind AS with effect from January 1, 2021: • Definition of Material - amendments to Ind AS 1 'Presentation of Financial Statements' and Ind AS 8 'Accounting Policies, Changes in Accounting Estimates and Errors' • Definition of a Business – amendments to Ind AS 103 'Business Combinations' COVID-19 related concessions – amendments to Ind AS 116 'Leases' The amendments listed above did not have any impact on the amounts recognised in prior periods and are not expected to significantly affect the current or future periods. Segment reporting (c) Operating segments are reported in a manner consistent with the internal reporting provided to the chief operating decision maker. The chief operating decision maker is the Company's board of directors. Refer note 34 for segment information presented.

- (d) Foreign currency translation
  - Functional and presentation currency (i)

Items included in the financial statements of the Company are measured using the currency of the primary economic environment in which the entity operates (the 'functional currency'). The financial statements are presented in Indian rupee ₹, which is the Company's functional and presentation currency.

(All amounts in ₹ million, unless otherwise stated)

	(ii) Transactions and balances
	Foreign currency transactions are translated into the functional currency using the exchange rates at the dates of the transactions. Foreign exchange gains and losses resulting from the settlement of such transactions and from the translation of monetary assets and liabilities denominated in foreign currencies at year end are recognised in profit and loss and are presented in the Statement of Profit and Loss on a net basis.
	Non-monetary items that are measured in terms of historical cost in a foreign currency are translated using the exchange rates at the dates of the initial transactions.
(e)	Revenue recognition
	Ind AS 115 Revenue from Contracts with Customers deals with revenue recognition and establishes principles for reporting useful information to users of financial statements about the nature, amount, timing and uncertainty of revenue and cash flows arising from an entity's contracts with customers. Revenue is recognised when a customer obtains control of a promised good or service and thus has the ability to direct the use and obtain the benefits from the good or service in an amount that reflects the consideration to which the entity expects to be entitled in exchange for those goods and services.
	The five-step process must be applied before revenue can be recognised:
	(i) identify contracts with customers
	(ii) identify the separate performance obligation
	(iii) determine the transaction price of the contract
	(iv) allocate the transaction price to each of the separate performance obligations, and
	(v) recognise the revenue as each performance obligation is satisfied.
	(i) Revenue from sale of products
	The Company accounts for a contract when it has approval and commitment from parties involved, the rights of the parties are identified, payment terms are identified, the contract has commercial substance and collectability of consideration is probable.
	Company generate revenue from sale of pumps, valves and related support services. The Company may promise to provide distinct goods or services within a contract, for example when a contract covers multiple promises (e.g., supply of pumps, motors and spares), in which case the Company separates the contract into more than one performance obligation. If a contract is separated into more than one performance obligation, the Company allocates the total transaction price to each performance obligation on the basis of the relative standalone selling price of each distinct product or service promised in the contract. Where standalone selling price is not observable, the Company uses the expected cost- plus margin approach to allocate the transaction price to each distinct performance obligation.
	The Company assesses for the timing of revenue recognition in case of each distinct performance obligation. The Company first assesses whether the revenue can be recognized over time as it performs if any of the following criteria is met:
	(a) The customer simultaneously consumes the benefits as the Company performs, or
	(b) The customer controls the work-in-progress, or
	(c) The Company's performance does not create an asset with alternative use to the Company and the Company has right to payment for performance completed till date
	If none of the criteria above are met, the Company recognizes revenue at a point-in-time. The point-in- time is determined when the control of the goods or services is transferred which is generally determined based on when the significant risks and rewards of ownership are transferred to the customer. Apart from this, the Company also considers its present right to payment, the legal title to the goods, the physical possession and the customer acceptance in determining the point in time where control has been



(All amounts are in ₹ million, unless otherwise stated)

#### transferred.

The Company uses input method to measure the progress for contracts because it best depicts the transfer of control to the customer which occurs as it incurs costs on contracts. Under the input method measure of progress, the extent of progress towards completion is measured based on the ratio of costs incurred to date to the total estimated costs at completion of the performance obligation. Revenues, including estimated fees or profits, are recorded proportionally as costs are incurred.

Due to the nature of the work required to be performed on performance obligations, the estimation of total revenue and cost at completion is complex, subject to many variables and requires significant judgment. It is common for project contracts to contain penalties, bonuses or other provisions that can either increase or decrease the transaction price. These variable amounts generally are awarded upon achievement of certain performance metrics, program milestones or cost targets and may be based upon customer discretion.

The Company estimates variable consideration using expected value method of probability-weighted values at an amount to which it expects to be entitled. The Company includes estimated amounts in the transaction price to the extent it is probable that a significant reversal of cumulative revenue recognized will not occur when the uncertainty associated with the variable consideration is resolved. The estimates of variable consideration and determination of whether to include estimated amounts in the transaction price are based largely on an assessment of the anticipated performance and all information (historical, current and forecasted) that is reasonably available.

Contracts are modified to account for changes in contract specifications and requirements. The Company considers contract modifications to exist when the modification either creates new or changes the existing enforceable rights and obligations. Most of the contract modifications are for goods or services that are not distinct from the existing contract due to the significant integration service provided in the contract and are accounted for as if they were part of that existing contract. The effect of a contract modification on the transaction price and measure of progress for the performance obligation to which it relates, is recognized as an adjustment to revenue (either as an increase in or a reduction of revenue) on a cumulative catch-up basis.

When estimates of total costs to be incurred exceed total estimates of revenue to be earned on a performance obligation related to a contract, a provision for the entire loss on the performance obligation is recognized in the period.

Revenue recognised at a point-in-time

For sale of products, revenue is recognised at point in time when control of goods is transferred to the customer - based on delivery terms, payment terms, customer acceptance and other indicators of control as mentioned above.

(ii) Revenue from sale of services

Company generate revenue from sale of pumps, valves and related support services. Revenue from services is recognised in the accounting period in which the services are rendered.

(iii) Other operating revenue

Revenue comprising of income from ancillary activities incidental to the operations of the Company is recognized when the right to receive the income is established as per the terms of the contract. Revenue from export incentives majorly comprises of Duty drawback and Merchandise Export Incentive Scheme (MEIS) which are recognised on an accrual basis at specified rates. Refer note 21.

(iv) Other income

Interest income:

Interest income is accrued on a time basis, by reference to the principal outstanding and at the effective interest rate applicable. Interest income is included in Other income in the Statement of Profit and Loss.

(All amounts in ₹ million, unless otherwise stated)

#### Dividends:

Dividends are recognised in the Statement of Profit and Loss only when the right to receive payment is established, it is probable that the economic benefits associated with the dividend will flow to the Company, and the amount of the dividend can be measured reliably.

#### (f) Income tax

The income tax expense or credit for the period is the tax payable on the current period's taxable income based on the applicable income tax rate for each jurisdiction adjusted by changes in deferred tax assets and liabilities attributable to temporary differences and to unused tax losses.

The current income tax charge is calculated on the basis of the tax laws enacted or substantively enacted at the end of the reporting period. Management periodically evaluates positions taken in tax returns with respect to situations in which applicable tax regulations is subject to interpretation. It establishes provisions where appropriate on the basis of amounts expected to be paid to the tax authorities.

Deferred income tax is provided in full, using the liability method, on temporary differences arising between the tax bases of assets and liabilities and their carrying amounts in the financial statements. Deferred income tax is also not accounted for if it arises from initial recognition of an asset or liability in a transaction other than a business combination that at the time of the transaction affects neither accounting profit nor taxable profit (tax loss). Deferred income tax is determined using tax rates (and laws) that have been enacted or substantially enacted by the end of the reporting period and are expected to apply when the related deferred income tax asset is realised or the deferred income tax liability is settled.

Deferred tax assets are recognised for all deductible temporary differences and unused tax losses only if it is probable that future taxable amounts will be available to utilise those temporary differences and losses.

Deferred tax assets and liabilities are offset when there is a legally enforceable right to offset current tax assets and liabilities and when the deferred tax balances relate to the same taxation authority. Current tax assets and tax liabilities are offset where the entity has a legally enforceable right to offset and intends either to settle on a net basis, or to realise the asset and settle the liability simultaneously.

Current and deferred tax is recognised in Statement of Profit and Loss, except to the extent that it relates to items recognised in other comprehensive income or directly in equity. In this case, the tax is also recognised in other comprehensive income or directly in equity, respectively.

(g) Government grants

Grants from the government are recognised at their fair value where there is a reasonable assurance that the grant will be received, and the Company will comply with all attached conditions. Government grants relating to income are recognised in the Statement of Profit and Loss. Refer note 1(e)(iii) for accounting policy related to Duty drawback and Merchandise Export Incentive Scheme (MEIS).

When government or related institutions provide concession in interest on borrowings or loans availed by the Company from financial institutions, such interest concession is regarded as a government grant. The Company accounts for the interest paid at concessional rate on packing credit facility availed for export of goods.

(h) Leases

Effective January 1, 2020, the Company has adopted Ind AS 116 - Leases, using the 'Modified Retrospective Approach' for transition from Ind AS 17 - Leases, with no impact to the retained earnings as at January 1, 2020. Accordingly, the comparatives have not been retrospectively adjusted.

As a lessee:

Leases are recognised as a right-of-use asset and a corresponding liability at the date at which the leased asset is available for use by the Company. Each lease payment is allocated between the principal (liability) and finance cost. The finance cost is charged to the Statement of Profit and Loss over the lease period so as to produce a



(All amounts are in ₹ million, unless otherwise stated)

constant periodic rate of interest on the remaining balance of the liability for each period.

Assets and liabilities arising from a lease are initially measured on a present value basis. Lease liabilities include the net present value of the fixed payments (including in-substance fixed payments), less any lease incentives receivable.

Lease payments to be made under reasonably certain extension options are also included in the measurement of the liability. The lease payments are discounted using the interest rate implicit in the lease. If that rate cannot be readily determined, the lessee's incremental borrowing rate is used, being the rate that the lessee would have to pay to borrow the funds necessary to obtain an asset of similar value in a similar economic environment with similar terms and conditions.

Right-of-use assets are measured at cost comprising the following:

- the amount of the initial measurement of lease liability
- any lease payments made at or before the commencement date less any lease incentives received
- any initial direct costs, and
- restoration costs.

Right-of-use asset is depreciated over the shorter of the asset's useful life and the lease term on a straight-line basis. If the Company is reasonably certain to exercise a purchase option, the right-of-use asset is depreciated over the underlying asset's useful life.

Payments associated with short-term leases and leases of low-value assets are recognised on a straight-line basis as an expense in the Statement of Profit and Loss. Short-term leases are leases with a lease term of 12 months or less.

(i) Impairment of assets

The management periodically assesses, using external and internal sources, whether there is an indication that an asset may be impaired. If an asset is impaired, the Company recognises an impairment loss as the excess of the carrying amount of the asset over the recoverable amount. Recoverable amount is higher of an asset's or cash generating unit's net selling price and its value in use. Value in use is the present value of estimated future cash flows expected to arise from the continuing use of an asset and from its disposal at the end of its useful life. An impairment loss is reversed to the extent that the asset's carrying amount does not exceed the carrying amount that would have been determined if no impairment loss had previously been recognised.

(j) Cash and cash equivalents

For the purpose of presentation in the Statement of Cash Flows, cash and cash equivalents include cash on hand, balances with banks in current accounts and EEFC accounts, fixed deposits with banks with original maturities of three months or less that are readily convertible to known amounts of cash and which are subject to an insignificant risk of changes in value, and bank overdrafts. Bank overdrafts are shown within borrowings in current liabilities in the balance sheet. Other bank balances include fixed deposits with original maturities of more than three months and earmarked accounts which includes unpaid dividend.

(k) Trade receivables

Trade receivables are amounts due from customers for goods sold and services performed in the ordinary course of business. Trade receivables are recognised initially at fair value and subsequently measured at amortised cost using the effective interest method, less provision for impairment and liquidated damages.

(l) Borrowing costs

Borrowing costs that are directly attributable to the acquisition, construction or production of a qualifying asset are capitalised as part of the cost of that asset. Other borrowing costs are recognised as an expense in the year in which they are incurred.

#### (m) Inventories

Inventories are valued at the lower of cost and net realisable value.

(All amounts in ₹ million, unless otherwise stated)

(		
	Cos proj ope pres avei real	t of raw materials, components, stores, spares, loose tools and traded goods comprises cost of purchases. t of work-in progress and finished goods comprises direct materials, direct labour and an appropriate portion of variable and fixed overhead expenditure, the latter being allocated on the basis of normal rating capacity. Cost of inventories also include all other costs incurred in bringing the inventories to their tent location and condition. Costs are assigned to individual items of inventory on the basis of weighted rage basis. Costs of purchased inventory are determined after deducting rebates and discounts. Net isable value is the estimated selling price in the ordinary course of business less the estimated costs of upletion and the estimated costs necessary to make the sale.
(n)	Fina	uncial assets
	(i)	Classification
		The Company classifies its financial assets in the following measurement categories:
		• those to be measured subsequently at fair value (either through other comprehensive income, or through profit or loss), and
		• those measured at amortised cost.
		The classification depends on the entity's business model for managing the financial assets and the contractual terms of the cash flows.
		For assets measured at fair value, gains and losses will either be recorded in profit or loss or other comprehensive income. For investments in debt instruments, this will depend on the business model in which the investment is held.
		For investments in equity instruments, this will depend on whether the Company has made an irrevocable election at the time of initial recognition to account for the equity investment at fair value through other comprehensive income.
		The Company reclassifies debt investments when and only when its business model for managing those assets changes.
	(ii)	Measurement
		At initial recognition, the Company measures a financial asset at its fair value plus, in the case of a financial asset not at fair value through profit or loss, transaction costs that are directly attributable to the acquisition of the financial asset. Transaction costs of financial assets carried at fair value through profit or loss are expensed in Statement of Profit and Loss.
		Financial assets with embedded derivatives are considered in their entirety when determining whether their cash flows are solely payment of principal and interest.
		Debt instruments
		Subsequent measurement of debt instruments depends on the Company's business model for managing the asset and the cash flow characteristics of the asset. The Company classifies its debt instruments as follows:
		• Amortised cost: Assets that are held for collection of contractual cash flows where those cash flows represent solely payments of principal and interest are measured at amortised cost. A gain or loss on a debt investment that is subsequently measured at amortised cost and is not part of a hedging relationship is recognised in profit or loss when the asset is derecognised or impaired. Interest income from these financial assets is included in other income using the effective interest rate method.
		Equity instruments
		The Company subsequently measures equity investment at fair value. The Company's Management elects to present fair value gains and losses on equity investments in other comprehensive income on an instrument by instrument basis.
	(iii)	Impairment of financial assets
		The Company assesses on a forward looking basis the expected credit loss associated with its assess

The Company assesses on a forward-looking basis the expected credit loss associated with its assets



(All amounts are in ₹ million, unless otherwise stated)

carried at amortised cost. The impairment methodology applied depends on whether there has been a significant increase in credit risk. Refer note 36(A) for details of credit risk.

For trade receivables, the Company applies the simplified approach permitted by Ind AS 109 Financial Instruments, which requires expected lifetime losses to be recognised from initial recognition of the receivables.

(iv) Derecognition of financial assets

A financial asset is derecognised only when

- The Company has transferred the rights to receive cash flows from the financial asset or
- retains the contractual rights to receive the cash flows of the financial asset but assumes a contractual obligation to pay the cash flows to one or more recipients.

Where the entity has transferred an asset, the Company evaluates whether it has transferred substantially all risks and rewards of ownership of the financial asset. In such cases, the financial asset is derecognised. Where the entity has not transferred substantially all risks and rewards of ownership of the financial asset, the financial asset is not derecognised.

Where the entity has neither transferred a financial asset nor retains substantially all risks and rewards of ownership of the financial asset, the financial asset is derecognised if the Company has not retained control of the financial asset. Where the Company retains control of the financial asset, the asset is continued to be recognised to the extent of continuing involvement in the financial asset.

(o) Derivatives

The Company enters into certain derivative contracts to hedge risks which are not designated as hedges. Such contracts are accounted for at fair value through profit or loss.

(p) Offsetting financial instruments

Financial assets and liabilities are offset, and the net amount is reported in the balance sheet where there is a legally enforceable right to offset the recognised amounts and there is an intention to settle on a net basis or realise the asset and settle the liability simultaneously. The legally enforceable right must not be contingent on future events and must be enforceable in the normal course of business and in the event of default, insolvency or bankruptcy of the Company or the counterparty.

(q) Property, plant and equipment

Freehold land is stated at historical cost. All other items of property, plant and equipment are stated at historical cost less depreciation. Historical cost includes expenditure that is directly attributable to the acquisition of the items.

Subsequent costs are included in the asset's carrying amount or recognised as a separate asset, as appropriate, only when it is probable that future economic benefits associated with the item will flow to the Company and the cost of the item can be measured reliably. The carrying amount of any component accounted for as a separate asset is derecognised when replaced. All other repairs and maintenance are charged to the Statement of Profit and Loss during the reporting period in which they are incurred.

Depreciation methods, estimated useful lives and residual value

Depreciation is provided on the straight-line method/ written down value method over the useful lives of assets which has been assessed as under the technical advice, taking into account the nature of the asset, the estimated usage of the asset, the operating conditions of the asset, past history of replacement, maintenance support, etc., which are different from those prescribed in Schedule II to the Companies Act, 2013 (Act) except for server and networking (SLM) and furniture and fixtures (WDV) which are same as prescribed in Schedule II to the Act. Estimated useful lives of assets are as follows:

Asset Useful life

(All amounts in ₹ million, unless otherwise stated)

Buildings	43 to 90 years (WDV)
Plant and equipment	09 to 21 years (SLM)
Vehicles	05 to 11 years (WDV)
Office equipment	10 years (SLM)
Computer equipment	06 years (SLM)
over the shorter of the a	d equipment acquired under finance leases is depreciated over the asset's useful life o sset's useful life and the lease term if there is no reasonable certainty that the Compan t the end of the lease term. Leasehold land and assets taken on lease are amortized over
The asset's residual valu period.	ies and useful lives are reviewed and adjusted if appropriate, at the end of the reportin
	ount is written down immediately to its recoverable amount if the asset's carryin ts estimated recoverable amount.
-	on disposals are determined by comparing proceeds with carrying amount. These an nt of Profit and Loss under other income or other expenses respectively.
Intangible assets	
amortisation. Gains or the difference between t	ated at acquisition cost net of tax/ duty credits availed, if any, and net of accumulate losses arising from the retirement or disposal of an intangible asset are determined a he net disposal proceeds and the carrying amount of the asset and recognised as incom- nent of Profit and Loss. Intangible assets are amortized on the straight-line method a
Asset	Useful life
Rights, techniques, prod	cess 7 to 10 years
Computer software	3 years
Trade and other payable	es
financial year which are unless payment is not d	ent liabilities for goods and services provided to the Company prior to the end of unpaid. Trade and other payables are unsecured and are presented as current liabilities ue within operating cycle determined by the Company after the reporting period. The at their fair value and subsequently measured at amortised cost using the effective
Provisions and Conting	ent liabilities
event and it is probable estimate of the amount required to settle the ob and adjusted to reflect	ed when the Company has a present, legal or constructive obligation as a result of a par- e that an outflow of resources will be required to settle the obligation, and a reliab of the obligation can be made. Provisions are determined based on the best estimate obligation at the Balance Sheet date. Provisions are reviewed at each Balance Sheet date current best estimates. Provisions are not recognised for future operating losse is computed as a percentage of sales based on the past trends observed.
obligation arising from occurrence of one or mo obligation that arises f required to settle or a re	re disclosed by way of a note to the financial statements when there is a possib past events, the existence of which will be confirmed only by the occurrence or not ore uncertain future events not wholly within the control of the Company or a present rom past events where it is either not probable that an outflow of resources will be liable estimate of the amount cannot be made.
Employee benefits	
(i) Short-term obligat	



(All amounts are in ₹ million, unless otherwise stated)

Liabilities for wages and salaries, including non-monetary benefits that are expected to be settled wholly within 12 months after the end of the period in which the employees render the related service are recognised in respect of employees' services up to the end of the reporting period and are measured at the amounts expected to be paid when the liabilities are settled. The liabilities are presented as current employee benefit obligations in the balance sheet.

(ii) Other long-term employee benefit obligations

The liabilities for Other long-term employee benefits such as long service award, privileged leave and sick leave are not expected to be settled wholly within 12 months after the end of the period in which the employees render the related service. They are therefore measured as the present value of expected future payments to be made in respect of services provided by employees up to the end of the reporting period using the projected unit credit method. The benefits are discounted using the market yields at the end of the reporting period that have terms approximating to the terms of the related obligation. Remeasurements as a result of experience adjustments and changes in actuarial assumptions are recognised in the Statement of Profit and Loss. The obligations are presented as current liabilities in the balance sheet if the entity does not have an unconditional right to defer settlement for at least twelve months after the reporting period, regardless of when the actual settlement is expected to occur.

(iii) Post-employment obligations

The Company operates the following post-employment schemes:

- a) Defined benefit plans gratuity and superannuation
- (b) Defined contribution plans provident fund
- (a) Defined benefit plans gratuity and superannuation
- (i) Gratuity

The Company provides for gratuity, a defined benefit plan (the "Gratuity Plan") covering eligible employees in accordance with the Payment of Gratuity Act, 1972, as amended from time to time. The Gratuity Plan provides a lump sum payment to vested employees at retirement, death or termination of employment, of an amount based on the respective employee's salary and the tenure of employment.

The liability or asset recognised in the balance sheet in respect of defined benefit gratuity plans is the present value of the defined benefit obligation at the end of the reporting period less the fair value of plan assets. The defined benefit obligation is calculated annually by actuaries using the projected unit credit method.

The present value of the defined benefit obligation is determined by discounting the estimated future cash outflows by reference to market yields at the end of the reporting period on government bonds that have terms approximating to the terms of the related obligation.

The net interest cost is calculated by applying the discount rate to the net balance of the defined benefit obligation and the fair value of plan assets. This cost is included in finance cost in the Statement of Profit and Loss.

Remeasurement gains and losses arising from experience adjustments and changes in actuarial assumptions are recognised in the period in which they occur, directly in other comprehensive income. They are included in retained earnings in the Statement of Changes in Equity and in the Balance Sheet.

Changes in the present value of the defined benefit obligation resulting from plan amendments or curtailments are recognised immediately in the Statement of Profit and Loss as past service cost.

(ii) Superannuation

Superannuation is a benefit to certain employees (depending on the grade / category of the employee and completed years of service) per month for each completed year of service.

(b) Defined Contribution Plans

(All amounts in ₹ million, unless otherwise stated)

	The Company pays provident fund contributions for all employees to publicly administered provident funds as per local regulations. The Company has no further payment obligations once the contributions have been paid. The contributions are accounted for as defined contribution plans and the contributions are recognised as employee benefits expense when they are due.
(v)	Dividends
	The Company recognizes provision for Dividend and the tax thereupon, if any, once the Dividend is approved by the shareholders in the annual general meeting.
(w)	Contributed equity
	Equity shares are classified as equity.
	Incremental costs directly attributable to the issue of new shares are shown in equity as a deduction, net of tax, from the proceeds.
(x)	Earnings per share
	(i) Basic Earnings per share
	Basic earnings per share is calculated by dividing:
	• the net profit for the period attributable to equity shareholders
	• by the weighted average number of equity shares outstanding during the financial year.
	Earnings considered in ascertaining the Company's earnings per share is the net profit for the period after deducting any attributable tax thereto for the period. The weighted average number of equity shares outstanding during the period and for all periods presented is adjusted for events, such as bonus shares, other than the conversion of potential equity shares that have changed the number of equity shares outstanding, without a corresponding change in resources.
	(ii) Diluted Earnings per share
	Diluted earnings per share adjusts the figures used in the determination of basic earnings per share to take into account:
	• the after-income tax effect of interest and other financing costs associated with dilutive potential equity shares, and
	• the weighted average number of additional equity shares that would have been outstanding assuming the conversion of all dilutive potential equity shares.
(y)	Rounding of amounts:
	Amounts disclosed in the financial statements are presented in INR in million rounded off to two decimal places as permitted by Schedule III to the Companies Act, 2013, unless otherwise stated.
2.	Significant accounting judgements, estimates and assumptions
	The preparation of financial statements requires the use of accounting estimates which, by definition, will seldom equal the actual results. Management also needs to exercise judgement in applying the company's accounting policies. Estimates and assumptions are continuously evaluated and are based on historical experience and other factors including expectations of future events that are believed to be reliable and relevant under the circumstances. This note provides an overview of the areas that involved a higher degree of judgement or complexity, and of items which are more likely to be materially adjusted due to estimates and assumptions turning out to be different than those originally assessed. Management believes that the estimates are the most likely outcome of future events. Detailed information about each of these estimates and judgements
	In the process of applying the Company's accounting policies, Management has made the following



(All amounts in ₹ million, unless otherwise stated)

judgements, which have the most significant effect on the amounts recognized in the financial statements:

i. Legal contingencies

The Company has received various orders and notices from tax authorities in respect of direct taxes and indirect taxes. The outcome of these matters may have a material effect on the financial position, results of operations or cash flows. Management regularly analyzes current information about these matters and provides provisions for probable contingent losses including the estimate of legal expense to resolve the matters. In making the decision regarding the need for loss provisions, management considers the degree of probability of an unfavorable outcome and the ability to make a sufficiently reliable estimate of the amount of loss. The filing of a suit or formal assertion of a claim against the Company or the disclosure of any such suit or assertions, does not automatically indicate that a provision of a loss may be appropriate.

ii. Revenue Recognition on Contracts with Customers

Company generate revenue from sale of Pumps, valves and related support services. Company uses judgement with respect to accounting of multiple contracts which need to be combined and considered as single contract. The Company exercises judgement with respect to identifying contracts for which revenue need to be recognised point in time or over a period of time, depending upon when customer consumes the benefit, when the control is passed to customer, whether asset created has an alternative use and whether the Company has right to payment for performance completed till date, either contractually or legally.

iii. Ind AS 116 – Leases

In determining the lease term, management consider all facts and circumstances that create an economic incentive to exercise an extension option or not to exercise a termination option. Extension options (or periods after termination options) are only included in the lease term if the lease is reasonably certain to be extended (or not terminated).

For leases of offices and equipment's, the following factors are normally the most relevant:

- If there are significant penalties to terminate (or not extend), the Company is reasonably certain to extend (or not terminate).
- If any leasehold improvements are expected to have a significant remaining value, the Company is reasonably certain to extend (or not terminate).
- The Company consider other factors including historical lease durations and the costs and business disruption required to replace the leased asset. Most extension options in offices and equipment leases have not been included in the lease liability, because the Company could replace the assets without significant cost or business disruption.

The lease term is reassessed periodically whether an option is actually exercised (or not exercised) or the Company becomes obliged to exercise (or not exercise) it. The assessment of reasonable certainty is only revised if a significant event or a significant change in circumstances occurs, which affects this assessment, and that is within the control of the lessee.

The lease payments are discounted using the interest rate implicit in the lease. If that rate cannot be readily determined, which is generally the case for leases in the Company, the lessee's incremental borrowing rate is used, being the rate that the individual lessee would have to pay to borrow the funds necessary to obtain an asset of similar value to the right-of-use asset in a similar economic environment with similar terms, security and conditions.

#### Estimates and assumptions

The key assumptions concerning the future and other key sources of estimation uncertainty at the reporting date, that have a significant risk of causing a material adjustment to the carrying amounts of assets and liabilities within the next financial year, are described below. The Company based its assumptions and estimates on parameters available when the financial statements were prepared. Existing circumstances and

(All amounts in ₹ million, unless otherwise stated)

assumptions about future developments, however, may change due to market changes or circumstances arising that are beyond the control of the Company. Such changes are reflected in the assumptions when they occur.

#### i. Warranty

The Company generally offers an 18 months warranty for its products, except for certain projects where the warranty offered may be higher to meet specific project requirements. Warranty costs are determined as a percentage of sales based on the past trends of the costs required to be incurred for repairs, replacements, material costs and servicing cost. Management estimates the related closing provision as at Balance Sheet date for future warranty claims based on historical warranty claim information, as well as recent trends that might suggest that past information may differ from future claims. The assumptions made in current period are consistent with those in the prior year. As the time value of money is not considered to be material, warranty provisions are not discounted. Refer note 19 for further information.

ii. Gratuity

The cost of the defined benefit gratuity plan and the present value of the gratuity obligation are determined using actuarial valuation. An actuarial valuation involves making various assumptions that may differ from actual developments in the future. These include the determination of the discount rate, future salary increases, attrition rate, mortality rates and expected return on planned assets. Due to the complexities involved in the valuation and its long-term nature, a defined benefit obligation is highly sensitive to changes in these assumptions. All assumptions are reviewed at the year end. The parameter most subject to change is the discount rate. In determining the appropriate discount rate for plans operated in India, the management considers the interest rates of government bonds in currencies consistent with the currencies of the post-employment benefit obligation. The mortality rate is based on Indian Assured Lives Mortality (2012-14) Ultimate. Those mortality tables tend to change only at interval in response to demographic changes. Future salary increases and gratuity increases are based on expected future inflation rates. For further details about gratuity obligations are given in note 32.

iii. Recoverability of trade receivables

Judgements are required in assessing the recoverability of overdue trade receivables and determining whether a provision against those receivables is required. Factors considered include the credit rating of the counterparty, the amount and timing of anticipated future payments and any possible actions that can be taken to mitigate the risk of non-payment. Refer note 36(A) for further details.

iv. Inventories

An inventory provision is recognized for cases where the realizable value is estimated to be lower than the inventory carrying value. The inventory provision is estimated taking into account various factors, including prevailing sale prices of inventory item and losses associated with obsolete/slow moving/redundant inventory items. The Company has, based on these assessments, made adequate provision in the books.



#### work-in-progress (Refer note (v) below) work-in-progress (Refer note (v) below) 251.00 391.76 391.76 344.90 251.00 Capital 251.00 140.76Capital (93.90) (116.74)335.46 2,907.53 (14.20)6,999.17 2,819.53 5,692.14 504.23 (141.31)265.15) 6,789.91 3,635.40 397.36 (136.18)3,882.38 6,789.91 (126.20)3,882.38 414.00 4,179.64 Total Total equipment equipment 166.39 12.48 10.32)168.55 91.41 12.54 (9.39)94.56 73.99 168.55 8.19 (2.20)174.54 94.56 12.21 (1.94)104.83 Office Office 69.71 Vehicles Vehicles 55.15 (1.85)45.05 11.68 14.22 69.37 57.58 55.15 5.99 69.46 69.37 (1.58)1.16 (12.95)(12.13)49.01 8.57 and fixtures and fixtures Furniture 111.53 Furniture 132.60 109.20 21.078.65 138.37 111.53 10.07118.76133.59 6.56 (7.55)(7.44)132.60 (2.88)(2.84)9.77 19.61 1,577.44 (119.35),720.12 245.42 2,849.30 283.27 (105.93)4,604.08 263.38 (98.17)1,589.57 4,283.45 262.64 4,426.74 116.24)equipment 4,426.74 2,849.30 3,014.51 Plant and equipment Plant and 117.95 771.84 34.19 (2.24)892.53 (2.24)655.42 122.35 (1.53)1,217.80 Buildings 2,021.59 771.84 (1.66)1,129.06 Buildings 1,989.64 ,771.09 220.79 1,989.64 [Refer note (ii) below] [Refer note (ii) below] Leasehold 265.15 (265.15)Leasehold 14.20(14.20)land land Freehold land Freehold 3.01 3.01 3.01 3.01 3.01 3.01land (All amounts are in ₹ million, unless otherwise stated) Accumulated depreciation as at January 1, 2021 Net carrying amount as at December 31, 2020 Net carrying amount as at December 31, 2021 Gross carrying amount as at January 1, 2020 Gross carrying amount as at January 1, 2021 Property, plant and equipment Charge for the year (Refer note 28) Charge for the year (Refer note 28) **Fransferred to Right-of-use assets** Transferred to Right-of-use assets Balance as at December 31, 2020 Balance as at December 31, 2020 Balance as at December 31, 2021 Balance as at December 31, 2021 Accumulated depreciation Additions Disposals Additions Disposals Disposals Disposals 3

# Notes forming part of the financial statements (Contd.)

(All amounts are in ₹ million, unless otherwise stated)

- i. Refer to note 31 (c) for disclosure of contractual commitments for the acquisition of property, plant and equipment.
- ii. Leasehold land mainly pertains to manufacturing plant located at Shirwal. Leasehold land is transferred to Rightof-use asset in accordance with 'Ind AS 116 : Leases' with effect from January 1, 2020 (Refer note 4).
- iii. The Company has reduced the useful life of 'Plant and equipment' of Cast Iron Foundry on the basis of revised business plan effective from November 1, 2020. As a result, the accelerated depreciation of ₹ 18.18 million has been charged to the Statement of Profit and Loss during the year ended December 31, 2021 (December 31, 2020: INR 3.04 million).
- iv. Capital work-in-progress mainly includes building under construction and plant and machinery in the process of installation.
- v. The additions to capital work-in-progress are net after considering the transfers to property, plant and equipment. Gross additions to capital work-in-progress and transfers to property, plant and equipment are as follows:

	Capital work	Capital work-in-progress		
	As at December 31, 2021	As at December 31, 2020		
Opening carrying value	251.00	344.90		
Additions	475.06	408.57		
Transfers to property, plant and equipment	(334.30)	(502.47)		
Closing carrying value	391.76	251.00		

4 Right-of-use assets

	Leasehold land	Buildings	Total
Cost as at January 1, 2020	-	-	-
Transferred from Property, plant and equipment (Refer note 3)	265.15	-	265.15
Addition on account of transition to Ind AS 116 "Leases" (Refer note 3	39) -	12.03	12.03
Additions	-	9.22	9.22
Cost as at December 31, 2020	265.15	21.25	286.40
Accumulated depreciation as at January 1, 2020	-	-	-
Transferred from Property, plant and equipment (Refer note 3)	14.20	-	14.20
Charge for the year (Refer note 28)	2.81	6.47	9.28
Accumulated depreciation as at December 31, 2020	17.01	6.47	23.48
Net carrying value as at December 31, 2020	248.14	14.78	262.92
	Leasehold land	Buildings	Total
Gross carrying amount as at January 1, 2021	265.15	21.25	286.40
Additions	-	22.37	22.37
		(0, 40)	(0, 10)

Additions		22.37	22.37	
Disposals	-	(0.48)	(0.48)	
Balance as at December 31, 2021	265.15	43.14	308.29	
Accumulated depreciation as at January 1, 2021	17.01	6.47	23.48	
Charge for the year (Refer note 28)	2.81	8.79	11.60	
Disposals	-	(0.22)	(0.22)	
Balance as at December 31, 2021	19.82	15.04	34.86	
Net carrying amount as at December 31, 2021	245.33	28.10	273.43	
Details of Leases :				

The Company's leasing arrangements include land and, building for office premises and service stations. Rental contracts for office premises and service stations are typically made for fixed periods of 3 to 15 years, but have extension options.



(All amounts are in ₹ million, unless otherwise stated)

(i) Amount recognised in the Statement of Profit and Loss

	Note	December 31, 2021	December 31, 2020
Interest expense on lease liabilities	27	2.71	1.69
Depreciation on right-of-use assets	28	11.60	9.28
Expenses related to short term leases			
(included in Miscellaneous expenses in Other expenses)	29	1.29	4.79

The total cash outflow for the year ended December 31, 2021 for leases is ₹11.94 million (December 31, 2020: ₹11.99 million).

(ii) Extension and Termination option :

Extension and termination options are included in a number of lease contracts. These terms are used to maximise operational flexibility in terms of managing contracts.

#### 5 Other Intangible assets

	Copyrights, patents and other intellectual property rights, services and operating rights	Computer Software	Total
Gross carrying amount as at January 1, 2020	59.26	87.84	147.10
Additions	-	8.66	8.66
Disposals		(0.71)	(0.71)
Balance as at December 31, 2020	59.26	95.79	155.05
Accumulated Amortisation			
Balance as at January 1, 2020	56.57	74.42	130.99
Charge for the year (Refer note 28)	1.14	9.92	11.06
Disposals	-	(0.71)	(0.71)
Balance as at December 31, 2020	57.71	83.63	141.34
Net carrying amount as at December 31, 2020	1.55	12.16	13.71

	Copyrights, patents and other intellectual property rights, services and operating rights	Computer Software	Total
	1 0 0	0.5.70	155.05
Gross carrying amount as at January 1, 2021	59.26	95.79	155.05
Additions	-	10.25	10.25
Disposals	(59.26)	(0.12)	(59.38)
Balance as at December 31, 2021	-	105.92	105.92
Accumulated Amortisation			
Balance as at January 1, 2021	57.71	83.63	141.34
Charge for the year (Refer note 28)	0.74	9.00	9.74
Disposals	(58.45)	(0.12)	(58.57)
Balance as at December 31, 2021		92.51	92.51
Net carrying amount as at December 31, 2021		13.41	13.41

(All amounts are in ₹ million, unless otherwise stated)

#### 6 (a) Investments

0 (4)	hivesthenes	As at	As at
		December 31, 2021	December 31, 2020
	Investment in subsidiary	0.50	0.50
	Pofran Sales & Agency Ltd 5000 equity		
	shares (December 31, 2020 - 5000 equity shares)		
	of ₹100 each fully paid		
	Investment in associate	62.65	62.65
	KSB MIL Controls Ltd 735,000 equity		
	shares (December 31, 2020 - 735,000 equity shares)		
	of ₹10 each fully paid		
	Investment in equity instruments of other entities	0.40	0.40
	Mula Pravara Electric Co - operative		
	Society Ltd 15,995 equity shares		
	(December 31, 2020 - 15,995 equity shares)		
	of ₹25 each fully paid		
	Total (unquoted investments)	63.55	63.55
	Less : Aggregate amount of provision for		
	impairment in the value of investments	(0.40)	(0.40)
	Total Investments	63.15	63.15
6 (b)	Loans		
	Non-current	As at	As at
		December 31, 2021	December 31, 2020

		December 31, 2021	December 31, 2020
Unsecured, considered good			
Loans to employees		83.57	43.19
Security deposits		38.70	38.08
Unsecured, considered doubtful			
Security deposits		5.30	5.30
		127.57	86.57
Less: Provision for doubtful security deposits		(5.30)	(5.30)
	Total	122.27	81.27
Current		As at	As at
		December 31, 2021	December 31, 2020
Unsecured, considered good			
Loans and advances to employees		27.08	18.73
	Total	27.08	18.73



(All amounts in ₹ million, unless otherwise stated)

7	Trade receivables		
		As at December 31, 2021	As at December 31, 2020
	Trade receivables	2,865.45	2,624.24
	Receivables from related parties (Refer note 33)	312.95	464.71
	Receivables nom related parties (Refer note 55)	3,178.40	3,088.95
	Less: Loss allowance	(253.21)	(254.95)
	Total	2,925.19	2,834.00
	Current portion	2,779.83	2,667.59
	Non-current portion	145.36	166.41
	-		
	Break-up of security details		
		As at	As at
		December 31, 2021	December 31, 2020
	Trade receivables considered good - Unsecured	2,925.19	2,834.00
	Trade receivables - credit impaired	253.21	254.95
		3,178.40	3,088.95
	Less: Loss allowance	(253.21)	(254.95)
	Total	2,925.19	2,834.00
8 (a)	Cash and cash equivalents	A t	A +
0 (4)		As at	As at December 31, 2020
	n 1	December 31, 2021	December 51, 2020
	Balances with banks	06.54	522.06
	In current accounts In EEFC accounts	96.54 184.04	523.06
		284.30	342.39
	Deposits with original maturity of less than three months Cash on hand	284.30 0.51	4.35 0.54
	Total	565.39	870.34
8 (b)	Bank balances other than 8 (a) above		
		As at December 31, 2021	As at December 31, 2020
	<b>D</b> 1	December 51, 2021	December 51, 2020
	Balances with banks Fixed deposits*	2,973.27	3,158.59
	In earmarked accounts	<i></i> , <i>, , , ,</i> ,	0,100.07
	Unpaid dividend accounts	6.38	4.24
	Total	2,979.65	3,162.83
	Iotur	_,,,,,,,,,,	

\*Includes ₹1,137.88 million (December 31, 2020 : ₹462.19 million) held as lien by bank against credit facilities.

#### 9 Other financial assets-current

		As at	As at
		December 31, 2021	December 31, 2020
Interest accrued on deposits with banks		100.28	96.24
Derivative asset		6.61	6.61
	Total	101.24	102.85

#### (All amounts are in ₹ million, unless otherwise stated)

Inventories		
	Asat	Asat
	December 31, 2021	December 31, 2020
Raw materials (includes in transit INR 84.79 million;		
December 31, 2020: ₹194.50 million)	1,052.21	1,093.20
Work-in-progress	2,197.82	1,721.82
Finished goods (includes in transit INR 131.19 million;		
December 31, 2020: ₹140.67 million)	746.42	641.92
Stock-in-trade	163.76	102.65
Stores and spares	62.32	45.05
Loose tools	8.31	4.11
Total	4,230.84	3,608.75

The cost of inventories recognised as an expense during the year is disclosed in Note 23, 24 and 25. The cost of inventories recognised as an expense include write-down of inventories of ₹55.44 million (December 31, 2020: ₹ 166.75 million) and reversal of write-down of inventories of ₹ 46.10 million (December 31, 2020: ₹201.94 million).

#### 11 Other non-current assets

10

		As at	As at
		December 31, 2021	December 31, 2020
Capital advances		12.77	7.19
Advances other than capital advances			
Prepaid expenses		1.54	0.88
Balances with government authorities			
Considered good		200.28	-
Considered doubtful		4.49	7.25
		204.77	7.25
Less: Provision for doubtful balances		(4.49)	(7.25)
		200.28	-
	Total	214.59	8.07
Other current assets			
		As at	As at
		December 31, 2021	December 31, 2020
Prepaid expenses		10.90	12.14
Advances to related parties (Refer note 33)		3.88	0.45
Balances with government authorities - current			
Considered good		141.13	174.80
Considered doubtful		28.65	7.48
		169.78	182.28
Less: Provision for doubtful balances		(28.65)	(7.48)
		141.13	174.80
Others*			
Considered good		362.03	293.64
Considered doubtful		11.59	11.59
		373.62	305.23
Less: Provision for doubtful balances		(11.59)	(11.59)
		362.03	293.64
	Total	517.94	481.03

\*Others include export incentives receivable, advances paid to suppliers which would be subsequently settled against purchases.

12



(All amounts in ₹ million, unless otherwise stated)

#### 13 (a) Deferred tax assets (net)

The balance of deferred tax comprises temporary differences attributable to:

	As at	As at
	December 31, 2021	December 31, 2020
Deferred tax assets		
Provision for compensated absences, gratuity,		
superannuation and long service award	147.33	127.35
Provision for loss allowance and doubtful advances	76.42	72.22
Others (including allowances on payment basis)	79.47	66.11
	303.22	265.68
Deferred tax liabilities		
Impact of difference between income tax depreciation and Ind AS		
depreciation/amortisation	83.26	95.88
Fair value gain on derivative instruments	0.24	1.66
	83.50	97.54
Deferred tax assets (net)	219.72	168.14

Changes in Deferred tax assets/ (liabilities) in Statement of Profit and Loss [credited / (charged) during the year]

	Year Ended December 31, 2021	Year Ended December 31, 2020
Provision for compensated absences, gratuity, superannuation and	1	
long service award	19.98	11.31
Provision for loss allowance and doubtful advances	4.20	21.23
Impact of difference between income tax depreciation and		
Ind AS depreciation/amortisation	12.62	10.53
Fair value of derivative instruments	1.42	(2.06)
Others	13.36	7.89
Total	51.58	48.90

#### 13(b) Income Taxes

The major components of income tax expense for the year ended December 31, 2021 and December 31, 2020 are:

Statement of	Profit	and	Loss
--------------	--------	-----	------

	Year ended	Year ended
	December 31, 2021	December 31, 2020
Current income tax charge		
Current income tax		
- Current tax on profit for the current year	561.03	427.75
- Tax settlement relating to previous years [Refer note (i) below]	-	190.38
- Adjustments for current tax of prior periods	(0.53)	(5.96)
Deferred tax	(53.73)	(36.21)
Total tax expense reported in the Statement of Profit and Loss	506.77	575.96

(All amounts are in ₹ million, unless otherwise stated)

Other comprehensive income	Year ended	Year ended
	December 31, 2021	December 31, 2020
Deferred tax relating to remeasurement of post employment benefit obligations	(2.15)	12.69
Income tax credit to Other comprehensive income	(2.15)	12.69

Movement in income tax liabilities / (assets) (net)

	As at	As at
	December 31, 2021	December 31, 2020
Opening balance	58.74	(142.11)
Add : Current tax payable (including tax for prior period)	560.50	612.17
Less: Taxes paid (including tax paid for prior period)	(762.58)	(411.32)
Closing balance [payable/ (receivable)]	(143.34)	58.74
Assets for current tax (net)	(160.98)	(125.64)
Current tax liabilities (net)	17.64	184.38

Reconciliation of tax expense and accounting profit multiplied by statutory income tax rate :

	Year ended December 31, 2021	Year ended December 31, 2020
Accounting profit before tax	1,972.79	1,549.34
Tax at statutory income tax rate of 25.17% (2020: 25.17%)	496.55	389.97
Tax effect of amounts which are not deductible (taxable)		
in calculating taxable income		
- Donations	6.66	2.55
- Other items	4.09	(0.98)
Tax settlement relating to previous years [Refer note (i) below]	-	190.38
Adjustments for current-tax of prior periods	(0.53)	(5.96)
Income tax expense	506.77	575.96

(i) The Government of India has introduced 'Direct Tax Vivad Se Vishwas Act, 2020' which allows the assesses to settle the ongoing Income-tax litigations at various Adjudicating authorities. In this regard, the Company found it commercially expedient to put an end to continuous prolonged litigation and to get complete waiver of interest liability and immunity from penalty. Accordingly, the Company filed an application with the Income-tax authorities to avail the option as given under the said Act and to settle all the ongoing Income-tax litigations at various Adjudicating authorities pertaining to Assessment years from 2009-10 to 2016-17. The said application has been accepted by the Income-tax authorities. In the year ended December 31, 2021, the Company has paid ₹ 113.94 million towards the settlement of disputed Income-tax liability of ₹ 198.89 million, after adjusting of the refunds due, to the extent of ₹ 84.95 million. In this regard, the Company had recognized the provision of ₹ 190.38 million in the year ended December 31, 2020 in addition to the existing provision of INR 8.51 million.



(All amounts in ₹ million, unless otherwise stated)

#### 14 (a) Equity share capital

Equity share capital	As at	As at
Decemb	er 31, 2021	December 31, 2020
Authorised equity share capital:		
40,000,000 (December 31, 2020: 4,00,00,000)		
Equity shares of ₹10 each	400.00	400.00
Total	400.00	400.00
Issued, subscribed and paid up :		
34,807,844 (December 31, 2020: 3,48,07,844)		
Equity shares of ₹10 each	348.08	348.08
Total	348.08	348.08
(i) Reconciliation of number of equity shares	<b>A</b> .	<b>A</b>
	As at	Asat
Decemb	er 31, 2021	December 31, 2020
Shares outstanding at the beginning		
and end of the year 3	,48,07,844	3,48,07,844

#### (ii) Rights, preferences and restrictions attached to equity shares

The company has only one class of shares referred to as equity shares having a face value of  $\mathbf{R}$  10 per share. Each equity shareholder is entitled to one vote per share. The dividend proposed by the Board of Directors is subject to approval of the shareholders in the ensuing Annual General Meeting except in case of interim dividend. In the event of liquidation of the Company, the equity shareholders will be entitled to receive any of the remaining assets of the Company, after distribution of all preferential amounts. The distribution will be in proportion to the number of equity shares held by the shareholders.

(iii) Shares held by Ultimate Holding Company/ Holding Company and/ or their Subsidiaries/ Associates.

	As at	As at
	December 31, 2021	December 31, 2020
Canadian Kay Pump Ltd. (Holding Company)	1,41,10,848	1,41,10,848

(iv) Details of equity shares held by shareholders holding more than 5% of the aggregate equity shares in the Company

Name of the shareholder	As at December 31, 2021		As at December 31, 2020	
	% holding	No. of shares	% holding	No. of shares
Canadian Kay Pump Ltd.	40.54%	1,41,10,848	40.54%	1,41,10,848
The Industrial & Prudential Investment Co. Ltd.	20.80%	72,40,000	20.51%	71,40,000

(v) There were neither shares bought back nor allotted either as fully paid bonus shares or under any contract without payment being received in cash, during the five years immediately preceding December 31, 2021.

(All amounts are in ₹ million, unless otherwise stated)

#### 14 (b) Other equity

(i) Retained earnings

	As at	As at
	December 31, 2021	December 31, 2020
Opening balance	7,027.71	6,370.53
Profit for the year	1,466.02	973.38
	8,493.73	7,343.91
Less: Dividend paid	(295.87)	(278.46)
Items of other comprehensive income recognised		
directly in retained earnings		
Remeasurement of post-employment benefit obligations		
(net of tax)	6.39	(37.74)
Closing Balance	8,204.25	7,027.71
Total Retained earnings	8,204.25	7,027.71

(ii) Other reserves		
	As at	As at
	December 31, 2021	December 31, 2020
Capital reserve [Refer note (i)]	0.09	0.09
Capital redemption reserve [Refer note (i) below]	0.10	0.10
Securities premium [Refer note (i) below]	3.20	3.20
General reserve [Refer note (ii) below]	1,085.08	1,085.08
Amalgamation reserve [Refer note (i) below]	0.06	0.06
Total Other reserves	1,088.53	1,088.53
Total Other equity	9,292.78	8,116.24

Nature and purpose of Other reserves:

i These reserves pertain to reserve arising on amalgamations in the past, which is required to be statutorily maintained and cannot be distributed to the shareholders.

ii This reserve represents amounts transferred from retained earnings in earlier years as per the requirements of the erstwhile Companies Act, 1956. The reserve is a free reserve.

#### 15 Lease liabilities

	As at	As at
	December 31, 2021	December 31, 2020
Non-current lease liabilities	20.34	8.98
Current lease liabilities	9.55	6.76
Total	29.89	15.74



(All amounts are in ₹ million, unless otherwise stated)

#### 16 Borrowings - Current

		Asat	As at
		December 31, 2021	December 31, 2020
Working capital facilities from ba	nks (unsecured)		600.00
	Total	-	600.00
Terms of repayment for borrow	ings		
Particulars	Terms of repayment	As at	As at
		December 31, 2021	December 31, 2020
Working capital facilities from	Repayable within six	-	600.00
banks (unsecured) [Refer note	months at average interest		
(i) below]	rate 4.50% - 5.50 % p.a.		
	Total		600.00

(i) The amount pertains to Export packing credit of ₹ Nil (December 31, 2020: ₹ 600 million). Export packing credit was obtained by the Company at a rate of interest ranging from 1.50% to 2.50% p.a repayable within six months from the date of drawdown after considering benefit of interest equalisation of 3% p.a.

Net debt reconciliation

This section sets out an analysis of net debt and the movements in net debt for each of the periods presented.

	As at December 31, 2021	As at December 31, 2020
Cash and bank balance		
Cash and cash equivalents [Refer note 8 (a)	565.39	870.34
Other bank balance* [Refer note 8 (b)]	2,973.27	3,158.59
Borrowings		
Current borrowings		(600.00)
Net cash and bank balance	3,538.66	3,428.93

\*Other bank balance consists of fixed deposits which are considered as short term, highly liquid investments that are readily convertible into known amounts of cash and which are subject to an insignificant risk of changes in value.

The amount of net cash and bank balance considering the amount of lease liability of ₹29.89 million (December 31, 2020: ₹15.74 million) is ₹3,508.77 million (December 31, 2020: ₹3,413.19 million)

Net debt reconciliation - Current borrowings

	As at	As at
	December 31, 2021	December 31, 2020
Nebt debt at the beginning of the year	600.00	600.00
Cash Inflow/(Outflow)	(600.00)	-
Interest on borrowings	32.55	16.31
Interest paid on borrowings	(32.55)	(16.31)
Nebt debt at the end of the year	-	600.00

(All amounts in ₹ million, unless otherwise stated)

#### 17 Trade payables

Asat	As at
December 31, 2021	December 31, 2020
212.05	24.78
212.05	24.78
718.16	610.30
1,861.29	1,992.48
2,579.45	2,602.78
2,791.50	2,627.56
	December 31, 2021 212.05 212.05 718.16 1,861.29 2,579.45

Details of dues to micro and small enterprises as defined under the MSMED Act, 2006

The Company has certain dues to suppliers registered under Micro, Small and Medium Enterprises Development Act, 2006 ('MSMED Act'). The information as required to be disclosed under MSMED Act has been determined to the extent such parties have been identified on the basis of information available with the Company.

Sr. No.	Particulars	December 31, 2021	December 31, 2020
a)	i) The principal amount remaining unpaid to any	200.67	22.65
	supplier as at the year end		
	ii) The interest due remaining unpaid to any supplier	0.21	0.12
	as at the year end		
b)	The amount of interest paid under MSMED Act, 2006	-	6.85
	along with the amounts of the payment made to the		
	supplier beyond the appointed day during the year		
c)	The amount of interest due and payable for the period	9.04	2.01
	of delay in making payment (which has been paid but		
	beyond the appointed day during the year) but without		
	adding the interest specified under the MSMED Act, 20	06	
d)	The amount of interest accrued and remaining unpaid	11.38	2.13
	as at the year end		
e)	The amount of further interest due and payable even in	-	-
	the succeeding years, until such date when the interest		
	dues as above are actually paid to the small enterprise,		
	for the purpose of disallowance of a deductible		
	expenditure under Section 23 of the MSMED Act, 2006	6	
Other fir	ancial liabilities-current		
		As at	As at
		December 31, 2021	December 31, 2020
Security of	leposits	114.33	101.13
Unclaime	ed dividend	6.38	4.24
Payable f	or purchase of property, plant and equipment	189.86	80.00
Dealer in	centive schemes	392.46	316.11
Payable t	o employees	121.12	165.91
Other fin	ancial liabilities	3.00	-
	Total	827.15	667.39

18



(All amounts are in ₹ million, unless otherwise stated)

19(a) Provisions Non-current

	As at	As at
	December 31, 2021	December 31, 2020
Provision for employee benefits (Refer note 32)	482.60	427.27
Provision for warranty [Refer note (ii) below]	34.07	26.24
Total	516.67	453.51

#### 19(b) Provisions - Current

	As at	As at
	December 31, 2021	December 31, 2020
Provision for employee benefits [Refer note (i) below]	281.55	259.61
Provision for warranty [Refer note (ii) below]	119.54	95.49
Provision for litigations / contingencies [Refer note (iii) below]	139.66	138.22
Total	540.75	493.32

#### Notes:

- (i) Includes provision for employee bonus and incentives. For details of gratuity, superannuation, compensated absences and long service award, refer note 32.
- (ii) The Company offers warranty for its products. Provision for warranty is computed as a percentage of sales based on the past trends observed. The time value of money is considered to be not material and hence the provisions are not discounted. It is expected that this expenditure will be incurred over the contractual warranty period.
- (iii) Provision is towards contingencies in respect of disputed claims against the Company, the quantum of outflow and timing of which is presently unascertainable.

Movement in provisions

Novement in provisions	Provision for warranty	Provision for litigations /
	110vision for warranty	contingencies
As at January 1, 2020		contingencies
As at January 1, 2020	00.04	144.42
Balance at the beginning	88.36	166.62
Charged to the Statement of Profit and Loss		
Provision recognised (net of reversal)	71.10	(28.40)
Amounts used during the year	(37.73)	-
As at December 31, 2020	121.73	138.22
	Provision for warranty	Provision for litigations/
	Provision for warranty	Provision for litigations / contingencies
As at January 1, 2021	Provision for warranty	
As at January 1, 2021 Balance at the beginning	Provision for warranty 121.73	
		contingencies
Balance at the beginning		contingencies
Balance at the beginning Charged to the Statement of Profit and Loss	121.73	contingencies 138.22
Balance at the beginning Charged to the Statement of Profit and Loss Provision recognised (net of reversal)	121.73 34.80	contingencies 138.22 1.80

(All amounts are in ₹ million, unless otherwise stated)

#### 20 Other current liabilities

	As at	As at
	December 31, 2021	December 31, 2020
Statutory dues payable	25.75	59.39
Advances from customers*	1,235.96	1,394.35
Total	1,261.71	1,453.74
*Movement in Advance from customers during the year		
	As at	As at
	December 31, 2021	December 31, 2020
Opening balance	1,394.35	1,401.12
Add : Advances received during the year	744.15	953.20
Less: Revenue recognized during the year	(902.54)	(959.97)
Closing balance	1,235.96	1,394.35
21 Revenue from operations	Year ended	Year ended
	December 31, 2021	December 31, 2020
Revenue from contracts with customers	December 51,2021	December 51, 2020
Sale of products	14,660.14	11,873.01
Sale of services	150.44	109.10
	14,810.58	11,982.11
Other operating revenue		
Sale of scrap	54.19	27.93
Export incentives	108.14	71.11
	162.33	99.04
Revenue from operations	14,972.91	12,081.15

#### Notes:

(i) Disaggregated revenue information

The table below presents disaggregated revenue from contracts with customers for the year ended December 31, 2021 and December 31, 2020. The Company believes that this disaggregation best depicts how the nature, amount, timing and uncertainty of revenues and cash flows are affected by industry, market and other economic factors.

	Year ended	Year ended
	December 31, 2021	December 31, 2020
Within India	11,785.04	9,608.81
Outside India	3,025.54	2,373.30
Revenue from contracts with customers	14,810.58	11,982.11



(All amounts are in ₹ million, unless otherwise stated)

	Year ended December 31, 2021	Year ended December 31, 2020
Pumps	12,474.16	9,999.65
Valves	2,336.42	1,982.46
Revenue from contracts with customers	14,810.58	11,982.11

#### (ii) Reconciliation of revenue recognized with contract price :

(ii) Reconcination of revenue recognized with contract price	•	
	Year ended	Year ended
	December 31, 2021	December 31, 2020
Contract price	15,244.25	12,332.22
Adjustments for: Discounts, incentives, liquidated damages,		
price reductions	(433.67)	(350.11)
Revenue from contracts with customers	14,810.58	11,982.11

#### 22 Other income

	Year ended	Year ended
	December 31, 2021	December 31, 2020
Interest income		
- Interest income from financials assets measured at amortise	ed cost 179.73	165.83
- Others	16.03	26.89
Dividend income from associate	26.83	32.71
Sundry credit balances and provisions no longer required, writte	n back 3.77	21.05
Net gain on foreign currency transactions and translations	83.82	32.72
Fair value gain in derivative financial instruments	-	8.20
Miscellaneous income	53.59	35.59
Total	363.77	322.99

#### 23 Cost of materials consumed

	Year ended	Year ended
	December 31, 2021	December 31, 2020
Opening stock of raw materials	1,093.20	1,012.48
Add: Purchases	7,171.56	5,593.38
Less: Closing stock of raw materials	1,052.21	1,093.20
Total	7,212.55	5,512.66

#### 24 Purchases of stock-in-trade

		Year ended	Year ended
		December 31, 2021	December 31, 2020
Purchases of stock-in-trade		1,353.31	970.63
	Total	1,353.31	970.63

(All amounts in ₹ million, unless otherwise stated)

#### 25 Changes in inventories of finished goods, work-in-progress and stock-in-trade

	Year ended	Year ended
	December 31, 2021	December 31, 2020
Opening inventory		
- Finished goods	641.92	544.92
- Work-in-progress	1,721.82	1,523.95
- Stock-in-trade	102.65	119.41
	2,466.39	2,188.28
Less: Closing inventory		
- Finished goods	746.42	641.92
- Work-in-progress	2,197.82	1,721.82
- Stock-in-trade	163.76	102.65
	3,108.00	2,466.39
Net change in inventories	(641.61)	(278.11)

#### 26 Employee benefit expense

	Year ended	Year ended
	December 31, 2021	December 31, 2020
Salaries and wages	1,892.66	1,655.09
Contributions to provident and other funds	131.41	110.01
Staff welfare expenses	129.68	97.33
Total	2,153.75	1,862.43

#### 27 Finance costs

	Year ended December 31, 2021	Year ended December 31, 2020
Interest on borrowings	32.55	16.31
Interest expense on lease liabilities (Refer note 4)	2.71	1.69
Net interest expense on defined benefit obligations	15.14	15.94
(Refer note 32)		
Total	50.40	33.94

#### 28 Depreciation and amortisation expense

Year ended	Year ended
December 31, 2021	December 31, 2020
414.00	397.36
11.60	9.28
9.74	11.06
435.34	417.70
	December 31, 2021 414.00 11.60 9.74



(All amounts are in ₹ million, unless otherwise stated)

29 Other expenses

	Year ended	Year ended
Dece	mber 31, 2021	December 31, 2020
Processing and machining charges	680.00	502.69
Stores consumed	285.85	168.40
Tools consumed	73.60	50.85
Water, power and fuel	215.01	179.67
Rates and taxes	35.69	8.82
Insurance	31.54	22.9
Repairs and maintenance		
- Buildings	53.31	11.8
- Machinery	55.80	20.0
- Others	54.76	52.5
Travelling and conveyance	48.89	34.6
Packing and forwarding charges	321.84	295.8
(Net of recoveries - ₹27.20 million; December 31, 2020 - ₹17.65 millio	on)	
Export selling agents	40.26	32.7
Other selling agents	11.48	11.9
Group service charges	-	36.0
Royalty charges	216.82	165.5
Expenditure on Corporate Social Responsibility [Refer note (i) below]	26.46	22.7
Fair value losses in derivative financial instruments	5.64	
Legal and professional fees [Refer note (ii) below]	29.97	31.6
Net loss on disposal of property, plant and equipment	3.69	8.4
Other computer services	147.82	114.3
Advertisements, catalogues, other advertising	9.26	63.0
Miscellaneous expenses	452.46	501.0
Total	2,800.15	2,335.5

#### (i) Expenditure on Corporate Social Responsibility

Contribution to KSB Care Charitable Trust		26.46	10.75
Expenditure towards other CSR activities			11.96
	Total	26.46	22.71
Gross amount required to be spent by the		26.46	22.68
Company during the year			
Amount spent during the year on :		In cas	sh
		December 31, 2021	December 31, 2020
a. Construction / acquisition of any asset		-	-
<ul><li>a. Construction / acquisition of any asset</li><li>b. On purposes other than (a) above</li></ul>		- 26.46	- 22.71

December 31, 2021

December 31, 2020

(All amounts are in ₹ million, unless otherwise stated)

#### (ii) Payment to auditors (included in legal and professional fees)

	Year ended	Year ended
	December 31, 2021	December 31, 2020
As auditor	2.81	1.75
Audit fee (Including limited review and audit of		
consolidated financial statements)		
In other capacities		
Tax audit fee	-	0.30
In Other Capacities		
Accounts for tax purposes	-	0.45
Fees for other services	0.90	2.45
Reimbursement of expenses	0.06	0.34
Total	3.77	5.29

#### 30 Earnings per equity share

	Year ended	Year ended
	December 31, 2021	December 31, 2020
Profit for the year attributable to the equity	1,466.02	973.38
shareholders of the Company		
Weighted average number of equity shares	3,48,07,844	3,48,07,844
Basic and Diluted Earnings per share (in $\mathbf{R}$ )	42.12	27.96

#### 31 Contingencies and commitments

a) Contingent liabilities	Year ended	Year ended
	December 31, 2021	December 31, 2020
Claims against the Company not acknowledged as debts	83.51	68.93
Income tax matters in dispute pending at various stages of appeal	3.21	3.21
Excise and Service tax matters	1,097.93	501.47
Total	1,184.65	573.61

b) The Indian Parliament has approved the Code on Social Security, 2020 which would impact the contributions by the Company towards Provident Fund and Gratuity. The draft rules for the Code on Social Security, 2020 have been released by the Ministry of Labour and Employment on November 13, 2020. The Company is in the process of assessing the additional impact on Provident Fund contributions and on Gratuity liability contributions and will complete their evaluation and give appropriate impact in the financial statements in the period in which the rules are notified become effective.

#### c) Capital commitments

Estimated amount of contracts remaining to be executed on capital account (net of advances) and not provided for is ₹173.66 million (December 31, 2020 ₹61.92 million)



(All amounts are in ₹ million, unless otherwise stated)

#### 32 Employee benefit obligations

Compensated absences (Refer note B)262.30253.5
Non-current 225.90 220.8
Current 36.40 32.7
Long service award (Refer note C) 50.74
Non-current 36.05
Current 14.69
Gratuity (Refer note D) 248.21 222.6
Non-current 199.60 179.6
Current 48.61 43.0
Superannuation (Refer note E)24.1429.8
Non-current 21.05 26.8
Current 3.09 3.0

#### A Defined contribution plan

Contributions are made to provident fund at a fixed percentage of employee's salary as per the regulations. The contributions are made to registered provident fund administered by the government. The obligation of the Company is limited to the amount contributed and it has no further contractual nor any constructive obligation. The expense recognised during the year towards contribution to provident fund is ₹ 82.60 million (December 31, 2020 - ₹69.24 million).

#### B Compensated absences

The leave obligations cover the Company's liability for privilege leave and sick leave. The amount of provision made during the year is 242.61 million (December 31, 2020 -  $\Huge{2}50.14$  million). The Company does not have an unconditional right to defer settlement for any of these obligations. However, based on past experience, the Company does not expect all employees to take the full amount of accrued leave or require payment within twelve months and accordingly, amounts have been classified as current and non-current.

C Long service award

The Company award all the employees who complete 25 years of service in the Company and the Workmen employees who complete 20 or more years of service in the Company but unable to complete 25 years due to superannuation. The amount of provision made during the year is ₹ 50.74 million (December 31, 2020 - ₹ Nil).

#### Significant estimates

The significant actuarial assumptions were as follows :

	As at
	December 31, 2021
Discount rate	6.35%
Gold Inflation rate	5.00%
Attrition rate	7.00%

D Gratuity

The Company provides for gratuity for employees in India as per the Payment of Gratuity Act, 1972. Employees who are in continuous service for a period of 5 years are eligible for gratuity. The amount of gratuity payable on retirement/termination is the employee's last drawn basic salary per month computed proportionately for 15 days to one month's salary multiplied for the number of years of service. The gratuity plan is a funded plan.

(I) The amounts recognised in balance sheet and movements in the net benefit obligation over the year are as

(All amounts are in  $\mathcal{F}$  million, unless otherwise stated)

follows:

	Present value of obligation	Fair value of plan assets	Net amount
January 1, 2020	661.36	(461.92)	199.44
Current service cost	38.43	-	38.43
Interest expense/(income)	47.06	(32.87)	14.19
Total amount recognised in Statement of Profit and Loss	85.49	(32.87)	52.62
Return on plan assets	-	3.89	3.89
(Gain)/loss from experience changes	(2.41)	-	(2.41)
(Gain)/loss from change in financial assumptions	47.16	-	47.16
Total amount recognised in Other Comprehensive Income	44.75	3.89	48.64
Employer contributions	-	(43.03)	(43.03)
Benefits paid	(35.02)	-	(35.02)
December 31, 2020	756.58	(533.93)	222.65

Particulars	Present value of obligation	Fair value of plan assets	Net amount
January 1, 2021	756.58	(533.93)	222.65
Current service cost	46.94	-	46.94
Interest expense/(income)	45.36	(32.01)	13.35
Total amount recognised in Statement of Profit and Loss	92.30	(32.01)	60.29
Return on plan assets	-	(2.66)	(2.66)
(Gain)/loss from experience changes	12.90	-	12.90
(Gain)/loss from change in financial assumptions	(16.35)		(16.35)
Total amount recognised in Other Comprehensive Income	(3.45)	(2.66)	(6.11)
Employer contributions	-	(3.15)	(3.15)
Benefits paid	(48.61)	23.14	(25.47)
December 31, 2021	796.82	(548.61)	248.21

#### (II) The net liability disclosed above relates to funded plans are as follows :

	As at	As at
	December 31, 2021	December 31, 2020
Present value of funded obligation	796.82	756.58
Fair value of plan assets	(548.61)	(533.93)
Deficit	248.21	222.65

#### (III) Significant estimates

The significant actuarial assumptions were as follows :

	As at	As at
	December 31, 2021	December 31, 2020
Discount rate	6.35%	6.00%
Salary growth rate	7.50%	7.50%
Attrition rate	7.00%	7.00%



(All amounts are in ₹ million, unless otherwise stated)

(IV) Sensitivity of actuarial assumptions

The sensitivity of defined benefit obligation to changes in the weighted principal assumptions is:

Assumption	Impact on defined benefit obligation	
	[Increase/(Decrease)]	
	As at	Asat
	December 31, 2021	December 31, 2020
Discount rate		
1 % increase	(43.68)	(43.12)
1 % decrease	48.44	47.85
Future salary increase		
1 % increase	51.53	50.39
1 % decrease	(47.78)	(46.74)
Attrition rate		
1 % increase	(4.80)	(3.89)
1 % decrease	3.57	5.23

The above sensitivity analysis have been determined based on reasonable possible changes of the respective assumptions occurring at the end of the year and may not be representative of the actual change. It is based on a change in the key assumption while holding all other assumptions constant. When calculating the sensitivity to the assumption, the same method is used to calculate the liability recognised in the Balance Sheet. The methods and types of assumptions used in preparing the sensitivity analysis did not change compared to the previous year.

Projected benefits payable from the fund in future years from the date of reporting:

		As at	As at
		December 31, 2021	December 31, 2020
Upto 1 year		90.57	66.66
Between 2 to 5 years		348.84	331.22
Between 6 to 10 years		427.45	405.60
More than 10 years		357.13	342.12
	Total	1,223.99	1,145.60

The weighted average duration of the defined benefit obligation is 6 years. (December 31, 2020: 6 years)

(V) The major categories of plan assets are as follows:

As at	As at
December 31, 2021	December 31, 2020
Funds managed by insurer 100%	100%

#### E Superannuation

The Company provides for superannuation for employees qualifying specified eligibility criteria. The amount of superannuation payable on retirement/termination is computed on the basis of employee's category and number of years of service. The superannuation plan is a funded plan.

(All amounts are in  $\mathbb{R}$  million, unless otherwise stated)

(I) The amounts recognised in balance sheet and movements in the net benefit obligation over the year are as follows:

	Present value of obligation	Fair value of plan assets	Net amount
January 1, 2020	29.21	(4.57)	24.64
Current service cost	1.65	-	1.65
Interest expense/(income)	2.08	(0.33)	1.75
Total amount recognised in Statement Profit or Loss	3.73	(0.33)	3.40
Return on plan assets	-	(0.07)	(0.07)
(Gain)/loss from experience changes	0.36	-	0.36
(Gain)/loss from change in financial assumptions	1.50	-	1.50
Total amount recognised in Other Comprehensive	1.86	(0.07)	1.79
Income			
Employer contributions	-	-	-
Benefits paid	(2.46)	2.46	-
December 31, 2020	32.34	(2.51)	29.83
	Present value of obligation	Fair value of plan assets	Net amount

	of obligation	plan assets	
January 1, 2021	32.34	(2.51)	29.83
Current service cost	1.75	-	1.75
Interest expense/(income)	1.94	(0.15)	1.79
Total amount recognised in Statement Profit or Loss	3.69	(0.15)	3.54
Return on plan assets	-	(0.02)	(0.02)
(Gain)/loss from experience changes	(1.94)	-	(1.94)
(Gain)/loss from change in financial assumptions	(0.47)	-	(0.47)
Total amount recognised in Other Comprehensive	(2.41)	(0.02)	(2.43)
Income			
Employer contributions	-	(6.80)	(6.80)
Benefits paid	(3.26)	3.26	-
December 31, 2021	30.36	(6.22)	24.14

(II) The net liability disclosed above relates to funded plans are as follows:

	As at	As at
	December 31, 2021	December 31, 2020
Present value of funded obligation	30.36	32.34
Fair value of plan assets	(6.22)	(2.51)
Deficit	24.14	29.83

(III) Significant estimates

The significant actuarial assumptions were as follows:

As at	As at
December 31, 2021	December 31, 2020
Discount rate 6.35%	6.00%
Attrition rate 7.00%	7.00%



(All amounts are in ₹ million, unless otherwise stated)

(IV) Sensitivity of actuarial assumptions

The sensitivity of defined benefit obligation to changes in the weighted principal assumptions is:.

Assumption	Impact on defined benefit obligation [Increase/Decrease]	
	As at	As at
	December 31, 2021	December 31, 2020
Discount rate		
1 % increase	(1.28)	(1.37)
1 % decrease	1.39	1.48
Attrition rate		
1 % increase	(0.26)	(0.28)
1 % decrease	0.33	0.34

"The above sensitivity analysis have been determined based on reasonable possible changes of the respective assumptions occurring at the end of the year and may not be representative of the actual change. It is based on a change in the key assumption while holding all other assumptions constant. When calculating the sensitivity to the assumption, the same method is used to calculate the liability recognised in the Balance Sheet. The methods and types of assumptions used in preparing the sensitivity analysis did not change compared to the previous year."

Projected benefits payable from the fund in future years:

	Asat	As at
	December 31, 2021	December 31, 2020
Upto 1 year	9.31	5.51
Between 2 to 5 years	14.70	19.43
Between 6 to 10 years	11.12	12.41
More than 10 years	6.56	6.16
Tot	al 41.69	43.51

The weighted average duration of the defined benefit obligation is 4 years. (December 31, 2020: 4 years)

(V) The major categories of plan assets are as follows:

	As at	As at
	December 31, 2021	December 31, 2020
Funds managed by insurer	100%	100%

Risk exposure for the above plans

Through its defined benefit plan, the Company is exposed to a number of risks, the most significant of which are detailed below:

#### (i) Asset-liability mismatch risk

Risk which arises if there is a mismatch in the duration of the assets relative to the liabilities. In managing the plan assets, Board of Trustees reviews and manages these risks associated with the funded plan. Each year, the Board of Trustees reviews the level of funding in the gratuity plan. Such a review includes asset - liability matching strategy and investment risk management policy (which includes contributing to plans that invest in risk averse markets). The Board of Trustees aim to keep annual contributions relatively stable at a level such that no plan deficits (based on valuation performed) will arise.

(ii) Asset volatility

All plan assets are maintained in a trust fund managed by a public sector insurer i.e., LIC of India. LIC has a sovereign guarantee and has been providing consistent and competitive returns over the years. The Company has opted for a traditional fund wherein all assets are invested primarily in risk averse markets. The Company has no control over the management of funds but this option provides a high level of safety for the total corpus. A single account is maintained for both the investment and claim settlement and hence, 100% liquidity is ensured. Also, interest rate and inflation risk are taken care of.

(iii) Discount rate risk

The present value of the defined benefit obligation is calculated using discount rate based on Government bonds. The decrease in the bond yield will increase the defined benefit obligation, however the same will be partially offset by an increase in value of plan assets.

(iv) Future salary escalation risk

The present value of the defined benefit obligation is calculated by reference to the future salaries of plan participants. As such, an increase in salary of the plan participants will increase the defined benefit obligation.

#### 33 Disclosure pursuant to Ind AS 24 'Related Party Disclosures':

A Name of the related parties and nature of relationship

a.	Ultimate Parent Entity / Ultimate Controlling Party
	KSB Stiftung and Kuborth Stiftungs GmbH
b.	Parent Entities
	Canadian Kay Pump Ltd. (Direct parent)
	KSB SE & Co. KGaA (previously KSB AG) (next most senior parent that produces Consolidated Financials for public use)
с.	Subsidiary
	Pofran Sales and Agency Limited
d.	Associate
	KSB MIL Controls Limited (previously MIL Controls Limited)
e.	Other Related Parties with whom transactions have taken place during the year:
	Fellow Subsidiaries:
	1 KSB S.A.S France
	2 KSB Inc., USA
	3 KSB Pumps and Valves Pty Ltd South Africa
	4 KSB Australia Pty Limited
	5 KSB Chile S.A.
	6 KSB Singapore (Asia Pacific) PTE Ltd.
	7 KSB Limited, Hongkong
	8 KSB Pumps Co.Ltd., Thailand
	9 P.T. KSB., Indonesia
	10 KSB Taiwan Co. Ltd.
	11 KSB Ltd, Tokyo



(All amounts are in ₹ million, unless otherwise stated)

33 A. Name of the related parties and nature of relationship (Contd.)

 	c related parties and nature of relationship (Contd.)
12	KSB Brazil LtdA.
13	KSB Korea Limited
14	KSB de Mexico S.A. de C.V.
15	KSB Nederland B.V.
16	DP Industries B.V., Netherland
17	KSB Pumps Arabia Ltd.
18	KSB Limited United Kingdom
19	KSB Italia S.p.A., Italy
20	KSB Pompa Armatur Sanayi ve Ticaret AS Turkey
21	KSB Shanghai Pump Co. Ltd., China
22	Dalian KSB AMRI Valves Co., Ltd.
23	KSB Finland Oy
24	KSB Pumps Company Limited, Pakistan
25	KSB ITUR S.A., Spain
26	KSB Tech Pvt. Ltd., India
27	GIW Industries Inc., USA
28	KSB Middle East FZE, Dubai
29	KSB Service LLC, UAE
30	KSB Polska Sp. z o.o, Poland
31	KSB Bombas e Válvulas, SA
32	KSB Malaysia Pumps & Valves Sdn. Bhd.
33	KSB Finanz S.A., Luxembourg
34	KSB Sverige Aktiebolag
35	KSB Pompes ET Robintteries Sarl, Morocco
36	KSB Service GmbH, Germany
37	KSB New Zealand
38	KSB OOO, Russia
39	KSB Vietnam Company Ltd.
40	KSB Philippines
41	KSB Colombia SAS
42	KSB Valves (Changzhou) Co.,Ltd., China
43	SISTO Armaturen S.A., Luxembourg
44	Shanghai Electric KSB Nuclear Pumps and Valves Co. Ltd., China
45	PT. KSB Sales Indonesia
46	KSB Zambia Limited
47	KSB Pumps and Valves L.t.d., Slovenia
48	KSB Pumps and Valves Limited, Kenya

(All amounts are in ₹ million, unless otherwise stated)

33 A. Name of the related parties and nature of relationship (Contd.)

	49	Pumpen-Service Bentz GmbH
	50	KSB Pump & Valve Technology service
	51	KSB (Schweiz) AG
	52	KSB Peru S.A.
	53	KSB Belgium S.A.
	54	KSB Algérie Eurl
f.	Key	Management Personnel:
	1	Mr. Rajeev Jain
	2	Mr. Gaurav Swarup
	3	Mr. D. N. Damania
	4	Mr. Pradip Shah
	5	Dr. Stephan Bross
	6	Mr. V. K. Vishwanathan
	7	Dr. Matthias Schmitz
	8	Ms. Sharmila Roy Chowdhury
g.	Indi	viduals having significant influence over the enterprise
	1	Mr. Gaurav Swarup
h.	Rela	atives of individuals having significant influence over the enterprise
	1	Mrs. Gyan M Swarup
	2	Mr. Vikram Swarup and Mr. Gaurav Swarup (HUF)
	3	Mr. Vikram Swarup
	4	Mrs. Bindu Swarup
	5	Mrs. Parul Swarup
i.		erprises over which individuals having significant influence over the reporting enterprise exercise ificant influence
	1	The Industrial & Prudential Investment Co. Ltd.
	2	New Holding and Trading Company Ltd.
	3	Paharpur Cooling Towers Ltd.
j.	Post	employment benefit Trusts
	1	KSB Pumps Employee's Gratuity Trust
	2	Grade-O-Castings Employee's Gratuity Trust
	3	KSB Pumps (Core Employee's) Superannuation Trust



33 B. Transactions with related parties	elated parties									
Nature of transactions	Parent Entities	Subsidiary Company	Associate Company	Fellow Subsidiaries	Key Management Personnel	Individuals having significant influence over the reporting enterprise	Relatives of individuals having significant influence over the enterprise	Enterprises over which individuals having significant influence over the reporting enterprise exercise significant influence	Post employment benefit Trusts	Total
Purchase of goods	279.59	ı	52.74	188.64				T	1	520.97
0	(369.93)	( - )	(38.12)	(125.42)	( - )	( - )	( - )	( - )	( - )	(533.47)
Purchase of Property,	ı	ı	ı	ı	ı	ı			ı	I
plant and equipment	( - )	( - )	(1.75)	( - )	( - )	( - )	( - )	( - )	( - )	(1.75)
Sale of goods	487.66	ı	1.31	1,166.09	,	I	I	12.35	I	1,667.41
	(518.68)	( - )	(0.23)	(1,014.56)	( - )	( - )	( - )	(28.95)	( - )	(1, 562.42)
Income from services	3.09	·	ı	11.54	I	I	ı		I	14.63
	(20.48)	( - )	( - )	(10.50)	( - )	( - )	( - )	( - )	( - )	(30.98)
Site expenses	I	·	I	25.04	I	I	ı		I	25.04
	( - )	( - )	( - )	(1.08)	( - )	( - )	( - )	( - )	( - )	(1.08)
Commission income	4.61	ı	ı	ı	I	ı	ı		I	4.61
	(5.56)	( - )	( - )	(4.43)	( - )	( - )	( - )	( - )	( - )	(6.9)
Commission expenses	12.67	ı	·	27.60	'	I	ı	ı	I	40.27
	(10.10)	( - )	( - )	(15.72)	( - )	( - )	( - )	( - )	( - )	(25.82)
Group service charges	I	·	I	I	I	I	I	ı	I	I
	(36.00)	( - )	( - )	( - )	( - )	( - )	( - )	( - )	( - )	(36.00)
Dividend income	I	ı	26.83	I	I	I	I	I	I	26.83
	( - )	( - )	(32.71)	( - )	( - )	( - )	( - )	( - )	( - )	(32.71)
Liquidated damages	1.79	ı	I	2.18	I	I	I	ı	I	3.97
	( - )	( - )	( - )	( - )	( - )	( - )	( - )	( - )	( - )	( - )
Charges for technical /	172.87	ı	ı	13.75	I	I	I	ı	I	186.62
professional services	(125.30)	( - )	( - )	(15.14)	( - )	( - )	( - )	( - )	( - )	(140.44)
Royalty charges	210.63	·	I	6.06	I	I	ı		I	216.69
	(160.06)	( - )	( - )	(3.20)	( - )	( - )	( - )	( - )	( - )	(163.26)
Warranty charges	ı	·	ı	0.70	I	I	ı		I	0.70
	(0.22)	( - )	( - )	(0.03)	( - )	( - )	( - )	( - )	( - )	(0.25)
Rent income	I	ı	I	I	I	I	I	I	I	I
	( - )	( - )	(0.93)	( - )	( - )	( - )	( - )	( - )	( - )	(0.93)
Recovery of expenses	1.20	0.02	10.96	2.08	I	I	ı		I	14.26
	(1.33)	(0.01)	(10.10)	(0.45)	( - )	( - )	( - )	( - )	( - )	(11.89)

(All amounts in ₹ million, unless otherwise stated)

# Notes forming part of the financial statements (Contd.)

$ \begin{array}{c ccccc} \matrix for the function of transition in the formation of the function of transition in the formation of the f$											
$ \begin{array}{cccccccccccccccccccccccccccccccccccc$	Nature of transactions	Parent Entities	Subsidiary Company	Associate Company	Fellow Subsidiaries	Key Management Personnel	Individuals having significant influence over the reporting enterprise	Relatives of individuals having significant influence over the enterprise	Enterprises over which individuals having significant influence over the reporting enterprise exercise significant influence	Post employment benefit Trusts	Total
	Reimbursement of expenses	1.15	1		2.50			1	I		3.65
$ \begin{array}{cccccccccccccccccccccccccccccccccccc$	1	(4.13)	( - )	( - )	(2.37)	( - )	( - )	( - )	( - )	( - )	(6.50)
$ \begin{array}{cccccccccccccccccccccccccccccccccccc$	Group service charges	0.42	I	ı	I	I	I	I	I	1	0.42
$ \begin{array}{cccccccccccccccccccccccccccccccccccc$	written back	( - )	( - )	( - )	( - )	( - )	( - )	( - )	( - )	( - )	( - )
$ \begin{array}{cccccccccccccccccccccccccccccccccccc$	Remuneration	ı	I	·	I	44.55	I	I	ı	ı	44.55
$ \begin{array}{cccccccccccccccccccccccccccccccccccc$		( - )	( - )	( - )	( - )	(48.53)	( - )	( - )	( - )	( - )	(48.53)
$ \begin{array}{cccccccccccccccccccccccccccccccccccc$	Sitting fees paid		ı	·		1.66	0.36	ı	ı	I	2.02
$ \begin{array}{cccccccccccccccccccccccccccccccccccc$	1	( - )	( - )	( - )	( - )	(1.08)	(0.25)	( - )	( - )	( - )	(1.33)
$ \begin{array}{cccccccccccccccccccccccccccccccccccc$	Dividend paid	119.94	I	I	I	0.04	0.29	1.02	76.08	I	197.37
$ \begin{array}{cccccccccccccccccccccccccccccccccccc$	1	(112.89)	( - )	( - )	( - )	(0.28)	(0.27)	(0.96)	(70.80)	( - )	(185.20)
$ \begin{array}{cccccccccccccccccccccccccccccccccccc$	Commission to Directors	ı	ı	ı	ı	7.92	1.65	I		ı	9.57
the constant of the constant		( - )	( - )	( - )	( - )	(8.10)	(1.50)	( - )	( - )	( - )	(9.60)
s (-) (-) (-) (-) (-) (-) (-) (-) (-) (-)	Contribution to post	ı	I	ı	I		I	I	ı	3.15	3.15
ted $74.78$ - 235.92 - 235.92 - 2.25 - 2.258.98 - 2.255 - 2.33 (158.30) (-) (-) (299.31) (-) (-) (-) (7.10) (-) (7.10) (-) (-) (586.98 - 2.33 (128.85 2.33 (128.85 2.33 (128.85 2.33 (128.85 2.33 (128.85 2.33 (128.85 2.33 (128.85 2.33 (128.85 2.338.71 - 2.25 - 2.25 - 2.25 (166.76) (-) (-) (2.1) (-) (-) (-) (-) (-) (-) (-) (-) (-) (-	employment benefits	( - )	( - )	( - )	( - )	( - )	( - )	( - )	( - )	(43.50)	(43.50)
$\begin{array}{cccccccccccccccccccccccccccccccccccc$	Outstanding balances										
$\begin{array}{cccccccccccccccccccccccccccccccccccc$	arising from sales/										
$ \begin{array}{cccccccccccccccccccccccccccccccccccc$	purchases of goods										
$ \begin{array}{cccccccccccccccccccccccccccccccccccc$	and services										
$ \begin{array}{cccccccccccccccccccccccccccccccccccc$	Trade receivables	74.78	ı	ı	235.92	ı	I	I	2.25	ı	312.95
$\begin{array}{rrrrrrrrrrrrrrrrrrrrrrrrrrrrrrrrrrrr$	(Refer note 7)	(158.30)	( - )	( - )	(299.31)	( - )	( - )	( - )	(7.10)	( - )	(464.71)
$ \begin{array}{rrrrrrrrrrrrrrrrrrrrrrrrrrrrrrrrrrrr$	Trade payables	586.98	ı	2.33	128.85	ı	I	I	ı	I	718.16
$ \begin{array}{cccccccccccccccccccccccccccccccccccc$	(Refer note 17)	(530.21)	( - )	(3.26)	(76.83)	( - )	( - )	( - )	( - )	( - )	(610.30)
$ \begin{array}{cccccccccccccccccccccccccccccccccccc$	Advances from related	79.07	ı	'	38.71	ı	I	ı		ı	117.78
ted parties 3.88	parties	(66.76)	( - )	( - )	(46.96)	( - )	( - )	( - )	( - )	( - )	(113.72)
(-)       (-)       (-)       (0.45)       (-) <t< td=""><td>Advances to related parties</td><td>I</td><td>ı</td><td>ı</td><td>3.88</td><td>ı</td><td>I</td><td>ı</td><td></td><td>ı</td><td>3.88</td></t<>	Advances to related parties	I	ı	ı	3.88	ı	I	ı		ı	3.88
0.12	(Refer note 12)	( - )	( - )	( - )	(0.45)	( - )	( - )	( - )	( - )	( - )	(0.45)
(-) (0.12) (-) (-) (-) (-) (-) (-) (-)	Security deposits	ı	ı	0.12	I	ı	I	I		ı	0.12
		( - )	( - )	(0.12)	( - )	( - )	( - )	( - )	( - )	( - )	(0.12)

Notes : 1. Previous year's figures are shown in brackets.

The Company enters into a variety of transactions with the related parties on arm's length basis.
 All outstanding balances are unsecured and payable in cash.

(All amounts in ₹ million, unless otherwise stated)



(All amounts are in ₹ million, unless otherwise stated)

#### 33 C. Transactions with related parties:

(I) Key management personnel compensation

Key management personnel compensation		
	Year ended	Year ended
	December 31, 2021	December 31, 2020
Short term employee benefits	44.28	44.01
Post-employment benefits	0.27	4.52
Total	44.55	48.53

Sr. No.	Nature of transactions	Name of the party	Year ended December 31, 2021	Year ended December 31, 2020
1	Purchase of goods	KSB SE & Co. KGaA KSB MIL Controls Limited	279.59 52.74	369.93 38.12
2	Purchase of Property, plant and equipment	KSB MIL Controls Limited	-	1.75
3	Sale of goods	KSB SE & Co. KGaA KSB Australia Pty Limited	487.66 161.57	518.68 160.55
4	Income from services	KSB SE & Co. KGaA KSB Tech Pvt. Ltd., India	3.09 11.54	20.48 10.50
5	Site expenses	KSB Algérie Eurl KSB Malaysia Pumps & Valves Sdn. Bhd. KSB Shanghai Pump Co. Ltd., China	19.23 1.78	- 0.52 0.56
6	Commission income	KSB SE & Co. KGaA KSB Service GmbH, Germany	4.61	5.56 3.99
7	Commission expenses	KSB Ltd, Tokyo KSB SE & Co. KGaA KSB Middle East FZE, Dubai KSB Korea Limited	17.11 12.67 1.97 4.47	1.02 10.10 9.87 3.47
8	Group service charges	KSB SE & Co. KGaA	-	36.00
9	Dividend income	KSB MIL Controls Limited	26.83	32.71
10	Liquidated damages	KSB SE & Co. KGaA KSB ITALIA S.P.A.	1.79 1.96	-
11	Charges for technical / professional services	KSB SE & Co. KGaA KSB Tech Pvt. Ltd., India	172.87 11.09	125.30 14.72
12	Royalty charges	KSB SE & Co. KGaA	210.63	160.06
13	Warranty charges	KSB Pumps and Valves (PTY)LTD. KSB Algérie Eurl KSB SE & Co. KGaA	0.47	- 0.22
14	Rent income	KSB MIL Controls Limited	-	0.93

#### (II) Material transactions with related parties

(All amounts are in ₹ million, unless otherwise stated)

#### 34 C. Transactions with related parties: (contd.)

#### (II) Material transactions with related parties (contd.)

Sr. No.	Nature of transactions	Name of the party	Year ended December 31, 2021	Year ended December 31, 2020
15	Recovery of expenses	KSB MIL Controls Limited KSB SE & Co. KGaA KSB Pumps and Valves (PTY)LTD.	10.96 1.20 2.00	10.10 1.33
16	Reimbursement of expenses	KSB SE & Co. KGaA KSB S.A.S France OOO "KSB" PT KSB Indonesia	1.15 - 1.46 0.54	4.13 1.46 -
17	Group service charges written back	KSB SE & Co. KGaA	0.42	-
18	Remuneration	Mr. Rajeev Jain	44.55	48.53
19	Sitting fees paid	Mr. Gaurav Swarup	0.36	0.25
		Mr. D. N. Damania	0.36	0.25
		Mr. Pradip Shah	0.35	0.22
		Dr. Stephan Bross	0.17	0.18
		Mr. V. K. Vishwanathan	0.26	0.18
		Dr. Matthias Schmitz Ms. Sharmila Roy Chowdhury	0.27 0.25	0.07 0.18
20	D''' 1 1 '1			
20	Dividend paid	Canadian Kay Pump Ltd. The Industrial & Prudential Investment Co. Ltd.	119.94 61.54	112.89 57.12
21	Commission to	Mr. Gaurav Swarup	1.65	1.50
	Directors	Mr. D. N. Damania Mr. Pradip Shah Dr. Stephan Bross Mr. V. K. Vishwanathan	1.32 1.32 1.32 1.32	1.20 1.20 1.20
		Dr. Matthias Schmitz	1.32	1.20 1.20
		Ms. Sharmila Roy Chowdhury	1.32	1.20
22	Contribution to post employment benefits	KSB Pumps Employee's Gratuity Trust	2.95	41.20
		Grade-O-Castings Employee's Gratuity Trust	0.20	2.30

Note :

1. "Material transactions with related parties" denote entities accounting for 10% or more of the aggregate for that category of balance during respective period.

#### 34 Segment reporting

As per Ind AS 108 Operating Segments, when a financial report contains both consolidated financial statements and separate financial statements for the parent, segment information needs to be presented only in case of consolidated financial statements. Accordingly, segment information has been provided only in the consolidated financial statements.



(All amounts are in ₹ million, unless otherwise stated)

#### 35 Fair value measurements

Except derivative instruments, all financial assets and financial liabilities are measured at amortised cost. Derivative instruments are classified as fair value through profit or loss. The fair value is determined using forward exchange rates at the balance sheet date. The instruments fall under level II of the fair value hierarchy as per Ind AS 113 Fair Value Measurements. Level II fair values maximise the use of observable market data and rely as little as possible on entity specific estimates. Significant inputs required to measure a level II fair value are observable. The fair value of all the instruments measured at amortised cost is not significantly different from the carrying value of such instruments.

#### 36 Financial risk management

The Company's activities exposes it to credit risk, liquidity risk and market risk. In order to minimise any adverse effects on the financial performance of the Company, derivative financial instruments, such as foreign exchange forward contracts are taken. This note explains the sources of risk which the entity is exposed to and how the entity manages the risk.

The Company's risk management is carried out by the Company's treasury department under policies approved by the board of directors. The board provides written principles for overall risk management, as well as policies covering specific areas, such as foreign exchange risk, interest rate risk, credit risk, use of derivative financial instruments and non-derivative financial instruments, and investment of excess liquidity.

(A) Credit risk

The Company is exposed to credit risk from its operating activities (primarily trade receivables) and from its financing activities, including deposits with banks and other financial instruments. For banks and other financial institutions, only high rated banks/ financial institutions are accepted. The balances with banks, loans given to employees, security deposits are subject to low credit risk and the risk of default is negligible or nil. The Company has recognized provision based on assumptions about risk of default, expected loss rates and specific identification method.

I Trade receivables

Credit risk arises from the possibility that customer will not be able to settle their obligations as and when agreed. To manage this, the Company periodically assesses the financial reliability of customers, taking into account the financial condition, current economic trends, analysis of historical bad debts, ageing of accounts receivable and forward looking information. Individual credit limits are set accordingly. The Company has recognized the provision based on assumptions about risk of default, expected loss rates and specific identification method.

Movement of provision for loss allowance :

	Provision for
	Loss allowance
Provision as at January 1, 2020	174.12
Change during the year	80.83
Provision as at December 31, 2020	254.95
Change during the year	(1.74)
Provision as at December 31, 2021	253.21

(B) Liquidity risk

Prudent liquidity risk management implies maintaining sufficient cash and marketable securities and the availability of funding through an adequate amount of committed credit facilities to meet obligations when due and to close out market positions. Due to the dynamic nature of the underlying business, the Company's treasury maintains flexibility in funding by maintaining availability under committed credit lines.

The table below analyses the Company's financial liabilities into relevant maturity groupings based on their contractual maturities for :

(All amounts are in ₹ million, unless otherwise stated)

- 1) all non-derivative financial liabilities, and
- 2) net and gross settled derivative financial instruments for which the contractual maturities are essential for an understanding of the timing of the cash flows.

Maturity profile of financial liabilities based on undiscounted cash flows:

	Decemb	er 31, 2021	Decem	ber 31, 2020
	Upto 1 year	Above 1 year	Upto 1 year	Above 1 year
Borrowings	-	-	603.21	-
Trade payables	2,791.50	-	2,627.56	-
Lease liabilities	10.46	28.21	7.40	10.34
Other financial liabilities	827.15	-	667.39	-

- (C) Market risk
  - I) Foreign currency risk

The Company is engaged in international trade and thereby exposed to foreign exchange risk arising from foreign currency transactions, primarily with respect to the EUR and USD. Foreign exchange risk arises from future commercial transactions and recognised assets and liabilities denominated in a currency that is not the Company's functional currency ( $\overline{\mathbf{v}}$ ). The Company's risk management policy is to hedge purchases and sales separately. The Company uses foreign exchange forward contracts to hedge its exposure in foreign currency risk.

i) Foreign currency risk exposure

The Company's exposure to foreign currency risk at the end of the reporting period expressed in ₹ million, are as follows :-

		Decen	nber 31, 2	2021			Decembe	er 31, 20	20	
	EUR	USD	AUD	GBP	BDT	EUR	USD	AUD	GBP	BDT
Financial assets Trade receivables	72.82	580.43	-	-	_	191.55	439.30	_	-	-
Bank balances in EEFC accounts	2.29	181.75	-	-	4.92	136.17	206.21	-	-	-
Derivative assets - Foreign exchange forward contracts (Sell Foreign Currency)	-	(43.95)	-	-	-	(17.62)	(60.89)	-	-	-
Net exposure to foreign currency risk (assets)	75.11	718.23			4.92	310.10	584.62	-	-	-
Financial liabilities Trade payables	365.87	219.32	0.12	0.22	-	248.99	199.64	1.06	8.28	-
Derivative liabilities - Foreign exchange forward contracts (Buy Foreign Currency)	-	-	-	-	_	-	-	-	-	-
Net exposure to foreign currency risk (liabilities)	365.87	219.32	0.12	0.22	-	248.99	199.64	1.06	8.28	-



(All amounts are in ₹ million, unless otherwise stated)

ii) ii) Sensitivity

The sensitivity of profit and loss to changes in the exchange rates arises mainly from foreign currency denominated financials instruments:

	Impact on pro	ofit before tax
	December 31, 2021	December 31, 2020
EUR sensitivity		
INR/EUR - Increase by 5% (December 31, 2020-5%)*	(14.54)	3.06
INR/EUR - Decrease by 5% (December 31, 2020-5%)*	14.54	(3.06)
USD sensitivity		
INR/USD - Increase by 5% (December 31, 2020-5%)*	24.95	19.25
INR/USD - Decrease by 5% (December 31, 2020-5%)*	(24.95)	(19.25)

\* Holding all other variables constant

#### (C) Market risk

II) Interest rate risk

The Company's main interest rate risk arises from short term borrowings and deposits taken / placed over a period of time on frequent basis thereby exposing the Company to interest rate risk. The Company's policy is to have fixed interest rate at the time of deal execution.

#### 37 Capital management

a) Risk management

The Company's objectives when managing capital are to safeguard their ability to continue as a going concern, so that they can continue to provide returns for shareholders and benefits for other stakeholders, and maintain an optimal capital structure to reduce the cost of capital. For the purpose of the Company's capital management, capital includes issued equity capital and all other equity reserves attributable to the equity holders of the parent. The primary objective of the Company's capital management is to maximise the shareholders value. The Company manages its capital structure and makes adjustments in light of changes in economic conditions and the requirements of the financial covenants. The Company is virtually debt-free and has net cash and bank balance. Refer note 16 for Net debt reconciliation.

No changes were made in the objectives, policies or processes for managing capital during the years ended December 31, 2021 and December 31, 2020.

#### b) Dividends

	:	December 31, 2021	December 31, 2020
(i)	Equity shares		
	Final dividend paid for the year ended		
	December 31, 2020 of ₹8.50		
	(December 31, 2019 of ₹8.00) per fully paid share	295.87	278.46
(ii)	Dividends not recognised at the end of the reporting period		
	The directors have recommended the payment of a final		
	dividend of ₹12.50 per fully paid equity share		
	(December 31, 2020 - ₹8.50). This proposed dividend		
	is subject to the approval of shareholders in the		
	ensuing annual general meeting.	435.10	295.87

(All amounts are in ₹ million, unless otherwise stated)

38 Recent Accounting Pronouncements:

Ministry of Corporate Affairs (MCA), vide its notification dated March 24, 2021, amended Schedule III of the Companies Act, 2013 with effect from April 1, 2021. There are key amendments relating to Division II, which relate to companies whose financial statements are required to comply with Companies (Indian Accounting Standards) Rules 2015.

The aforesaid notification is applicable for the financial year commencing from April 1, 2021. Thus management will evaluate disclosures required and applicable to Financial statements issued in respect of accounting years commencing on or after April 1, 2021.

39 The Novel Coronavirus (COVID-19) is a Global Pandemic which impacted businesses globally including in India. The Company had shutdown all plants and offices in adherence to nationwide lockdown effective March 23, 2020, as declared by Government of India to prevent and contain the spread of Coronavirus outbreak. The Company resumed its operations across India in a phased manner as the Government of India progressively relaxed the lockdown. Further, in line with the advisories, orders and directions issued by the respective local Government Authorities, to prevent and contain the spread of Novel Coronavirus (COVID-19) outbreak, most of the Company's manufacturing facilities and offices at various locations were under temporary shutdown for certain period of the quarter ended June 30, 2021. The Management has made an assessment of liquidity, recoverable values of its financial and non-financial assets taking all relevant external and internal factors into consideration and has concluded that there are no material adjustments required in the financial statements. However, the impact assessment of COVID-19 is a continuous process, given the uncertainties associated with its nature and duration. The Company will continue to closely monitor any material changes to future economic conditions.

#### 40 Events occurring after the reporting period

Refer to note 37 (b) (ii) for the final dividend recommended by the directors which is subject to the approval of shareholders in the ensuing general meeting.

41 Previous year's figures have been regrouped / reclassified wherever considered necessary to conform current year's classification / disclosure.

In terms of our report of even date For Price Waterhouse Chartered Accountants LLP Firm Registration Number: 012754N/N500016

Neeraj Sharma Partner Membership No.: 108391

Place : Pune Date : February 24, 2022 For and on behalf of the Board of Directors

Gaurav Swarup Chairman (DIN : 00374298) Place : Kolkata Rajeev Jain Managing Director (DIN : 07475640) Place : Pune

Date: February 24, 2022

(DIN:00403834) Place:Pune Milind Khadilkar Chief Financial Officer Place:Pune Mahesh Bhave Company Secretary Place:Pune

D. N. Damania Director



### **INDEPENDENT AUDITORS' REPORT**

#### TO THE MEMBERS OF KSB LIMITED

# Report on the audit of the Consolidated Financial Statements

#### Opinion

- 1. We have audited the accompanying consolidated financial statements of KSB Limited (hereinafter referred to as the 'Holding Company") and its subsidiary (the Holding Company and its subsidiary together referred to as "the Group") and its associate (refer Note 35 to the attached consolidated financial statements), which comprise the Consolidated Balance Sheet as at December 31 2021 and the Consolidated Statement of Profit and Loss (including Other Comprehensive Income), the Consolidated Statement of Changes in Equity and the Consolidated Statement of Cash Flows for the year then ended and notes to the consolidated financial statements, including a summary of significant accounting policies and other explanatory information prepared based on the relevant records. (hereinafter referred to as "the consolidated financial statements").
- 2. In our opinion and to the best of our information and according to the explanations given to us, the aforesaid consolidated financial statements give the information required by the Companies Act, 2013 ("the Act") in the manner so required and give a true and fair view in conformity with the accounting principles generally accepted in India, of the consolidated state of affairs of the Group and its associate as at December 31, 2021 of the consolidated total comprehensive income (comprising of profit and other comprehensive

income), consolidated changes in equity and its consolidated cash flows for the year then ended.

#### **Basis for Opinion**

3. We conducted our audit in accordance with the Standards on Auditing (SAs) specified under section 143(10) of the Act. Our responsibilities under those Standards are further described in the Auditor's Responsibilities for the Audit of the Consolidated Financial Statements section of our report. We are independent of the Group and its associate in accordance with the ethical requirements that are relevant to our audit of the consolidated financial statements in India in terms of the Code of Ethics issued by ICAI and the relevant provisions of the Act, and we have fulfilled our other ethical responsibilities in accordance with these requirements.

We believe that the audit evidence we have obtained and the audit evidence obtained by the other auditor in terms of their report referred to in sub-paragraph 14 of the Other Matter paragraph below, other than the unaudited financial information as certified by the management and referred to in sub-paragraph 14 of the Other Matters paragraph below, is sufficient and appropriate to provide a basis for our opinion.

#### Key Audit Matters

4. Key audit matters are those matters that, in our professional judgment, were of most significance in our audit of the consolidated financial statements of the current period. These matters were addressed in the context of our audit of the consolidated financial statements as a whole, and in forming our opinion thereon, and we do not provide a separate opinion on these matters.

Identification of distinct performance obligations;

judgements and estimates involved in accounting Allocation of consideration to identified • for a sample of customer contracts including performance obligations; inquiry and discussion with appropriate client Determination of timing of recognition of revenue personnel especially regarding the nature of either over a period of time or at a point in time on products and alternative use of the products to the transfer of control to customers. This include Group. assessment of alternative use of the products to the Evaluation of the in-house legal counsel's views Group basis technical analysis as well as legal regarding the Company's right to payment for assessment of right to payment. performance to date: Considering the above-mentioned factors, Testing the appropriateness of timing of appropriateness of revenue recognition has been recognition of revenue (including procedures considered as a Key Audit Matter. related to cut off) in line with the terms of the customer contracts; Testing the key assumptions used by the management to estimate contract risks, claims,

- Other Information
- 5. The Holding Company's Board of Directors is responsible for the other information. The other information comprises the information included in the Board's Report, but does not include the consolidated financial statements and our auditor's report thereon.

Our opinion on the consolidated financial statements does not cover the other information and we do not express any form of assurance conclusion thereon.

In connection with our audit of the consolidated financial statements, our responsibility is to read the other information and, in doing so, consider whether the other information is materially inconsistent with the consolidated financial statements or our knowledge obtained in the audit or otherwise appears to be materially misstated. If, based on the work we have performed and, we conclude that there is a material misstatement of this other information, we are required to report that fact.

Verifying the reports used by management for

 Evaluating appropriateness of the disclosures provided in the consolidated financial statements.
 Based on above procedures, we did not identify any significant exceptions in the judgements applied by the

monitoring contracts and their progress;

Assessing appropriateness of management's

We have nothing to report in this regard.

liquidated damages etc.;

management in recognition of revenue.

#### Responsibilities of Management and Those Charged with Governance for the Consolidated Financial Statements

6. The Holding Company's Board of Directors is responsible for the preparation and presentation of these consolidated financial statements in term of the requirements of the Act that give a true and fair view of the consolidated financial position, consolidated financial performance and consolidated cash flows, and changes in equity of the Group including its Associate in accordance with the accounting principles generally accepted in India, including the Accounting Standards specified under section 133 of the Act. The respective Board of Directors of the companies included in the Group and of its associate are responsible for maintenance of adequate accounting records in accordance with the provisions of the Act for safeguarding the assets of



the Group and for preventing and detecting frauds and other irregularities; selection and application of appropriate accounting policies; making judgments and estimates that are reasonable and prudent; and the design, implementation and maintenance of adequate internal financial controls, that were operating effectively for ensuring accuracy and completeness of the accounting records, relevant to the preparation and presentation of the financial statements that give a true and fair view and are free from material misstatement, whether due to fraud or error, which have been used for the purpose of preparation of the consolidated financial statements by the Directors of the Holding Company, as aforesaid.

- 7. In preparing the consolidated financial statements, the respective Board of Directors of the companies included in the Group and of its associate are responsible for assessing the ability of the Group and of its associate to continue as a going concern, disclosing, as applicable, matters related to going concern and using the going concern basis of accounting unless management either intends to liquidate the Group or to cease operations, or has no realistic alternative but to do so.
- 8. The respective Board of Directors of the companies included in the Group and of its associate are responsible for overseeing the financial reporting process of the Group and of its associate.

# Auditor's Responsibilities for the Audit of the Consolidated Financial Statements

9. Our objectives are to obtain reasonable assurance about whether the consolidated financial statements as a whole are free from material misstatement, whether due to fraud or error, and to issue an auditor's report that includes our opinion. Reasonable assurance is a high level of assurance, but is not a guarantee that an audit conducted in accordance with SAs will always detect a material misstatement when it exists. Misstatements can arise from fraud or error and are considered material if, individually or in the aggregate, they could reasonably be expected to influence the economic decisions of users taken on the basis of these consolidated financial statements.

- 10. As part of an audit in accordance with SAs, we exercise professional judgment and maintain professional scepticism throughout the audit. We also:
  - (a) Identify and assess the risks of material misstatement of the consolidated financial statements, whether due to fraud or error, design and perform audit procedures responsive to those risks, and obtain audit evidence that is sufficient and appropriate to provide a basis for our opinion. The risk of not detecting a material misstatement resulting from fraud is higher than for one resulting from error, as fraud may involve collusion, forgery, intentional omissions, misrepresentations, or the override of internal control.
  - (b) Obtain an understanding of internal control relevant to the audit in order to design audit procedures that are appropriate in the circumstances. Under section 143(3)(i) of the Act, we are also responsible for expressing our opinion on whether the Holding company has adequate internal financial controls with reference to financial statements in place and the operating effectiveness of such controls.
  - (c) Evaluate the appropriateness of accounting policies used and the reasonableness of accounting estimates and related disclosures made by management.
  - (d) Conclude on the appropriateness of management's use of the going concern basis of accounting and, based on the audit evidence obtained, whether a material uncertainty exists related to events or conditions that may cast significant doubt on the ability of the Group and its associate to continue as a going concern. If we conclude that a material uncertainty exists, we are required to draw attention in our auditor's report to the related disclosures in the consolidated financial statements or, if such disclosures are inadequate, to modify our opinion. Our conclusions are based on the audit evidence obtained up to the date of our auditor's report. However, future events or conditions may cause the Group

and its associate cease to continue as a going concern.

#### (e) Evaluate the overall presentation, structure and content of the consolidated financial statements, including the disclosures, and whether the consolidated financial statements represent the underlying transactions and events in a manner that

(f) Obtain sufficient appropriate audit evidence regarding the financial information of the entities or business activities within the Group and its associate to express an opinion on the consolidated financial statements. We are responsible for the direction, supervision and performance of the audit of the financial statements of such entities included in the consolidated financial statements of which we are the independent auditors.

achieves fair presentation.

- 11. We communicate with those charged with governance of the Holding Company and such other entities included in the consolidated financial statements of which we are the independent auditors regarding, among other matters, the planned scope and timing of the audit and significant audit findings, including any significant deficiencies in internal control that we identify during our audit.
- 12. We also provide those charged with governance with a statement that we have complied with relevant ethical requirements regarding independence, and to communicate with them all relationships and other matters that may reasonably be thought to bear on our independence, and where applicable, related safeguards.
- 13. From the matters communicated with those charged with governance, we determine those matters that were of most significance in the audit of the consolidated financial statements of the current period and are therefore the key audit matters. We describe these matters in our auditors' report unless law or regulation precludes public disclosure about the matter or when, in extremely rare circumstances, we determine that a matter should not be communicated in our report because the adverse consequences of doing so would reasonably be expected to outweigh the public interest benefits of such communication.

#### Other Matters

14. We did not audit the financial statements of the subsidiary whose financial statements reflect total assets of ₹ 1.85 million and net assets of ₹ 1.80 million as at December 31, 2021, total revenue of ₹ Nil, total comprehensive loss (comprising of loss and other comprehensive loss) of  $\mathbf{\overline{\xi}}(0.09)$  million and net cash flows amounting to  $\mathbf{\xi}$  (0.09) million for the year ended on that date, as considered in the consolidated financial statements. These financial statements have been audited by other auditors whose report has been furnished to us by the Management, and our opinion on the consolidated financial statements insofar as it relates to the amounts and disclosures included in respect of this subsidiary and our report in terms of sub-section (3) of Section 143 of the Act including report on Other Information insofar as it relates to the aforesaid subsidiary, is based solely on the report of the other auditor.

> The consolidated financial statements also include the Group's share of total comprehensive income (comprising of profit and other comprehensive income) of ₹ 61.99 million for the year ended December 31, 2021 as considered in the consolidated financial statements, in respect of associate company whose financial information has not been audited by us. This financial information is unaudited and has been furnished to us by the Management. Our opinion on the consolidated financial statements insofar as it relates to the amounts and disclosures included in respect of this associate company and our report in terms of sub-section (3) of Section 143 of the Act including report on Other Information insofar as it relates to the aforesaid associate, is based solely on such unaudited financial information. In our opinion and according to the information and explanations given to us by the Management, this financial information is not material to the Group.

> Our opinion on the consolidated financial statements, and our report on Other Legal and Regulatory Requirements below, is not modified in respect of the above matter with respect to our reliance on the work done and the report of the other auditor and the financial information certified by the Management.



#### Report on Other Legal and Regulatory Requirements

- 15. As required by Section 143(3) of the Act, we report, to the extent applicable, that:
  - (a) We have sought and obtained all the information and explanations which to the best of our knowledge and belief were necessary for the purposes of our audit of the aforesaid consolidated financial statements.
  - (b) In our opinion, proper books of account as required by law relating to preparation of the aforesaid consolidated financial statements have been kept so far as it appears from our examination of those books and the report of the other auditor.
  - (c) The Consolidated Balance Sheet, the Consolidated Statement of Profit and Loss (including other comprehensive income), Consolidated Statement of Changes in Equity and the Consolidated Statement of Cash Flow dealt with by this Report are in agreement with the relevant books of account and records maintained for the purpose of preparation of the consolidated financial statements.
  - (d) In our opinion, the aforesaid consolidated financial statements comply with the Accounting Standards specified under Section 133 of the Act.
  - (e) On the basis of the written representations received from the directors of the Holding Company and its associate company incorporated in India as on December 31, 2021 taken on record by the Board of Directors of the Holding Company and its associate company incorporate in India , respectively, none of the directors of the Holding company and its associate company incorporated in India are disqualified as on December 31, 2021 for being appointed as a director in terms of Section 164(2) of the Act.
  - (f) With respect to the adequacy of internal financial controls with reference to financial statements of the Group and its associate and the operating effectiveness of such controls, refer to our separate report in Annexure A.
  - (g) With respect to the other matters to be included in the Auditor's Report in

accordance with Rule 11 of the Companies (Audit and Auditor's) Rules, 2014, in our opinion and to the best of our information and according to the explanations given to us:

- T The consolidated financial statements disclose the impact, if any, of pending litigations as at December 31, 2021 on the consolidated financial position of the Group and its associate – Refer Note 19(b), 31(a) and 35(d) to the consolidated financial statements.
- ii. Provision has been made in the consolidated financial statements, as required under the applicable law or accounting standards, for material foreseeable losses, if any, on long-term contracts as at December 31, 2021. The Group and its associate did not have any long-term derivative contracts as at December 31, 2021.
- iii. There has been no delay in transferring amounts, required to be transferred, to the Investor Education and Protection Fund by the Holding Company and its subsidiary companies, associate companies incorporated in India during the year ended December 31, 2021.
- iv. The reporting on disclosures relating to Specified Bank Notes is not applicable to the Group for the year ended December 31,2021.
- 16. The Group and its associate has paid/ provided for managerial remuneration in accordance with the requisite approvals mandated by the provisions of Section 197 read with Schedule V to the Act.

For Price Waterhouse Chartered Accountants LLP Firm Registration Number: 012754N/N500016

> Neeraj Sharma Partner

Membership Number: 108391 UDIN: 22108391ADMYJA8404

Pune, February 24, 2022

### **ANNEXURE TO INDEPENDENT AUDITORS' REPORT**

### ANNEXURE A TO INDEPENDENT AUDITORS' REPORT

Referred to in paragraph 15(f) of the Independent Auditors' Report of even date to the members of KSB Limited on the consolidated financial statements for the year ended December 31, 2021.

#### Report on the Internal Financial Controls with reference to consolidated financial statements under Clause (i) of Sub-section 3 of Section 143 of the Act

1. In conjunction with our audit of the consolidated financial statements of the KSB Limited as of and for the year ended December 31, 2021, we have audited the internal financial controls with reference to consolidated financial statements of KSB Limited (hereinafter referred to as "the Holding Company"), its subsidiary company and its associate company which is incorporated in India, as of that date.

# Management's Responsibility for Internal Financial Controls

2. The respective Board of Directors of the Holding company, its subsidiary company and its associate company to whom reporting under clause (i) of sub section 3 of Section 143 of the Act in respect of the adequacy of the internal financial controls with reference to consolidated financial statements is applicable, which is incorporated in India, are responsible for establishing and maintaining internal financial controls based on internal control over financial reporting criteria established by the Holding Company considering the essential components of internal control stated in the Guidance Note on Audit of Internal Financial Controls Over Financial Reporting issued by the Institute of Chartered Accountants of India (ICAI). These responsibilities include the design, implementation and maintenance of adequate internal financial controls that were operating effectively for ensuring the orderly and efficient conduct of its business, including adherence to the respective company's policies, the safeguarding of its assets, the prevention and detection of frauds and errors, the accuracy and completeness of the accounting records, and the

timely preparation of reliable financial information, as required under the Act.

#### Auditor's Responsibility

- 3. Our responsibility is to express an opinion on the Holding Company's internal financial controls with reference to consolidated financial statements based on our audit. We conducted our audit in accordance with the Guidance Note on Audit of Internal Financial Controls Over Financial Reporting (the "Guidance Note") issued by the ICAI and the Standards on Auditing deemed to be prescribed under section 143(10) of the Companies Act, 2013, to the extent applicable to an audit of internal financial controls, both applicable to an audit of internal financial controls and both issued by the ICAI. Those Standards and the Guidance Note require that we comply with ethical requirements and plan and perform the audit to obtain reasonable assurance about whether adequate internal financial controls with reference to consolidated financial statements was established and maintained and if such controls operated effectively in all material respects.
- Our audit involves performing procedures to 4. obtain audit evidence about the adequacy of the internal financial controls system with reference to consolidated financial statements and their operating effectiveness. Our audit of internal financial controls with reference to consolidated financial statements included obtaining an understanding of internal financial controls with reference to consolidated financial statements. assessing the risk that a material weakness exists, and testing and evaluating the design and operating effectiveness of internal control based on the assessed risk. The procedures selected depend on the auditor's judgement, including the assessment of the risks of material misstatement of the financial statements, whether due to fraud or error.
- 5. We believe that the audit evidence we have obtained is sufficient and appropriate to provide a basis for our audit opinion on the Holding Company's internal financial controls system with reference to consolidated financial statements.



### **ANNEXURE TO INDEPENDENT AUDITORS' REPORT (Contd.)**

# Meaning of Internal Financial Controls with reference to financial statements

6. A company's internal financial control with reference to consolidated financial statements is a process designed to provide reasonable assurance regarding the reliability of financial reporting and the preparation of consolidated financial statements for external purposes in accordance with generally accepted accounting principles. A company's internal financial control with reference to consolidated financial statements includes those policies and procedures that (1) pertain to the maintenance of records that, in reasonable detail, accurately and fairly reflect the transactions and dispositions of the assets of the company; (2) provide reasonable assurance that transactions are recorded as necessary to permit preparation of consolidated financial statements in accordance with generally accepted accounting principles, and that receipts and expenditures of the company are being made only in accordance with authorisations of management and directors of the company; and (3) provide reasonable assurance regarding prevention or timely detection of unauthorised acquisition, use, or disposition of the company's assets that could have a material effect on the consolidated financial statements.

# Inherent Limitations of Internal Financial Controls with reference to financial statements

7. Because of the inherent limitations of internal financial controls with reference to consolidated financial statements, including the possibility of collusion or improper management override of

controls, material misstatements due to error or fraud may occur and not be detected. Also, projections of any evaluation of the internal financial controls with reference to consolidated financial statements to future periods are subject to the risk that the internal financial control with reference to consolidated financial statements may become inadequate because of changes in conditions, or that the degree of compliance with the policies or procedures may deteriorate.

#### Opinion

8. In our opinion, the Holding Company, its subsidiary company and its associate company which are incorporated in India, have, in all material respects, an adequate internal financial controls system with reference to consolidated financial statements and such internal financial controls with reference to consolidated financial statements were operating effectively as at December 31, 2021, based on the internal control over financial reporting criteria established by the Holding Company considering the essential components of internal control stated in the Guidance Note on Audit of Internal Financial Controls Over Financial Reporting issued by the Institute of Chartered Accountants of India.

For Price Waterhouse Chartered Accountants LLP Firm Registration Number: 012754N/N500016

> Neeraj Sharma Partner Membership Number: 108391 UDIN: 22108391ADMYJA8404

Pune, February 24, 2022

### **Consolidated Balance Sheet as at December 31, 2021**

(All amounts in ₹ million, unless otherwise stated)

(All allounts in V lillion, unless otherwise stated)			
Particulars	Notes	As at December 31, 2021	As at December 31, 2020
ASSETS		Detember 51, 2021	December 51, 2020
I. Non-current assets			
Property, plant and equipment	3	2,819.53	2,907.53
Right-of-use assets	4	273.43	262.92
Capital work-in-progress	3	391.76	251.00
Other Intangible assets	5	13.41	13.71
Financial assets			
(a) Investments	6 (a)	697.48	662.32
(b) Trade receivables	7	145.36	166.41
(c) Loans	6 (b)	122.27	81.27
Deferred tax assets (net)	13 (a)	51.10	8.93
Assets for current tax (net)	13 (b)	162.57	127.24
Other non-current assets	11	214.59	8.07
Total non-current assets		4,891.50	4,489.40
II. Current assets		·	
Inventories	10	4,230.84	3,608.75
Financial assets			
(a) Trade receivables	7	2,779.83	2,667.59
(b) Cash and cash equivalents	8 (a)	565.65	870.68
(c) Bank balances other than (b) above	8 (b)	2,979.65	3,162.83
(d) Loans	6 (b)	27.08	18.73
(e) Other financial assets	9	101.24	102.85
Other current assets	12	517.95	481.03
Total Assets	12	16,093.74	15,401.86
		10,073.74	
EQUITY AND LIABILITIES			
EQUITY	14()	240.00	240.00
Equity share capital	14(a)	348.08	348.08
Other equity	14 (b)	9,760.30	8,558.10
Total Equity		10,108.38	8,906.18
LIABILITIES			
I. Non-current liabilities			
Lease liabilities	15	20.34	8.98
Provisions	19 (a)	516.67	453.51
Total non-current liabilities		537.01	462.49
II. Current liabilities			
Financial liabilities			
(a) Borrowings	16	-	600.00
(b) Lease liabilities	15	9.55	6.76
(c) Trade payables	17		
- Total outstanding dues of micro enterprises and		212.05	24.70
small enterprises		212.05	24.78
- Total outstanding dues of creditors other than		2 570 50	2 (02 82
micro enterprises and small enterprises (d) Other financial liabilities	18	2,579.50 827.15	2,602.82
Other current liabilities	18 20	827.15 1,261.71	667.39 1,453.74
Provisions	19 (b)	540.75	493.32
Current tax liabilities (net)	19 (b) 13 (b)	17.64	184.38
Total current liabilities	13 (0)	5,448.35	6,033.19
			/
Total Liabilities		5,985.36	6,495.68
Total Equity and Liabilities		16,093.74	15,401.86
Summary of significant accounting policies	1	. —	
The accompanying notes are an integral part of these consolida	ted financia	statements.	

The accompanying notes are an integral part of these consolidated financial statements.

This is the Consolidated Balance Sheet referred to in our report of even date.

For Price Waterhouse Chartered Accountants LLP Firm Registration Number: 012754N/N500016

For and on behalf of the Board of Directors

Neeraj Sharma Partner Membership No.: 108391

Place : Pune Date : February 24, 2022 Managing Director (DIN : 07475640) Place : Pune

Gaurav Swarup Chairman

Place : Kolkata

Rajeev Jain

(DIN:00374298)

D. N. Damania Director (DIN : 00403834) Place : Pune Milind Khadilkar Chief Financial Officer Place : Pune Mahesh Bhave Company Secretary Place : Pune

Date: February 24, 2022



### Consolidated Statement of Profit and Loss for the year ended December 31, 2021

(All amounts in ₹ million, unless otherwise stated)

Particulars	Notes	Year ended December 31, 2021	Year ended December 31, 2020
Income		December 51, 2021	Determber 51, 2020
Revenue from operations	21	14,972.91	12,081.15
Other income	22	336.94	290.28
Total Income		15,309.85	12,371.43
Expenses			
Cost of materials consumed	23	7,212.55	5,512.66
Purchases of stock-in-trade	24	1,353.31	970.63
Changes in inventories of finished goods,			
work-in-progress and stock-in-trade	25	(641.61)	(278.11)
Employee benefits expense	26	2,153.75	1,862.43
Finance costs	27	50.40	33.94
Depreciation and amortisation expense	28	435.34	417.70
Other expenses	29	2,800.24	2,335.63
Total Expenses		13,363.98	10,854.88
Profit before share of net profit of associate accounted			
for using the equity method and tax		1,945.87	1,516.55
Share of net profit of associate accounted for using the		,	,
equity method		64.20	53.02
Profit before tax & Exceptional items		2,010.07	1,569.57
Tax expense		,	,
Current tax	13 (b)	560.50	421.79
Tax settlement relating to previous years	13 (b) (i)	-	190.38
Deferred tax	13 (a), (b)	(44.32)	19.56
Total tax expense		516.18	631.73
Profit for the year		1,493.89	937.84
Other comprehensive income			
Items that will not be reclassified to profit or loss			
Remeasurement of post-employment benefit obligations	33	8.54	(50.43)
Income tax relating to items that will not be reclassified			
to profit or loss	13 (a), (b)	(2.15)	12.69
Share of Other comprehensive income of associate			
accounted for using the equity method		(2.21)	(2.13)
Total other comprehensive income for the year, net of tax		4.18	(39.87)
Total comprehensive income for the year		1,498.07	897.97
Earnings per equity share			
Basic and Diluted (face value of ₹ 10/- each)	30	42.92	26.94
	~ ~		

Summary of significant accounting policies

1 The accompanying notes are an integral part of these consolidated financial statements.

This is the Consolidated Statement of Profit and Loss referred to in our report of even date.

For Price Waterhouse Chartered Accountants LLP Firm Registration Number: 012754N/N500016

Neeraj Sharma Partner Membership No.: 108391

Place : Pune Date: February 24, 2022 For and on behalf of the Board of Directors

Gaurav Swarup Chairman (DIN:00374298) Place : Kolkata Rajeev Jain Managing Director (DIN:07475640) Place : Pune

Director (DIN:00403834) Place : Pune Milind Khadilkar Chief Financial Officer Place: Pune Mahesh Bhave Company Secretary Place : Pune

D. N. Damania

Date: February 24, 2022

### Consolidated Statement of Changes in Equity for the year ended December 31, 2021

(All amounts in ₹ million, unless otherwise stated)

#### A. Equity Share Capital

	Notes	
As at January 1, 2020		348.08
Change in equity share capital	14 (a)	-
As at December 31, 2020		348.08
Change in equity share capital	14 (a)	-
As at December 31, 2021		348.08

#### B. Other equity [Refer note 14 (b)]

	Capital reserve	Capital redemption reserve	Securities premium	General reserve	Amalgamation reserve	Retained earnings	Total
As at January 1, 2020	0.09	0.10	3.20	1,085.97	0.06	6,849.17	7,938.56
Profit for the year	-	-	-	-	-	937.84	937.84
Other Comprehensive Income							
Remeasurement of post-employment							
benefit obligations (net of tax)	-	-	-	-	-	(39.87)	(39.87)
Transactions with owners in their capacity as owners:							
Dividends paid	-	-	-	-	-	(278.46)	(278.46)
As at December 31, 2020	0.09	0.10	3.20	1,085.97	0.06	7,468.68	8,558.10

	Capital reserve	Capital redemption reserve	Securities premium	General reserve	Amalgamation reserve	Retained earnings	Total
As at January 1, 2021	0.09	0.10	3.20	1,085.97	0.06	7,468.68	8,558.10
Profit for the year	-	-	-	-	-	1,493.89	1,493.89
Other Comprehensive Income							
Remeasurement of post-employment							
benefit obligations (net of tax)	-	-	-	-	-	4.18	4.18
Transactions with owners in their							
capacity as owners:							
Dividends paid	-	-	-	-	-	(295.87)	(295.87)
As at December 31, 2021	0.09	0.10	3.20	1,085.97	0.06	8,670.88	9,760.30

The above Consolidated Statement of Changes in Equity should be read in conjunction with the accompanying notes. This is the Consolidated Statement of Changes in Equity referred to in our report of even date.

For Price Waterhouse Chartered Accountants LLP Firm Registration Number: 012754N/N500016

Neeraj Sharma Partner Membership No.: 108391

Place : Pune Date : February 24, 2022 For and on behalf of the Board of Directors

Gaurav Swarup Chairman (DIN : 00374298) Place : Kolkata Rajeev Jain Managing Director (DIN : 07475640) Place : Pune Date : February 24, 2022 D. N. Damania Director (DIN : 00403834) Place : Pune Milind Khadilkar Chief Financial Officer Place : Pune Mahesh Bhave Company Secretary Place : Pune



# Consolidated Statement of Cash Flows for the year ended December 31, 2021

(All amounts in ₹ million, unless otherwise stated)

	Particulars	Year e December		Year er December	
А.	Cash flow from operating activities	December	51,2021	December	51,2020
11.	Profit before tax		2,010.07		1,569.57
	Adjustments for :		2,010.07		1,507.57
	Depreciation and amortisation expense	435.34		417.70	
		433.34		41/./0	
	Net Gain/loss on disposal of property,	3.69		8.40	
	plant and equipment Finance costs	50.40		33.94	
	Interest income				
	Fair value (gain) / loss in derivative	(195.76)		(192.72)	
	financial instruments	5 ( )		(8.20)	
		5.64		(8.20)	
	Sundry credit balances and provisions	(2.77)		(21.05)	
	no longer required, written back	(3.77)		(21.05)	
	Unrealised foreign exchange (gain) / loss	(11.91)		3.77	
	Allowance for doubtful receivables	30.86		91.91	
	Share of net profit of associates	(64.20)		(53.02)	
			250.29		280.73
	Operating profit before working capital change	S	2,260.36		1,850.30
	Adjustment for changes in working capital: (Increase) / decrease in operating assets: Inventories Trade receivables Loans Other assets Increase / (decrease) in operating liabilities: Trade payables Other financial liabilities Other liabilities Provisions Cash generated from operations Income taxes paid Net cash flows generated from operating activity	(622.09) (103.69) (49.35) (256.28) 183.62 47.76 (192.03) 119.13	(872.93) 1,387.43 (762.57) 624.86	(360.32) 178.06 2.52 159.75 215.13 53.25 21.57 5.65	275.61 2,125.91 (411.34) 1,714.57
	Cash flows from investing activities Purchase of property, plant and equipment and intangible assets Proceeds from disposal of property, plant and equipment Investment in fixed deposits Redemption of fixed deposits Interest received Income from trade investments (non-current) t cash flows generated from/(used in)	(382.19) 6.58 (8,411.75) 8,597.07 191.72 26.83	20.24	(497.87) 2.79 (3,832.52) 3,087.23 202.11 32.71	(1.005.55)
ınv	esting activities (B)		28.26		(1,005.55)

### Consolidated Statement of Cash Flows for the year ended December 31, 2021 (Contd.)

(All amounts in ₹ million, unless otherwise stated)

Particulars	Year ended December 31, 2021	Year er December 3	
C. Cash flows from financing activities			
Proceeds from current borrowings	800.00	1,200.00	
Repayment of current borrowings	(1,400.00)	(1,200.00)	
Interest paid	(47.69)	(32.25)	
Repayment of lease liabilities	(10.65)	(7.20)	
Dividends paid	(295.87)	(278.46)	
Net cash flows used in financing activities (C)	(954.21)		(317.91)
Net increase / (decrease) in Cash and cash			
equivalents (A+B+C)	(301.09)		391.11
Cash and cash equivalents at the beginning of the ye	ear 870.68		483.95
Effects of exchange rate changes on cash and cash e	quivalents (3.94)		(4.38)
Cash and cash equivalents at the end of the year	565.65		870.68

Reconciliation of Cash and cash equivalents as per Consolidated Statement of Cash Flows					
Cash and cash equivalents as per above comprise of following:	As at	As at			
	December 31, 2021	December 31, 2020			
Cash and cash equivalents [Refer note 8 (a)] Balances as per Consolidated Statement of Cash Flows	565.65	870.68			

Notes:

- (i) Consolidated Statement of Cash Flows has been prepared under the 'Indirect Method' in accordance with 'Ind AS 7: Statement of Cash Flows'.
- (ii) Refer note 16 for Net debt reconciliation.

The above Consolidated Statement of Cash Flows should be read in conjunction with the accompanying notes.

This is the Consolidated Statement of Cash Flows referred to in our report of even date.

For Price Waterhouse Chartered Accountants LLP Firm Registration Number: 012754N/N500016	For and on behalf of the Board of Directors	
	Gaurav Swarup Chairman (DIN : 00374298)	D. N. Damania Director (DIN : 00403834) Place : Pune
Neeraj Sharma Partner Membership No.: 108391	Place : Kolkata Rajeev Jain Managing Director (DIN : 07475640)	Milind Khadilkar Chief Financial Officer Place : Pune
Place : Pune Date : February 24, 2022	Place : Pune Date : February 24, 2022	Mahesh Bhave Company Secretary Place : Pune



(All amounts in ₹ million, unless otherwise stated)

### Background:

KSB Limited (the 'Company') is a public limited Company domiciled in India with its registered office located at Office No. 601, Runwal R-Square, L.B.S Marg, Mulund (West), Mumbai – 400 080. The Company is listed on Bombay Stock Exchange (BSE) and National Stock Exchange (NSE). The Company is engaged in the business of manufacture of different types of power-driven pumps and industrial valves. Castings are mainly produced for captive consumption. CIN of the Company is L29120MH1960PLC011635.

The consolidated financial statements comprise the financial statements of KSB Limited and its subsidiary company (jointly referred to as the 'Group') and its associate company (Refer Note 35 to the attached consolidated financial statements).

The consolidated financial statements have been authorized for issue by the Board of Directors on February 24, 2022.

### 1. Summary of significant accounting policies :

This note provides a list of the significant accounting policies adopted in the preparation of these consolidated financial statements. These policies have been consistently applied to all the years presented, unless otherwise stated.

#### (a) Basis of preparation

(i) Compliance with Ind AS

The consolidated financial statements comply in all material aspects with Indian Accounting Standards (Ind AS) notified under Section 133 of the Companies Act, 2013 (the Act) [Companies (Indian Accounting Standards) Rules, 2015, as amended from time to time] and other relevant provisions of the Act.

(ii) Historical cost convention

The consolidated financial statements have been prepared on a historical cost basis, except for the following:

- Certain financial assets and liabilities (including derivative instruments) that are measured at fair value
- Defined benefit plans plan assets measured at fair value.

All assets and liabilities have been classified as current or non-current as per the Group's operating cycle and other criteria set out in the Schedule III of the Companies Act, 2013. Based on the nature of products and the time between the acquisition of assets for processing and their realisation in cash and cash equivalents, the Group has ascertained its operating cycle as 12 months for the purpose of current and non-current classification of assets and liabilities.

(b) New and amended standards adopted by the Group

The Group has adopted the following amendments to Ind AS with effect from January 1, 2021:

- Definition of Material amendments to Ind AS 1 'Presentation of Financial Statements' and Ind AS 8 'Accounting Policies, Changes in Accounting Estimates and Errors'
- Definition of a Business amendments to Ind AS 103 'Business Combinations'
- COVID-19 related concessions amendments to Ind AS 116 'Leases'

The amendments listed above did not have any impact on the amounts recognised in prior periods and are not expected to significantly affect the current or future periods.

(All amounts in ₹ million, unless otherwise stated)

### (c) Segment reporting

Operating segments are reported in a manner consistent with the internal reporting provided to the chief operating decision maker. The chief operating decision maker is the Group's board of directors. Refer note 34 for segment information presented.

- (d) Principles of consolidation and equity accounting
  - (i) Subsidiaries

Subsidiaries are all entities (including structured entities) over which the group has control. The group controls an entity when the group is exposed to, or has rights to, variable returns from its involvement with the entity and has the ability to affect those returns through its power to direct the relevant activities of the entity. Subsidiaries are fully consolidated from the date on which control is transferred to the group. They are deconsolidated from the date that control ceases. The acquisition method of accounting is used to account for business combinations by the group. The group combines the financial statements of the company and its subsidiary line by line adding together like items of assets, liabilities, equity, income and expenses. Intercompany transactions, balances and unrealised gains on transactions between group companies are eliminated. Unrealised losses are also eliminated unless the transaction provides evidence of an impairment of the transferred asset. Accounting policies of subsidiaries have been changed where necessary to ensure consistency with the policies adopted by the group.

(ii) Associates

Associates are all entities over which the group has significant influence but not control or joint control. This is generally the case where the group holds between 20% and 50% of the voting rights. Investments in associates are accounted for using the equity method of accounting after initially being recognised at cost.

(iii) Equity method

Under the equity method of accounting, the investments are initially recognised at cost and adjusted thereafter to recognise the group's share of the post-acquisition profits or losses of the investee in profit and loss, and the group's share of other comprehensive income of the investee in other comprehensive income. Dividends received or receivable from associates are recognised as a reduction in the carrying amount of the investment. When the group's share of losses in an equity-accounted investment equals or exceeds its interest in the entity, including any other unsecured long-term receivables, the group does not recognise further losses, unless it has incurred obligations or made payments on behalf of the other entity. Unrealised gains on transactions between the group and its associates are eliminated to the extent of the group's interest in this entity. Unrealised losses are also eliminated unless the transaction provides evidence of an impairment of the asset transferred. Accounting policies of equity accounted investees have been changed where necessary to ensure consistency with the policies adopted by the group. The carrying amount of equity accounted investments are tested for impairment in accordance with the policy of the Group.

- (e) Foreign currency translation
  - (i) Functional and presentation currency

Items included in the consolidated financial statements of the Group are measured using the currency of the primary economic environment in which the entity operates (the 'functional currency'). The consolidated financial statements are presented in Indian rupee ₹, which is the Group's functional and presentation currency.



(All amounts in ₹ million, unless otherwise stated)

(ii) Transactions and balances

Foreign currency transactions are translated into the functional currency using the exchange rates at the dates of the transactions. Foreign exchange gains and losses resulting from the settlement of such transactions and from the translation of monetary assets and liabilities denominated in foreign currencies at year end are recognised in profit and loss and are presented in the Consolidated Statement of Profit and Loss on a net basis.

Non-monetary items that are measured in terms of historical cost in a foreign currency are translated using the exchange rates at the dates of the initial transactions.

(f) Revenue recognition

Ind AS 115 Revenue from Contracts with Customers deals with revenue recognition and establishes principles for reporting useful information to users of consolidated financial statements about the nature, amount, timing and uncertainty of revenue and cash flows arising from an entity's contracts with customers. Revenue is recognised when a customer obtains control of a promised good or service and thus has the ability to direct the use and obtain the benefits from the good or service in an amount that reflects the consideration to which the entity expects to be entitled in exchange for those goods and services.

The five-step process must be applied before revenue can be recognised:

- (i) identify contracts with customers
- (ii) identify the separate performance obligation
- (iii) determine the transaction price of the contract
- (iv) allocate the transaction price to each of the separate performance obligations, and
- (v) recognise the revenue as each performance obligation is satisfied.
- (i) Revenue from sale of products

The Group accounts for a contract when it has approval and commitment from parties involved, the rights of the parties are identified, payment terms are identified, the contract has commercial substance and collectability of consideration is probable.

Group generate revenue from sale of pumps, valves and related support services. The Group may promise to provide distinct goods or services within a contract, for example when a contract covers multiple promises (e.g., supply of pumps, motors and spares), in which case the Group separates the contract into more than one performance obligation. If a contract is separated into more than one performance obligation, the Group allocates the total transaction price to each performance obligation on the basis of the relative standalone selling price of each distinct product or service promised in the contract. Where standalone selling price is not observable, the Group uses the expected cost-plus margin approach to allocate the transaction price to each distinct performance obligation.

The Group assesses for the timing of revenue recognition in case of each distinct performance obligation. The Group first assesses whether the revenue can be recognized over time as it performs if any of the following criteria is met:

- (a) The customer simultaneously consumes the benefits as the Group performs, or
- (b) The customer controls the work-in-progress, or
- (c) The Group's performance does not create an asset with alternative use to the Group and the Group has right to payment for performance completed till date

If none of the criteria above are met, the Group recognizes revenue at a point-in-time. The point-in-time is determined when the control of the goods or services is transferred which is generally determined based on when the significant risks and rewards of ownership are transferred to the customer. Apart from this, the Group

(All amounts in ₹ million, unless otherwise stated)

also considers its present right to payment, the legal title to the goods, the physical possession and the customer acceptance in determining the point in time where control has been transferred.

The Group uses input method to measure the progress for contracts because it best depicts the transfer of control to the customer which occurs as it incurs costs on contracts. Under the input method measure of progress, the extent of progress towards completion is measured based on the ratio of costs incurred to date to the total estimated costs at completion of the performance obligation. Revenues, including estimated fees or profits, are recorded proportionally as costs are incurred.

Due to the nature of the work required to be performed on performance obligations, the estimation of total revenue and cost at completion is complex, subject to many variables and requires significant judgment. It is common for project contracts to contain penalties, bonuses or other provisions that can either increase or decrease the transaction price. These variable amounts generally are awarded upon achievement of certain performance metrics, program milestones or cost targets and may be based upon customer discretion.

The Group estimates variable consideration using expected value method of probability-weighted values at an amount to which it expects to be entitled. The Group includes estimated amounts in the transaction price to the extent it is probable that a significant reversal of cumulative revenue recognized will not occur when the uncertainty associated with the variable consideration is resolved. The estimates of variable consideration and determination of whether to include estimated amounts in the transaction price are based largely on an assessment of the anticipated performance and all information (historical, current and forecasted) that is reasonably available.

Contracts are modified to account for changes in contract specifications and requirements. The Group considers contract modifications to exist when the modification either creates new or changes the existing enforceable rights and obligations. Most of the contract modifications are for goods or services that are not distinct from the existing contract due to the significant integration service provided in the context of the contract and are accounted for as if they were part of that existing contract. The effect of a contract modification on the transaction price and measure of progress for the performance obligation to which it relates, is recognized as an adjustment to revenue (either as an increase in or a reduction of revenue) on a cumulative catch-up basis.

When estimates of total costs to be incurred exceed total estimates of revenue to be earned on a performance obligation related to a contract, a provision for the entire loss on the performance obligation is recognized in the period.

Revenue recognised at a point-in-time

For sale of products, revenue is recognised at point in time when control of goods is transferred to the customer - based on delivery terms, payment terms, customer acceptance and other indicators of control as mentioned above.

(ii) Revenue from sale of services

Group generate revenue from sale of pumps, valves and related support services. Revenue from services is recognised in the accounting period in which the services are rendered.

(iii) Other operating revenue

Revenue comprising of income from ancillary activities incidental to the operations of the Group is recognized when the right to receive the income is established as per the terms of the contract. Revenue from export incentives majorly comprises of Duty drawback and Merchandise Export Incentive Scheme (MEIS) which are recognised on an accrual basis at specified rates. Refer note 21.



(All amounts in ₹ million, unless otherwise stated)

### (iv) Other income Interest income: Interest income is accrued on a time basis, by reference to the principal outstanding and at the effective interest rate applicable. Interest income is included in Other income in the Consolidated Statement of Profit and Loss. Dividends: Dividends are recognised in the Consolidated Statement of Profit and Loss only when the right to receive payment is established, it is probable that the economic benefits associated with the dividend will flow to the Group, and the amount of the dividend can be measured reliably. (g) Income tax The income tax expense or credit for the period is the tax payable on the current period's taxable income based on the applicable income tax rate for each jurisdiction adjusted by changes in deferred tax assets and liabilities attributable to temporary differences and to unused tax losses. The current income tax charge is calculated on the basis of the tax laws enacted or substantively enacted at the end of the reporting period. Management periodically evaluates positions taken in tax returns with respect to situations in which applicable tax regulations is subject to interpretation. It establishes provisions where appropriate on the basis of amounts expected to be paid to the tax authorities. Deferred income tax is provided in full, using the liability method, on temporary differences arising between the tax bases of assets and liabilities and their carrying amounts in the consolidated financial statements. Deferred income tax is also not accounted for if it arises from initial recognition of an asset or liability in a transaction other than a business combination that at the time of the transaction affects neither accounting profit nor taxable profit (tax loss). Deferred income tax is determined using tax rates (and laws) that have been enacted or substantially enacted by the end of the reporting period and are expected to apply when the related deferred income tax asset is realised or the deferred income tax liability is settled. Deferred tax assets are recognised for all deductible temporary differences and unused tax losses only if it is probable that future taxable amounts will be available to utilise those temporary differences and losses. Deferred tax assets and liabilities are offset when there is a legally enforceable right to offset current tax assets and liabilities and when the deferred tax balances relate to the same taxation authority. Current tax assets and tax liabilities are offset where the entity has a legally enforceable right to offset and intends either to settle on a net basis, or to realise the asset and settle the liability simultaneously. Current and deferred tax is recognised in Consolidated Statement of Profit and Loss, except to the extent that it relates to items recognised in other comprehensive income or directly in equity. In this case, the tax is also recognised in other comprehensive income or directly in equity, respectively. (h) Government grants

Grants from the government are recognised at their fair value where there is a reasonable assurance that the grant will be received, and the Group will comply with all attached conditions. Government grants relating to income are recognised in the Consolidated Statement of Profit and Loss. Refer note 1(f)(iii) for accounting policy related to Duty drawback and Merchandise Export Incentive Scheme (MEIS).

When government or related institutions provide concession in interest on borrowings or loans availed by the Group from financial institutions, such interest concession is regarded as a government grant. The Group accounts for the interest paid at concessional rate on packing credit facility availed for export of goods.

(i) Leases

> Effective January 1, 2020, the Group has adopted Ind AS 116 - Leases, using the 'Modified Retrospective Approach' for transition from Ind AS 17 - Leases, with no impact to the retained earnings as at January 1, 2020. Accordingly, the comparatives have not been retrospectively adjusted.

(All amounts in ₹ million, unless otherwise stated)

#### As a lease:

Leases are recognised as a right-of-use asset and a corresponding liability at the date at which the leased asset is available for use by the Group. Each lease payment is allocated between the principal (liability) and finance cost. The finance cost is charged to the Consolidated Statement of Profit and Loss over the lease period so as to produce a constant periodic rate of interest on the remaining balance of the liability for each period.

Assets and liabilities arising from a lease are initially measured on a present value basis. Lease liabilities include the net present value of the fixed payments (including in-substance fixed payments), less any lease incentives receivable.

Lease payments to be made under reasonably certain extension options are also included in the measurement of the liability. The lease payments are discounted using the interest rate implicit in the lease. If that rate cannot be readily determined, the lessee's incremental borrowing rate is used, being the rate that the lessee would have to pay to borrow the funds necessary to obtain an asset of similar value in a similar economic environment with similar terms and conditions.

Right-of-use assets are measured at cost comprising the following:

- the amount of the initial measurement of lease liability
- any lease payments made at or before the commencement date less any lease incentives received
- any initial direct costs, and
- restoration costs.

Right-of-use asset is depreciated over the shorter of the asset's useful life and the lease term on a straight-line basis. If the Group is reasonably certain to exercise a purchase option, the right-of-use asset is depreciated over the underlying asset's useful life.

Payments associated with short-term leases and leases of low-value assets are recognised on a straight-line basis as an expense in the Consolidated Statement of Profit and Loss. Short-term leases are leases with a lease term of 12 months or less.

(j) Impairment of assets

The management periodically assesses, using external and internal sources, whether there is an indication that an asset may be impaired. If an asset is impaired, the Group recognises an impairment loss as the excess of the carrying amount of the asset over the recoverable amount. Recoverable amount is higher of an asset's or cash generating unit's net selling price and its value in use. Value in use is the present value of estimated future cash flows expected to arise from the continuing use of an asset and from its disposal at the end of its useful life. An impairment loss is reversed to the extent that the asset's carrying amount does not exceed the carrying amount that would have been determined if no impairment loss had previously been recognised.

(k) Cash and cash equivalents

For the purpose of presentation in the Statement of Cash Flows, cash and cash equivalents include cash on hand, balances with banks in current accounts and EEFC accounts, fixed deposits with banks with original maturities of three months or less that are readily convertible to known amounts of cash and which are subject to an insignificant risk of changes in value, and bank overdrafts. Bank overdrafts are shown within borrowings in current liabilities in the consolidated balance sheet. Other bank balances include fixed deposits with original maturities of more than three months and earmarked accounts which includes unpaid dividend.

(l) Trade receivables

Trade receivables are amounts due from customers for goods sold and services performed in the ordinary course of business. Trade receivables are recognised initially at fair value and subsequently measured at amortised cost using the effective interest method, less provision for impairment and liquidated damages.



(All amounts in ₹ million, unless otherwise stated)

(m) Borrowing costs

Borrowing costs that are directly attributable to the acquisition, construction or production of a qualifying asset are capitalised as part of the cost of that asset. Other borrowing costs are recognised as an expense in the year in which they are incurred.

(n) Inventories

Inventories are valued at the lower of cost and net realisable value.

Cost of raw materials, components, stores, spares, loose tools and traded goods comprises cost of purchases. Cost of work-in progress and finished goods comprises direct materials, direct labour and an appropriate proportion of variable and fixed overhead expenditure, the latter being allocated on the basis of normal operating capacity. Cost of inventories also include all other costs incurred in bringing the inventories to their present location and condition. Costs are assigned to individual items of inventory on the basis of weighted average basis. Costs of purchased inventory are determined after deducting rebates and discounts. Net realisable value is the estimated selling price in the ordinary course of business less the estimated costs of completion and the estimated costs necessary to make the sale.

- (o) Financial assets
  - (i) Classification

The Group classifies its financial assets in the following measurement categories:

- those to be measured subsequently at fair value (either through other comprehensive income, or through profit or loss), and
- those measured at amortised cost.

The classification depends on the entity's business model for managing the financial assets and the contractual terms of the cash flows.

For assets measured at fair value, gains and losses will either be recorded in profit or loss or other comprehensive income. For investments in debt instruments, this will depend on the business model in which the investment is held.

For investments in equity instruments, this will depend on whether the Group has made an irrevocable election at the time of initial recognition to account for the equity investment at fair value through other comprehensive income.

The Group reclassifies debt investments when and only when its business model for managing those assets changes.

(ii) Measurement

At initial recognition, the Group measures a financial asset at its fair value plus, in the case of a financial asset not at fair value through profit or loss, transaction costs that are directly attributable to the acquisition of the financial asset. Transaction costs of financial assets carried at fair value through profit or loss are expensed in Consolidated Statement of Profit and Loss.

Financial assets with embedded derivatives are considered in their entirety when determining whether their cash flows are solely payment of principal and interest.

#### Debt instruments

Subsequent measurement of debt instruments depends on the Group's business model for managing the asset and the cash flow characteristics of the asset. The Group classifies its debt instruments as follows:

(All amounts in ₹ million, unless otherwise stated)

• Amortised cost: Assets that are held for collection of contractual cash flows where those cash flows represent solely payments of principal and interest are measured at amortised cost. A gain or loss on a debt investment that is subsequently measured at amortised cost and is not part of a hedging relationship is recognised in profit or loss when the asset is derecognised or impaired. Interest income from these financial assets is included in other income using the effective interest rate method.

#### Equity instruments

The Group subsequently measures equity investment at fair value. The Group's Management elects to present fair value gains and losses on equity investments in other comprehensive income on an instrument by instrument basis.

(iii) Impairment of financial assets

The Group assesses on a forward-looking basis the expected credit loss associated with its assets carried at amortised cost. The impairment methodology applied depends on whether there has been a significant increase in credit risk. Refer note 39(A) for details of credit risk.

For trade receivables, the Group applies the simplified approach permitted by Ind AS 109 Financial Instruments, which requires expected lifetime losses to be recognised from initial recognition of the receivables.

(iv) Derecognition of financial assets

A financial asset is derecognised only when

- The Group has transferred the rights to receive cash flows from the financial asset or
- retains the contractual rights to receive the cash flows of the financial asset but assumes a contractual obligation to pay the cash flows to one or more recipients.

Where the entity has transferred an asset, the Group evaluates whether it has transferred substantially all risks and rewards of ownership of the financial asset. In such cases, the financial asset is derecognised. Where the entity has not transferred substantially all risks and rewards of ownership of the financial asset, the financial asset is not derecognised.

Where the entity has neither transferred a financial asset nor retains substantially all risks and rewards of ownership of the financial asset, the financial asset is derecognised if the Group has not retained control of the financial asset. Where the Group retains control of the financial asset, the asset is continued to be recognised to the extent of continuing involvement in the financial asset.

(p) Derivatives

The Group enters into certain derivative contracts to hedge risks which are not designated as hedges. Such contracts are accounted for at fair value through profit or loss.

(q) Offsetting financial instruments

Financial assets and liabilities are offset, and the net amount is reported in the consolidated balance sheet where there is a legally enforceable right to offset the recognised amounts and there is an intention to settle on a net basis or realise the asset and settle the liability simultaneously. The legally enforceable right must not be contingent on future events and must be enforceable in the normal course of business and in the event of default, insolvency or bankruptcy of the Group or the counterparty.

(r) Property, plant and equipment

Freehold land is stated at historical cost. All other items of property, plant and equipment are stated at historical cost less depreciation. Historical cost includes expenditure that is directly attributable to the acquisition of the items.



(All amounts in ₹ million, unless otherwise stated)

Subsequent costs are included in the asset's carrying amount or recognised as a separate asset, as appropriate, only when it is probable that future economic benefits associated with the item will flow to the Group and the cost of the item can be measured reliably. The carrying amount of any component accounted for as a separate asset is derecognised when replaced. All other repairs and maintenance are charged to the Consolidated Statement of Profit and Loss during the reporting period in which they are incurred.

Depreciation methods, estimated useful lives and residual value

Depreciation is provided on the straight-line method/ written down value method over the useful lives of assets which has been assessed as under the technical advice, taking into account the nature of the asset, the estimated usage of the asset, the operating conditions of the asset, past history of replacement, maintenance support, etc., which are different from those prescribed in Schedule II to the Companies Act, 2013 (Act) except for server and networking (SLM) and furniture and fixtures (WDV) which are same as prescribed in Schedule II to the Act. Estimated useful lives of assets are as follows:

Asset	Useful life		
Buildings	43 to 90 years (WDV)		
Plant and equipment	09 to 21 years (SLM)		
Vehicles	05 to 11 years (WDV)		
Office equipment	10 years (SLM)		
Computer equipment	06 years (SLM)		

The property, plant and equipment acquired under finance leases is depreciated over the asset's useful life or over the shorter of the asset's useful life and the lease term if there is no reasonable certainty that the Group will obtain ownership at the end of the lease term. Leasehold land and assets taken on lease are amortized over the period of the lease.

The asset's residual values and useful lives are reviewed and adjusted if appropriate, at the end of the reporting period.

An asset's carrying amount is written down immediately to its recoverable amount if the asset's carrying amount is greater than its estimated recoverable amount.

Net gains or net losses on disposals are determined by comparing proceeds with carrying amount. These are included in the Consolidated Statement of Profit and Loss under other income or other expenses respectively.

(s) Intangible assets

Intangible assets are stated at acquisition cost net of tax/ duty credits availed, if any, and net of accumulated amortisation. Gains or losses arising from the retirement or disposal of an intangible asset are determined as the difference between the net disposal proceeds and the carrying amount of the asset and recognised as income or expense in the Consolidated Statement of Profit and Loss. Intangible assets are amortized on the straight-line method as follows:

Asset	Useful life
Rights, techniques, process	7 to 10 years
Computer software	3 years

(All amounts in ₹ million, unless otherwise stated)

(t) Trade and other payables

These amounts represent liabilities for goods and services provided to the Group prior to the end of financial year which are unpaid. Trade and other payables are unsecured and are presented as current liabilities unless payment is not due within operating cycle determined by the Group after the reporting period. They are recognised initially at their fair value and subsequently measured at amortised cost using the effective interest method.

(u) Provisions and Contingent liabilities

Provisions are recognised when the Group has a present, legal or constructive obligation as a result of a past event and it is probable that an outflow of resources will be required to settle the obligation, and a reliable estimate of the amount of the obligation can be made. Provisions are determined based on the best estimate required to settle the obligation at the Balance Sheet date. Provisions are reviewed at each Balance Sheet date and adjusted to reflect current best estimates. Provisions are not recognised for future operating losses. Provision for warranty is computed as a percentage of sales based on the past trends observed.

Contingent liabilities are disclosed by way of a note to the consolidated financial statements when there is a possible obligation arising from past events, the existence of which will be confirmed only by the occurrence or non-occurrence of one or more uncertain future events not wholly within the control of the Group or a present obligation that arises from past events where it is either not probable that an outflow of resources will be required to settle or a reliable estimate of the amount cannot be made.

- (v) Employee benefits
  - (i) Short-term obligations

Liabilities for wages and salaries, including non-monetary benefits that are expected to be settled wholly within 12 months after the end of the period in which the employees render the related service are recognised in respect of employees' services up to the end of the reporting period and are measured at the amounts expected to be paid when the liabilities are settled. The liabilities are presented as current employee benefit obligations in the consolidated balance sheet.

(ii) Other long-term employee benefit obligations

The liabilities for Other long-term employee benefits such as long service award, privileged leave and sick leave are not expected to be settled wholly within 12 months after the end of the period in which the employees render the related service. They are therefore measured as the present value of expected future payments to be made in respect of services provided by employees up to the end of the reporting period using the projected unit credit method. The benefits are discounted using the market yields at the end of the reporting period that have terms approximating to the terms of the related obligation. Remeasurements as a result of experience adjustments and changes in actuarial assumptions are recognised in the Consolidated Statement of Profit and Loss. The obligations are presented as current liabilities in the consolidated balance sheet if the entity does not have an unconditional right to defer settlement for at least twelve months after the reporting period, regardless of when the actual settlement is expected to occur.

(iii) Post-employment obligations

The Group operates the following post-employment schemes:

- (a) Definedbenefit plans-gratuity and superannuation
- (b) Defined contribution plans provident fund



(All amounts in ₹ million, unless otherwise stated)

	(a)	Defi	ned benefit plans - gratuity and superannuation
		(i)	Gratuity
			The Group provides for gratuity, a defined benefit plan (the "Gratuity Plan") covering eligible employees in accordance with the Payment of Gratuity Act, 1972, as amended from time to time. The Gratuity Plan provides a lump sum payment to vested employees at retirement, death or termination of employment, of an amount based on the respective employee's salary and the tenure of employment.
			The liability or asset recognised in the consolidated balance sheet in respect of defined benefit gratuity plans is the present value of the defined benefit obligation at the end of the reporting period less the fair value of plan assets. The defined benefit obligation is calculated annually by actuaries using the projected unit credit method.
			The present value of the defined benefit obligation is determined by discounting the estimated future cash outflows by reference to market yields at the end of the reporting period on government bonds that have terms approximating to the terms of the related obligation.
			The net interest cost is calculated by applying the discount rate to the net balance of the defined benefit obligation and the fair value of plan assets. This cost is included in finance cost in the Consolidated Statement of Profit and Loss.
			Remeasurement gains and losses arising from experience adjustments and changes in actuarial assumptions are recognised in the period in which they occur, directly in other comprehensive income. They are included in retained earnings in the Consolidated Statement of Changes in Equity and in the Consolidated Balance Sheet.
			Changes in the present value of the defined benefit obligation resulting from plan amendments or curtailments are recognised immediately in the Consolidated Statement of Profit and Loss as past service cost.
		(ii)	Superannuation
			Superannuation is a benefit to certain employees (depending on the grade / category of the employee and completed years of service) per month for each completed year of service.
	(b)	Defi	ned Contribution Plans
		fund have	Group pays provident fund contributions for all employees to publicly administered provident ds as per local regulations. The Group has no further payment obligations once the contributions e been paid. The contributions are accounted for as defined contribution plans and the contributions recognised as employee benefits expense when they are due.
(w)	Divid	ends	
		~	recognizes provision for Dividend and the tax thereupon, if any, once the Dividend is approved by olders in the annual general meeting.
(x)	Cont	ribute	ed equity
	Equit	y shai	res are classified as equity.
			al costs directly attributable to the issue of new shares are shown in equity as a deduction, net of tax, roceeds.

(All amounts in ₹ million, unless otherwise stated)

(y)	Earnings per share	
	(i) Basic Earnings per share	
	Basic earnings per share is calculated by dividing:	
	• the net profit for the period attributable to equity shareholders	
	• by the weighted average number of equity shares outstanding during the financial year.	
	Earnings considered in ascertaining the Group's earnings per share is the net profit for the period after deducting any attributable tax thereto for the period. The weighted average number of equity shares outstanding during the period and for all periods presented is adjusted for events, such as bonus shares, other than the conversion of potential equity shares that have changed the number of equity shares outstanding, without a corresponding change in resources.	
	(ii) Diluted Earnings per share	
	Diluted earnings per share adjusts the figures used in the determination of basic earnings per share to take into account:	
	• the after-income tax effect of interest and other financing costs associated with dilutive potential equity shares, and	
	• the weighted average number of additional equity shares that would have been outstanding assuming the conversion of all dilutive potential equity shares.	
(z)	Rounding of amounts:	
	Amounts disclosed in the consolidated financial statements are presented in INR in million rounded off to two decimal places as permitted by Schedule III to the Companies Act, 2013, unless otherwise stated.	
2.	Significant accounting judgements, estimates and assumptions	
The preparation of consolidated financial statements requires the use of accounting estimates definition, will seldom equal the actual results. Management also needs to exercise judgement in ap Group's accounting policies. Estimates and assumptions are continuously evaluated and are historical experience and other factors including expectations of future events that are believed to l and relevant under the circumstances. This note provides an overview of the areas that involved a hig of judgement or complexity, and of items which are more likely to be materially adjusted due to esti assumptions turning out to be different than those originally assessed. Management believes that the are the most likely outcome of future events. Detailed information about each of these estir judgements is described below.		
	Judgements	
	In the process of applying the Group's accounting policies, Management has made the following judgements, which have the most significant effect on the amounts recognized in the consolidated financial statements:	
	i. Legal contingencies	
	The The Group has received various orders and notices from tax authorities in respect of direct taxes and indirect taxes. The outcome of these matters may have a material effect on the financial position,	



(All amounts in ₹ million, unless otherwise stated)

results of operations or cash flows. Management regularly analyzes current information about these matters and provides provisions for probable contingent losses including the estimate of legal expense to resolve the matters. In making the decision regarding the need for loss provisions, management considers the degree of probability of an unfavorable outcome and the ability to make a sufficiently reliable estimate of the amount of loss. The filing of a suit or formal assertion of a claim against the Group or the disclosure of any such suit or assertions, does not automatically indicate that a provision of a loss may be appropriate.

ii. Revenue Recognition on Contracts with Customers

Group generate revenue from sale of Pumps, valves and related support services. Group uses judgement with respect to accounting of multiple contracts which need to be combined and considered as single contract. The Group exercises judgement with respect to identifying contracts for which revenue need to be recognised point in time or over a period of time, depending upon when customer consumes the benefit, when the control is passed to customer, whether asset created has an alternative use and whether the Group has right to payment for performance completed till date, either contractually or legally.

iii. Ind AS 116 – Leases

In determining the lease term, management consider all facts and circumstances that create an economic incentive to exercise an extension option or not to exercise a termination option. Extension options (or periods after termination options) are only included in the lease term if the lease is reasonably certain to be extended (or not terminated).

For leases of offices and equipment's, the following factors are normally the most relevant:

- If there are significant penalties to terminate (or not extend), the Group is reasonably certain to extend (or not terminate).
- If any leasehold improvements are expected to have a significant remaining value, the Group is reasonably certain to extend (or not terminate).
- The Group consider other factors including historical lease durations and the costs and business disruption required to replace the leased asset. Most extension options in offices and equipment leases have not been included in the lease liability, because the Group could replace the assets without significant cost or business disruption.

The lease term is reassessed periodically whether an option is actually exercised (or not exercised) or the Group becomes obliged to exercise (or not exercise) it. The assessment of reasonable certainty is only revised if a significant event or a significant change in circumstances occurs, which affects this assessment, and that is within the control of the lessee.

The lease payments are discounted using the interest rate implicit in the lease. If that rate cannot be readily determined, which is generally the case for leases in the Group, the lessee's incremental borrowing rate is used, being the rate that the individual lessee would have to pay to borrow the funds necessary to obtain an asset of similar value to the right-of-use asset in a similar economic environment with similar terms, security and conditions.

(All amounts in ₹ million, unless otherwise stated)

#### Estimates and assumptions

The key assumptions concerning the future and other key sources of estimation uncertainty at the reporting date, that have a significant risk of causing a material adjustment to the carrying amounts of assets and liabilities within the next financial year, are described below. The Group based its assumptions and estimates on parameters available when the consolidated financial statements were prepared. Existing circumstances and assumptions about future developments, however, may change due to market changes or circumstances arising that are beyond the control of the Group. Such changes are reflected in the assumptions when they occur.

#### i. Warranty

The Group generally offers an 18 months warranty for its products, except for certain projects where the warranty offered may be higher to meet specific project requirements. Warranty costs are determined as a percentage of sales based on the past trends of the costs required to be incurred for repairs, replacements, material costs and servicing cost. Management estimates the related closing provision as at Balance Sheet date for future warranty claims based on historical warranty claim information, as well as recent trends that might suggest that past information may differ from future claims. The assumptions made in current period are consistent with those in the prior year. As the time value of money is not considered to be material, warranty provisions are not discounted. Refer note 19 for further information.

ii. Gratuity

The cost of the defined benefit gratuity plan and the present value of the gratuity obligation are determined using actuarial valuation. An actuarial valuation involves making various assumptions that may differ from actual developments in the future. These include the determination of the discount rate, future salary increases, attrition rate, mortality rates and expected return on planned assets. Due to the complexities involved in the valuation and its long-term nature, a defined benefit obligation is highly sensitive to changes in these assumptions. All assumptions are reviewed at the year end. The parameter most subject to change is the discount rate. In determining the appropriate discount rate for plans operated in India, the management considers the interest rates of government bonds in currencies consistent with the currencies of the post-employment benefit obligation. The mortality rate is based on Indian Assured Lives Mortality (2012-14) Ultimate. Those mortality tables tend to change only at interval in response to demographic changes. Future salary increases and gratuity increases are based on expected future inflation rates. For further details about gratuity obligations are given in note earlier 33.

iii. Recoverability of trade receivables

Judgements are required in assessing the recoverability of overdue trade receivables and determining whether a provision against those receivables is required. Factors considered include the credit rating of the counterparty, the amount and timing of anticipated future payments and any possible actions that can be taken to mitigate the risk of non-payment. Refer note earlier 39(A) for further details.

iv. Inventories

An inventory provision is recognized for cases where the realizable value is estimated to be lower than the inventory carrying value. The inventory provision is estimated taking into account various factors, including prevailing sale prices of inventory item and losses associated with obsolete / slow moving / redundant inventory items. The Group has, based on these assessments, made adequate provision in the books.



3 Property, plant and equipment									
	Freehold land	Leasehold land [Refer note (ii) below]	Buildings	Plant and equipment	Furniture and fixtures	Vehicles	Office equipment	Total	Capital work -in- progress [Refer note (v) below]
Gross carrying amount as at									
January 1, 2020	3.01	265.15	1,771.09	4,283.45	133.59	69.46	166.39	6,692.14	344.90
Additions	1	1	220.79	262.64	6.56	1.76	12.48	504.23	1
Disposals	T	T	(2.24)	(119.35)	(7.55)	(1.85)	(10.32)	(141.31)	(93.90)
Transferred to Right-of-use assets	1	(265.15)	1	1	1	1	1	(265.15)	1
Balance as at December 31, 2020	3.01	1	1,989.64	4,426.74	132.60	69.37	168.55	6,789.91	251.00
Accumulated depreciation	1	14.20	655.42	2,720.12	109.20	45.05	91.41	3,635.40	T
Charge for the year (Refer note 28)	T.	1	117.95	245.42	9.77	11.68	12.54	397.36	- I
Disposals	T	1	(1.53)	(116.24)	(7.44)	(1.58)	(9.39)	(136.18)	1
Transferred to Right-of-use assets	1	(14.20)			1	1		(14.20)	T
Balance as at December 31, 2020	1	1	771.84	2,849.30	111.53	55.15	94.56	3,882.38	1
Net carrying amount as at December 31, 2020	3.01	- I	1,217.80	1,577.44	21.07	14.22	73.99	2,907.53	251.00
	Freehold land	Leasehold land [Refer note (ii) below]	Buildings	Plant and equipment	Furniture and fixtures	Vehicles	Office equipment	Total	Capital work -in- progress [Refer note (v) below]
Gross carrying amount as at	3.01	I	1,989.64	4,426.74	132.60	69.37	168.55	6,789.91	251.00
Additions	I	ı	34.19	283.27	8.65	1.16	8.19	335.46	140.76
Disposals	I	I	(2.24)	(105.93)	(2.88)	(12.95)	(2.20)	(126.20)	ı
Balance as at December 31, 2021	3.01	I	2,021.59	4,604.08	138.37	57.58	174.54	6,999.17	391.76
Accumulated depreciation as at January 1, 2021	ı	1	771.84	2,849.30	111.53	55.15	94.56	3,882.38	
Charge for the year (Refer note 28)	I		122.35	263.38	10.07	5.99	12.21	414.00	I
Disposals	I	'	(1.66)	(98.17)	(2.84)	(12.13)	(1.94)	(116.74)	'
Balance as at December 31, 2021	I	I	892.53	3,014.51	118.76	49.01	104.83	4,179.64	I
Net carrying amount as at	10 6		70 061 1	1 500 51	17 01	0	11	010 57	
December 31, 2021	10.6		1,129.06	/ C. 78 C, 1	19.61	/ (. 8	69./1	2,819.23	571./6

(All amounts in  $\overline{\mathfrak{T}}$  million, unless otherwise stated)

(All amounts in ₹ million, unless otherwise stated)

Notes:

- (ii) Leasehold land mainly pertains to manufacturing plant located at Shirwal. Leasehold land is transferred to Rightof-use asset in accordance with 'Ind AS 116 : Leases' with effect from January 1, 2020 (Refer note 4).
- (iii) The Company has reduced the useful life of 'Plant and equipment' of Cast Iron Foundry on the basis of revised business plan effective from November 1, 2020. As a result, the accelerated depreciation of INR 18.18 million has been charged to the Consolidated Statement of Profit and Loss during the year ended December 31, 2021 (December 31, 2020: INR 3.04 million).
- (iv) Capital work-in-progress mainly includes building under construction and plant and machinery in the process of installation.
- (v) The additions to capital work-in-progress are net after considering the transfers to property, plant and equipment. Gross additions to capital work-in-progress and transfers to property, plant and equipment are as follows:

	Capital work	x-in-progress
	As at	As at
	December 31, 2021	December 31, 2020
Opening carrying value	251.00	344.90
Additions	475.06	408.57
Transfers to property, plant and equipment	(334.30)	(502.47)
Closing carrying value	391.76	251.00

#### 4 Right-of-use assets

	Leasehold land	Buildings	Total
Gross carrying amount as at January 1, 2021	265.15	21.25	286.40
Additions	-	22.37	22.37
Disposals	-	(0.48)	(0.48)
Balance as at December 31, 2021	265.15	43.14	308.29
Accumulated depreciation as at January 1, 2021	17.01	6.47	23.48
Charge for the year (Refer note 28)	2.81	8.79	11.60
Disposals	-	(0.22)	(0.22)
Balance as at December 31, 2021	19.82	15.04	34.86
Net carrying amount as at December 31, 2021	245.33	28.10	273.43

Details of Leases : The Group's leasing arrangements include land and building for office premises and service stations. Rental contracts for office premises and service stations are typically made for fixed periods of 3 to 15 years, but have extension options.

(	i)	Amount recognise	ed in the	Consolidated	Statement	of Profit and Loss
- 1	1)	milliount recognise	a m un	Consonated	otatement	of From and Loss

	Note	December 31, 2021	December 31, 2020
Interest expense on lease liabilities	27	2.71	1.69
Depreciation on right-of-use assets	28	11.60	9.28
Expenses related to short term leases	29	1.29	4.79
(included as rent in Other expenses)			

The total cash outflow for the year December 31, 2021 for leases is INR 11.94 million

(ii) Extension and Termination option :

Extension and termination options are included in a number of lease contracts. These terms are used to maximise operational flexibility in terms of managing contracts.

i) Refer to note earlier 32 (c) for disclosure of contractual commitments for the acquisition of property, plant and equipment.



(All amounts in ₹ million, unless otherwise stated)

5 Other Intangible assets

	Copyrights, patents and other intellectual property rights, services and operating rights	Computer software	Total
Gross carrying amount as at January 1, 2020	59.26	87.87	147.13
Additions	-	8.66	8.66
Disposals	-	(0.71)	(0.71)
Balance as at December 31, 2020	59.26	95.82	155.08
Accumulated Amortisation Balance as at January 1, 2020	56.57	74.45	131.02
Charge for the year (Refer note 28)	1.14	9.92	11.06
Disposals	-	(0.71)	(0.71)
Balance as at December 31, 2020	57.71	83.66	141.37
Net carrying amount as at December 31, 2020	1.55	12.16	13.71

	Copyrights, patents and other intellectual property rights, services and operating rights	Computer software	Total
Gross carrying amount			
as at January 1, 2021	59.26	95.82	155.08
Additions	-	10.25	10.25
Disposals	(59.26)	(0.12)	(59.38)
Balance as at December 31, 2021	-	105.95	105.95
Accumulated Amortisation			
Balance as at January 1, 2021	57.71	83.66	141.37
Charge for the year (Refer note 28)	0.74	9.00	9.74
Disposals	(58.45)	(0.12)	(58.57)
Balance as at December 31, 2021		92.54	92.54
Net carrying amount as at December 31, 2021		13.41	13.41

(All amounts in  $\mathbb{R}$  million, unless otherwise stated)

### 6(a) Investments

	As at December 31, 2021	As at December 31, 2020
Investment in associate	697.48	662.32
KSB MIL Controls Ltd. equity shares (December 31, 2020 - 735,000 equity shares) of INR 10 each fully paid Investment in equity instruments of other entities Mula Pravara Electric Co - operative Society Ltd. equity shares (December 31, 2020 equity shares) of INR 25 each fully paid	0.40	0.40
Total (unquoted investments)	697.88	662.72
Less : Aggregate amount of provision for impairment in the value of investments	(0.40)	(0.40)
Total Investments	697.48	662.32

### 6(b) Loans

Non-current	As at	As at
	December 31, 2021	December 31, 2020
Unsecured, considered good		
Loans to employees	83.57	43.19
Security deposits	38.70	38.08
Unsecured, considered doubtful		
Security deposits	5.30	5.30
	127.57	86.57
Less: Provision for doubtful security deposits	(5.30)	(5.30)
Total	122.27	81.27

Current	As at December 31, 2021	As at December 31, 2020
Unsecured, considered good		
Loans and advances to employees	27.07	18.73
Total	27.07	18.73



(All amounts in ₹ million, unless otherwise stated)

7	Trade receivables		
		As at	As at
		December 31, 2021	December 31, 2020
	Trade receivables	2,865.45	2,631.34
	Receivables from related parties (Refer note 34)	312.95	457.61
		3,178.40	3,088.95
	Less: Loss allowance	(253.21)	(254.95)
	Total	2,925.19	2,834.00
	Current portion	2,779.83	2,667.59
	Non-current portion	145.36	166.41
	Break-up of security details		
		As at	As at
		December 31, 2021	December 31, 2020
	Trade receivables considered good - Unsecured	2,925.19	2,834.00
	Trade receivables - credit impaired	253.21	254.95
		3,178.40	3,088.95
	Less: Loss allowance	(253.21)	(254.95)
	Total	2,925.19	2,834.00
8 (a)	Cash and cash equivalents		
0 (4)		As at	As at
	Balances with banks	December 31, 2021	December 31, 2020
	In current accounts	96.80	523.40
	In EEFC accounts	184.04	342.39
	Deposits with original maturity of less than three months	284.30	4.35
	Cash on hand	0.51	0.54
	Total	565.65	870.68
8 (b)	Bank balances other than 8 (a) above		
0 (0)		As at	As at
		December 31, 2021	December 31, 2020
	Balances with banks		
	Fixed deposits*	2,973.27	3,158.59
	In earmarked accounts		
	Unpaid dividend accounts	6.38	4.24
	Total	2,979.65	3,162.83
	*Includes INR 1,137.88 million (December 31, 2020: INR 462.19 n	nillion) held as lien by bank	against credit facilities.
9	Other financial assets-current		
		A = = +	Α

	As at December 31, 2021	As at December 31, 2020
Interest accrued on deposits with banks Derivative asset	100.28 0.96	96.24 6.61
Total	101.24	102.85

(All amounts in ₹ million, unless otherwise stated)

#### 10 Inventories

	As at	As at
	December 31, 2021	December 31, 2020
Raw materials (includes in transit INR 84.79 million;		
December 31, 2020: INR 194.50 million)	1,052.21	1,093.20
Work-in-progress	2,197.82	1,721.82
Finished goods (includes in transit INR 131.19 million;		
December 31, 2020: INR 140.67 million)	746.42	641.92
Stock-in-trade	163.76	102.65
Stores and spares	62.32	45.05
Loose tools	8.31	4.11
Total	4,230.84	3,608.75

The cost of inventories recognised as an expense during the year is disclosed in Note 23, 24 and 25. The cost of inventories recognised as an expense include write-down of inventories of INR 55.44 million (December 31, 2020: INR 166.75 million) and reversal of write-down of inventories of INR 46.10 million (December 31, 2020: INR 201.94 million).

#### 11 Other non-current assets

	Other non-current assets		
		As at	As at
		December 31, 2021	December 31, 2020
	Capital advances	12.77	7.19
	Advances other than capital advances		
	Prepaid expenses	1.54	0.88
	Balances with government authorities		
	Considered good	200.28	-
	Considered doubtful	4.49	7.25
		204.77	7.25
	Less: Provision for doubtful balances	(4.49)	(7.25)
		200.28	-
	Total	214.59	8.07
2	Other current assets		
		As at	Asat
		December 31, 2021	December 31, 2020
	Prepaid expenses	10.90	12.14
	Advances to related parties (Refer note earlier 34)	3.88	0.45
	Balances with government authorities - current		
	Considered good	141.14	174.80
	Considered doubtful	28.65	7.48
		169.79	182.28
	Less: Provision for doubtful balances	(28.65)	(7.48)
		141.14	174.80
	Others*		
	Considered good	362.03	293.64
	Considered doubtful	11.59	11.59
		373.62	305.23
	Less: Provision for doubtful balances	(11.59)	(11.59)
		362.03	293.64
	Total	517.95	481.03

\*Others includes export incentives receivable and advances paid to suppliers which would be subsequently settled against purchases and export incentives receivable.

12



(All amounts in ₹ million, unless otherwise stated)

### 13 (a) Deferred tax assets (net)

The balance of deferred tax comprises temporary differences attributable to:

	As at	As at
	December 31, 2021	December 31, 2020
Deferred tax assets		
Provision for compensated absences, gratuity,		
superannuation and long service award	147.33	127.35
Provision for loss allowance and doubtful advances	76.42	72.22
Others (including allowances on payment basis)	79.47	66.11
	303.22	265.68
Deferred tax liabilities		
Impact of difference between income tax depreciation		
and Ind AS depreciation/amortisation	83.26	95.88
Fair value gain on derivative instruments	0.24	1.66
Unremitted earnings of associate	168.62	159.21
	252.12	256.75
Deferred tax assets (net)	51.10	8.93

Changes in Deferred tax assets/ (liabilities) in Consolidated Statement of profit and loss [(charged)/ credited during the year]

	Year Ended	Year Ended
	December 31, 2021	December 31, 2020
Provision for compensated absences, gratuity,		
superannuation and long service award	19.98	11.31
Provision for loss allowance and doubtful advances	4.20	21.23
Impact of difference between income tax depreciation and		
Ind AS depreciation/amortisation	12.62	10.53
Fair value of derivative instruments	1.42	(2.06)
Unremitted earnings of associate	(9.41)	(55.77)
Others	13.36	7.89
Total	42.17	(6.87)

#### 13 (b) Income taxes

The major components of income tax expense for the year ended December 31, 2021 & December 31, 2020 are: Consolidated Statement of Profit and Loss

	Year ended	Year ended
	December 31, 2021	December 31, 2020
Current income tax charge		
Current income tax		
- Current tax on profit for the current year	561.03	427.75
- Tax settlement relating to previous years [Refer note (i) belo	ow] -	190.38
- Adjustments for current tax of prior periods	(0.53)	(5.96)
Deferred tax	(44.32)	19.56
Total tax expense reported in		
the Consolidated Statement of Profit and Loss	516.18	631.73

(All amounts in ₹ million, unless otherwise stated)

Other comprehensive income section	Year ended	Year ended
	December 31, 2021	December 31, 2020
Deferred tax relating to remeasurement of		
post employment benefit obligations	(2.15)	12.69
Income tax credit to Other comprehensive income	(2.15)	12.69

Movement in income tax liabilities / (assets) (net)

	As at	As at
	December 31, 2021	December 31, 2020
Opening balance	57.14	(143.69)
Add : Current tax payable (including tax for prior period)	560.50	612.17
Less : Taxes paid (including tax paid for prior period)	(762.57)	(411.34)
Closing balance [payable/ (receivable)]	(144.93)	57.14
Assets for current tax (net)	(162.57)	(127.24)
Current tax liabilities (net)	17.64	184.38

Reconciliation of tax expense and accounting profit multiplied by statutory income tax rate :

	Year ended	Year ended
	December 31, 2021	December 31, 2020
Accounting profit before tax	2,010.07	1,569.57
Tax at statutory income tax rate of 25.17% (2020: 25.17%)	505.93	395.06
Tax effect of amounts which are not deductible (taxable)		
in calculating taxable income		
- Donations	6.66	2.55
- Other items	4.12	(0.96)
Tax settlement relating to previous years [Refer note (i) below]	-	190.38
Remeasurement of the deferred tax liability on		
Unremitted earnings of associate [Refer note (ii) below]	-	50.66
Adjustments for current-tax of prior periods	(0.53)	(5.96)
Income tax expense	516.18	631.73

(i) The Government of India has introduced 'Direct Tax Vivad Se Vishwas Act, 2020' which allows the assesses to settle the ongoing Income-tax litigations at various Adjudicating authorities. In this regard, the Company found it commercially expedient to put an end to continuous prolonged litigation and to get complete waiver of interest liability and immunity from penalty. Accordingly, the Company filed an application with the Income-tax authorities to avail the option as given under the said Act and to settle all the ongoing Income-tax litigations at various Adjudicating authorities pertaining to Assessment years from 2009-10 to 2016-17. The said application has been accepted by the Income-tax authorities. In the year ended December 31, 2021, the Company has paid INR 113.94 million towards the settlement of disputed Income-tax liability of INR 198.89 million, after adjusting of the refunds due, to the extent of INR 84.95 million. In this regard, the Company had recognized the provision of INR 190.38 million in the year ended December 31, 2020 in addition to the existing provision of INR 8.51 million.



(All amounts in ₹ million, unless otherwise stated)

(ii) In accordance with the recent amendments in sections 10(34) and 115-O of the Income-tax Act, 1961, Dividend Distribution Tax (DDT) would not be payable by companies in respect of dividends declared, distributed or paid after March 31, 2020 and similarly tax exemption under section 10(34) to recipient has been withdrawn with effect from April 1, 2020. Accordingly, the Group remeasured the deferred tax liability on Unremitted earnings of associate considering tax rate applicable to Group and the impact INR 50.66 million was recognised as a tax expense for the year ended December 31, 2020.

#### 14 (a) Equity share capital

		As at	As at
		December 31, 2021	December 31, 2020
Authorised equity share capital :			
4,00,00,000 (December 31, 2020 : 4,00,00,000)			
Equity shares of INR 10 each		400.00	400.00
	Total	400.00	400.00
Issued, subscribed and paid up :			
3,48,07,844 (December 31, 2020 : 3,48,07,844)			
Equity shares of INR 10 each		348.08	348.08
	Total	348.08	348.08

(i) Reconciliation of number of equity shares

	As at	As at
	December 31, 2021	December 31, 2020
Shares outstanding at the beginning and end of the year	3,48,07,844	3,48,07,844

#### (ii) Rights, preferences and restrictions attached to equity shares

There is only one class of shares referred to as equity shares having a face value of INR 10 per share. Each equity shareholder is entitled to one vote per share. The dividend proposed by the Board of Directors is subject to approval of the shareholders in the ensuing Annual General Meeting except in case of interim dividend. In the event of liquidation of the Group, the equity shareholders will be entitled to receive any of the remaining assets of the Group, after distribution of all preferential amounts. The distribution will be in proportion to the number of equity shares held by the shareholders.

(iii) Shares held by Ultimate Holding Company/Holding Company and/ or their Subsidiaries/Associates

	As at	As at
	December 31, 2021	December 31, 2020
Canadian Kay Pump Ltd. (Holding Company)	1,41,10,848	1,41,10,848

(All amounts in ₹ million, unless otherwise stated)

 (iv) Details of equity shares held by shareholders holding more than 5% of the aggregate equity shares in the Company

Name of the shareholder	As at December 31, 2021		As at December 31, 202	
	% holding	No. of shares	% holding	No. of shares
Canadian Kay Pump Ltd.	40.54%	1,41,10,848	40.54%	1,41,10,848
The Industrial & Prudential Investment	20.80%	71,40,000	20.51%	71,40,000
Co. Ltd.				

(v) There were neither shares bought back nor allotted either as fully paid bonus shares or under any contract without payment being received in cash, during the five years immediately preceding December 31, 2021.

#### 14(b) Other equity

(i) Retained earnings

	As at December 31, 2021	As at December 31, 2020
Opening balance	7,468.68	6,849.17
Profit for the year	1,493.89	937.84
	8,962.57	7,787.01
Less: Dividend paid	(295.87)	(278.46)
Items of other comprehensive income recognised	-	-
directly in retained earnings		-
Remeasurement of post-employment benefit		
obligations (net of tax)	4.18	(39.87)
Closing Balance	8,670.88	7,468.68
Total Retained earnings	8,670.88	7,468.68

(ii) Other reserves

	As at	As at
	December 31, 2021	December 31, 2020
Capital reserve [Refer note (i) below]	0.09	0.09
Capital redemption reserve [Refer note (i) below]	0.10	0.10
Securities premium [Refer note (i) below]	3.20	3.20
General reserve [Refer note (ii) below]	1,085.97	1,085.97
Amalgamation reserve [Refer note (i) below]	0.06	0.06
Total Other reserves	1,089.42	1,089.42
Total Other equity	9,760.30	8,558.10

Nature and purpose of Other reserves:

- (i) These reserves pertain to reserve arising on amalgamations in the past, which is required to be statutorily maintained and cannot be distributed to the shareholders.
- (ii) This reserve represents amounts transferred from retained earnings in earlier years as per the requirements of the erstwhile Companies Act, 1956. The reserve is a free reserve.



(All amounts in ₹ million, unless otherwise stated)

15	Lease liabilities			
			As at	As at
			December 31, 2021	December 31, 2020
	Non-current lease liabilities	S	20.34	8.98
	Current lease liabilities		9.55	6.76
		Total	29.89	15.74
16	Borrowings - current			
			As at	As at
			December 31, 2021	December 31, 2020
	Working capital facilities fro	om banks (unsecured)	-	600.00
		Total	-	600.00
	Terms of repayment for bor	rowings		
	Particulars	Terms of repayment	As at	As at
			December 31, 2021	December 31, 2020
	Working capital facilities	Repayable within six months	-	600.00
	from banks (unsecured)	at average interest rate		
	[Refer note - (i) below]	4.50 - 5.50 % p.a.		
		Total	600.00	600.00
	NT /			

Notes:

(i) The amount pertains to Export packing credit of INR Nil (December 31, 2020: INR 600 million). Export packing credit was obtained by the Group at a rate of interest ranging from 1.50% to 2.50% p.a repayable within six months from the date of drawdown after considering benefit of interest equalisation of 3% p.a.

Net debt reconciliation

This section sets out an analysis of net debt and the movements in net debt for each of the periods presented.

	As at	As at
	December 31, 2021	December 31, 2020
Cash and bank balance		
Cash and cash equivalents [Refer note 8 (a)]	565.65	870.68
Other bank balance* [Refer note 8 (b)]	2,973.27	3,158.59
Borrowings		
Current borrowings	-	(600.00)
Net cash and bank balance	3,538.92	3,429.27

\*Other bank balance consists of fixed deposits which are considered as short term, highly liquid investments that are readily convertible into known amounts of cash and which are subject to an insignificant risk of changes in value.

The amount of net cash and bank balance considering the amount of lease liability of INR 29.89 million (December 31, 2020: INR 15.74 million) is INR 3,509.03 million (December 31, 2020: INR 3,413.53 million)

Net debt reconciliation - Current borrowings

	As at	As at
	December 31, 2021	December 31, 2020
Nebt debt at the beginning of the year	600.00	600.00
Cash Inflow/(Outflow)	(600.00)	-
Interest on borrowings	32.55	16.31
Interest paid on borrowings	(32.55)	(16.31)
Nebt debt at the end of the year	-	600.00
		167

(All amounts in ₹ million, unless otherwise stated)

#### 17 Trade payables

* ·	As at	As at
	December 31, 2021	December 31, 2020
Total outstanding dues of micro enterprises and		
small enterprises	212.05	24.78
	212.05	24.78
Total outstanding dues of creditors other than		
micro enterprises and small enterprises		
(i) Related parties (Refer note 33)	718.16	610.30
(ii) Others	1,861.34	1,992.52
	2,579.50	2,602.82
Total	2,791.55	2,627.60

Details of dues to micro and small enterprises as defined under the MSMED Act, 2006

The Group has certain dues to suppliers registered under Micro, Small and Medium Enterprises Development Act, 2006 ('MSMED Act'). The information as required to be disclosed under MSMED Act has been determined to the extent such parties have been identified on the basis of information available with the Group.

		December 31, 2021	December 31, 2020
a)	<ul><li>i) The principal amount remaining unpaid to any supplier as at the year end</li><li>ii) The interest due remaining unpaid to any supplier as at the year end</li></ul>	200.67 0.21	22.65 0.12
b)	The amount of interest paid under MSMED Act, 2006 along with the amounts of the payment made to the supplier beyond the appointed day during the year	-	6.85
c)	The amount of interest due and payable for the period of delay in making payment (which has been paid but beyond the appointed day during the year) but without adding the interest specified under the MSMED Act, 2006	9.04	2.01
d)	The amount of interest accrued and remaining unpaid as at the year end	11.38	2.13
e)	The amount of further interest due and payable even in the succeeding years, until such date when the interest dues as above are actually paid to the small enterprise, for the purpose of disallowance of a deductible expenditure under Section 23 of the MSMED Act, 2006	-	-



(All amounts in ₹ million, unless otherwise stated)

### 18 Other financial liabilities-current

	As at	As at
	December 31, 2021	December 31, 2020
Security deposits	114.33	101.13
Unclaimed dividend	6.38	4.24
Payable for purchase of property, plant and equipment	189.86	80.00
Dealer incentive schemes	392.46	316.11
Payable to employees	121.12	165.91
Other financial liabilities	3.00	-
Total	827.15	667.39
19 (a) Provisions - Non-current		
	As at	As at
	December 31, 2021	December 31, 2020
Provision for employee benefits (Refer note earlier 33)	482.60	427.27
Provision for warranty [Refer note (ii) below]	34.07	26.24
Total	516.67	453.51
19 (b) Provisions - Current		
	As at	As at
	December 31, 2021	December 31, 2020
Provision for employee benefits [Refer note (i) below]	281.55	259.61
Provision for warranty [Refer note (ii) below]	119.54	95.49
Provision for litigations / contingencies [Refer note (iii) below]	139.66	138.22

#### Notes:

(i) Includes provision for employee bonus and incentives. For details of gratuity, superannuation, compensated absences and long service award, refer note earlier 33.

Total

540.75

- (ii) The Group offers warranty for its products. Provision for warranty is computed as a percentage of sales based on the past trends observed. The time value of money is considered to be not material and hence the provisions are not discounted. It is expected that this expenditure will be incurred over the contractual warranty period.
- (iii) Provision is towards contingencies in respect of disputed claims against the Group, the quantum of outflow and timing of which is presently unascertainable.

Movement in provisions

	Provision for warranty	Provision for litigations /
		contingencies
As at January 1, 2020		
Balance at the beginning	88.36	166.62
Charged to the Consolidated Statement of Profit & Loss		
Provision recognised (net of reversal)	71.10	(28.40)
Amounts used during the year	(37.73)	-
As at December 31, 2020	121.73	138.22

493.32

(All amounts in ₹ million, unless otherwise stated)

		Provision for warranty	Provision for litigations / contingencies
	As at January 1, 2021		0
	Balance at the beginning	121.73	138.22
	Charged to the Consolidated Statement of Profit and Loss		
	Provision recognised (net of reversal)	34.80	1.80
	Amounts used during the year	(2.92)	(0.36)
	As at December 31, 2021	153.61	139.66
20	Other current liabilities		
		Asat	Asat
		December 31, 2021	December 31, 2020
	Statutory dues payable	25.75	59.39
	Advances from customers*	1,235.96	1,394.35
	Total	1,261.71	1,453.74
	*Movement in Advance from customers during the year		
		As at	As at
		December 31, 2021	December 31, 2020
	Opening balance	1,394.35	1,401.12
	Add : Advances received during the year	744.15	953.20
	Less : Revenue recognized during the year	(902.54)	(959.97)
	Closing balance	1,235.96	1,394.35
21	Revenue from operations		
		Year ended	Year ended
		December 31, 2021	December 31, 2020
	Revenue from contracts with customers		
	Sale of products	14,660.14	11,873.01
	Sale of services	150.44	109.10
		14,810.58	11,982.11
	Other operating revenue		
	Sale of scrap	54.19	27.93
	Export incentives	108.14	71.11
		162.33	99.04
	Revenue from operations	14,972.91	12,081.15
	Notes		

Notes:

(i) Disaggregated revenue information

The table below presents disaggregated revenue from contracts with customers for the year ended December 31, 2021 and December 31, 2020. The Group believes that this disaggregation best depicts how the nature, amount, timing and uncertainty of revenues and cash flows are affected by industry, market and other economic factors.



(All amounts in ₹ million, unless otherwise stated)

	Year ended	Year ended
	December 31, 2021	December 31, 2020
Within India	11,785.04	9,608.81
Outside India	3,025.54	2,373.30
Revenue from contracts with customers	14,810.58	11,982.11
	Year ended	Year ended
	December 31, 2021	December 31, 2020
Pumps	12,474.16	9,999.65
Valves	2,336.42	1,982.46
Revenue from contracts with customers	14,810.58	11,982.11
(ii) Reconciliation of revenue recognized with contract price :		
	Year ended	Year ended
	December 31, 2021	December 31, 2020
Contract price	15,244.25	12,332.22
Adjustments for discounts, incentives, liquidated damages,	10,211,20	12,002.22
price reductions	(433.67)	(350.11)
Revenue from contracts with customers	14,810.58	11,982.11
Other income		
	Year ended	Year ended
	December 31, 2021	December 31, 2020
Interest income		
- Interest income from financials assets measured at		
amortised cost	179.73	165.83
- Others	16.03	26.89
Sundry credit balances and provisions no longer required,	2.55	24.05
written back	3.77	21.05
Net gain on foreign currency transactions and translations Fair value gain in derivative financial instruments	83.82	32.72 8.20
ran value gam in derivative infancial instruments	-	8.20

Miscellaneous income

22

Total

53.59

336.94

1,353.31

23 Cost of materials consumed

23	Cost of materials consumed			
			Year ended	Year ended
			December 31, 2021	December 31, 2020
	Opening stock of raw materials		1,093.20	1,012.48
	Add: Purchases		7,171.56	5,593.38
	Less: Closing stock of raw materials		1,052.21	1,093.20
		Total	7,212.55	5,512.66
24	Purchases of stock-in -trade			
			Year ended	Year ended
			December 31, 2021	December 31, 2020
	Purchases of stock-in-trade		1,353.31	970.63

Total

970.63

35.59

290.28

(All amounts in ₹ million, unless otherwise stated)

### 25 Change in inventories of finished goods, work-in-progress and stock-in-trade

		progress and		
			Year ended	Year ended
			December 31, 2021	December 31, 2020
	Opening inventory		,	, ,
	- Finished goods		641.92	544.92
	- Work-in-progress		1,721.82	1,523.95
	- Stock-in-trade		102.65	119.41
			2,466.39	2,188.28
	Less: Closing inventory			
	- Finished goods		746.42	641.92
	- Work-in-progress		2,197.82	1,721.82
	- Stock-in-trade		163.76	102.65
			3,108.00	2,466.39
	Net change in inventories		(641.61)	(278.11)
				(/
26	Employee benefit expense			
			Year ended	Year ended
			December 31, 2021	December 31, 2020
	Salaries and wages		1,892.66	1,655.09
	Contributions to provident and other funds		131.41	110.01
	Staff welfare expenses		129.68	97.33
	Stall wenare expenses	T ( 1		
		Total	2,153.75	1,862.43
27	Finance costs			
			Year ended	Year ended
			December 31, 2021	December 31, 2020
	Interest on borrowings		32.55	16.31
	Interest expense on lease liabilities (Refer note 4)		2.71	1.69
	Net interest expense on defined benefit obligation			15.94
	Net interest expense on defined benefit obligation			
		Total	50.40	33.94
20	Demociation and amortication and			
28	Depreciation and amortisation expenses		V 11	V 1.1
			Year ended	Year ended
			December 31, 2021	December 31, 2020
	Depreciation of property, plant			
	and equipment (Refer note 3)		414.00	397.36
	Depreciation of right-of-use assets (Refer note 4)		11.60	9.28
	Amortisation of intangible assets (Refer note 5)		9.74	11.06
		Total	435.34	417.70
29	Other expenses			
			Year ended	Year ended
			December 31, 2021	December 31, 2020
	Processing and machining charges		680.00	502.69
	Stores consumed		285.85	168.40
	Tools consumed		73.60	50.85
			/ 3.00	50.05
			215.01	170 (7
	Water, power and fuel		215.01	179.67
			215.01 35.69 31.54	179.67 8.82 22.93



(All amounts in ₹ million, unless otherwise stated)

Repairs and maintenance		
- Buildings	53.31	11.83
- Machinery	55.80	20.01
- Others	54.76	52.54
Travelling and conveyance	48.89	34.67
Packing and forwarding charges	321.84	295.87
(Net of recoveries - INR 27.20 million; December 31, 2020 - INR 17.65 million	.)	
Export selling agents	40.26	32.79
Other selling agents	11.48	11.90
Group service charges	-	36.00
Royalty charges	216.82	165.51
Expenditure on Corporate Social Responsibility [Refer note (i) below]	26.46	22.71
Fair value losses in derivative financial instruments	5.64	
Legal and professional fees [Refer note (ii) below]	29.97	31.61
Net loss on disposal of property, plant and equipment	3.69	8.40
Other computer services	147.82	114.33
Advertisements, catalogues, other advertising	9.26	63.01
Miscellaneous expenses	452.55	501.09
Total	2,800.24	2,335.63

#### (i) Expenditure on Corporate Social Responsibility December 31, 2021 December 31, 2020

Contribution to KSB Care Charitable Trust		26.46	10.75
Expenditure towards other CSR activities		-	11.96
	Total	26.46	22.71

Amount spent during the year on :		In	cash
		December 31, 2021	December 31, 2020
a. Construction/ acquisition of any asset		-	-
b. On purposes other than (a) above		26.46	22.71
	Total	26.46	22.71

(ii)	Payment to auditors (included in legal and professional fees)		
		Year ended	Year ended
		December 31, 2021	December 31, 2020
	As auditor		
	Audit fee (Including limited review and audit of consolidated		
	financial statements)	2.81	1.75
	In other capacities		
	Tax audit fee	-	0.30
	In Other Capacities		
	Accounts for tax purposes	-	0.45
	Fees for other services	0.90	1.55
	Reimbursement of expenses	0.06	0.20
	Total	3.77	4.25

(All amounts in ₹ million, unless otherwise stated)

#### 30 Earnings per equity share

	As at	As at
	December 31, 2021	December 31, 2020
Profit for the year attributable to the equity shareholders of		
the Company	1,493.89	937.84
Weighted average number of equity shares	3,48,07,894	3,48,07,894
Basic and Diluted Earnings per share (in INR)	42.92	26.94

#### 31 Contingencies and commitments

a) Contingent liabilities

	As at December 31, 2021	As at December 31, 2020
Claims against the Group not acknowledged as debts Income tax matters in dispute pending at various stages	83.51	68.93
of appeal	3.21	3.21
Excise and Service tax matters	1,097.93	501.47
Total	1,184.65	573.61

- b) The Indian Parliament has approved the Code on Social Security, 2020 which would impact the contributions by the Group towards Provident Fund and Gratuity. The draft rules for the Code on Social Security, 2020 have been released by the Ministry of Labour and Employment on November 13, 2020. The Group is in the process of assessing the additional impact on Provident Fund contributions and on Gratuity liability contributions and will complete their evaluation and give appropriate impact in the financial statements in the period in which the rules are notified become effective.
- Capital commitments
   Estimated amount of contracts remaining to be executed on capital account (net of advances) and not provided for is INR 173.66 million (December 31, 2020 INR 61.92 million)

### 32 Employee benefit obligations

As at	As at
December 31, 2021	December 31, 2020
262.30	253.53
225.90	220.82
36.40	32.71
50.74	-
36.05	-
14.69	-
248.21	222.65
199.60	179.62
48.61	43.03
24.14	29.83
21.05	26.83
3.09	3.00
	December 31, 2021 262.30 225.90 36.40 50.74 36.05 14.69 248.21 199.60 48.61 24.14 21.05



(All amounts in ₹ million, unless otherwise stated)

- A **Defined contribution plan :** Contributions are made to provident fund at a fixed percentage of employee's salary as per the regulations. The contributions are made to registered provident fund administered by the government. The obligation of the Group is limi-ted to the amount contributed and it has no further contractual nor any constructive obligation. The expense recognised during the year towards contribution to provident fund is INR 82.60 million (December 31, 2020 INR 69.24 million).
- B Compensated absences : The leave obligations cover the Group's liability for privilege leave and sick leave. The amount of provision made during the year is INR 42.61 million (December 31, 2020 INR 50.14 million). The Group does not have an unconditional right to defer settlement for any of these obligations. However, based on past experience, the Group does not expect all employees to take the full amount of accrued leave or require payment within twelve months and accordingly, amounts have been classified as current and non-current.
- C Long service award : The Group award all the employees who complete 25 years of service in the Group and the Work-men employees who complete 20 or more years of service in the Group but unable to complete 25 years due to superannuation. The amount of provision made during the year is INR 50.74 million (December 31, 2020 INR Nil). Significant estimates

The significant actuarial assumptions were as follows :

	As at December 31, 2021
Discount rate	6.35%
Gold Inflation rate	5.00%
Attrition rate	7.00%

- D Gratuity : The Group provides for gratuity for employees in India as per the Payment of Gratuity Act, 1972. Employees who are in continuous service for a period of 5 years are eligible for gratuity. The amount of gratuity payable on retirement/termination is the employee's last drawn basic salary per month computed proportionately for 15 days to one month's salary multiplied for the number of years of service. The gratuity plan is a funded plan.
- $(I) \ \ The amounts recognised in balance sheet and movements in the net benefit obligation over the year are as follows:$

Particulars	Present value of	Fair value of	Net amount
Lance 1 2020	obligation	plan assets	100.44
January 1, 2020	661.36	(461.92)	199.44
Current service cost	38.43	-	38.43
Interest expense/(income)	47.06	(32.87)	14.19
Total amount recognised in Statement of			
Profit and Loss	85.49	(32.87)	52.62
Return on plan assets	-	3.89	3.89
(Gain)/loss from experience changes	(2.41)	-	(2.41)
(Gain)/loss from change in financial assumptions	47.16		47.16
Total amount recognised in			
Other Comprehensive Income	44.75	3.89	48.64
Employer contributions	-	(43.03)	(43.03)
Benefits paid	(35.02)		(35.02)
December 31, 2020	756.58	(533.93)	222.65
	D 1 (	г. 1 (	NT .
Particulars	Present value of	Fair value of	Net amount
Particulars	obligation	plan assets	Net amount
January 1, 2021			Net amount 222.65
	obligation	plan assets	
January 1, 2021	obligation 756.58	plan assets	222.65
January 1, 2021 Current service cost	obligation 756.58 46.94	plan assets (533.93)	222.65 46.94
January 1, 2021 Current service cost Interest expense/(income)	obligation 756.58 46.94	plan assets (533.93)	222.65 46.94
January 1, 2021 Current service cost Interest expense/(income) Total amount recognised in Statement of Profit and Loss	obligation 756.58 46.94 45.36	plan assets (533.93) (32.01) (32.01)	222.65 46.94 13.35 60.29
January 1, 2021 Current service cost Interest expense/(income) Total amount recognised in Statement of Profit and Loss Return on plan assets	obligation 756.58 46.94 45.36	plan assets (533.93) (32.01)	222.65 46.94 13.35
January 1, 2021 Current service cost Interest expense/(income) Total amount recognised in Statement of Profit and Loss Return on plan assets (Gain)/loss from experience changes	obligation 756.58 46.94 45.36 92.30 - 12.90	plan assets (533.93) (32.01) (32.01)	222.65 46.94 13.35 60.29 (2.66) 12.90
January 1, 2021 Current service cost Interest expense/(income) Total amount recognised in Statement of Profit and Loss Return on plan assets (Gain)/loss from experience changes (Gain)/loss from change in financial assumptions	obligation 756.58 46.94 45.36 92.30	plan assets (533.93) (32.01) (32.01)	222.65 46.94 13.35 60.29 (2.66)
January 1, 2021 Current service cost Interest expense/(income) Total amount recognised in Statement of Profit and Loss Return on plan assets (Gain)/loss from experience changes (Gain)/loss from change in financial assumptions Total amount recognised in	obligation 756.58 46.94 45.36 92.30 - 12.90 (16.35)	plan assets (533.93) (32.01) (32.01) (2.66)	222.65 46.94 13.35 60.29 (2.66) 12.90 (16.35)
January 1, 2021 Current service cost Interest expense/(income) Total amount recognised in Statement of Profit and Loss Return on plan assets (Gain)/loss from experience changes (Gain)/loss from change in financial assumptions Total amount recognised in Other Comprehensive Income	obligation 756.58 46.94 45.36 92.30 - 12.90	plan assets (533.93) (32.01) (32.01) (2.66)	222.65 46.94 13.35 60.29 (2.66) 12.90 (16.35) (6.11)
January 1, 2021 Current service cost Interest expense/(income) Total amount recognised in Statement of Profit and Loss Return on plan assets (Gain)/loss from experience changes (Gain)/loss from change in financial assumptions Total amount recognised in Other Comprehensive Income Employer contributions	obligation 756.58 46.94 45.36 92.30 12.90 (16.35) (3.45)	plan assets (533.93) (32.01) (32.01) (2.66) (2.66) (3.15)	222.6546.9413.3560.29(2.66)12.90(16.35)(6.11)(3.15)
January 1, 2021 Current service cost Interest expense/(income) Total amount recognised in Statement of Profit and Loss Return on plan assets (Gain)/loss from experience changes (Gain)/loss from change in financial assumptions Total amount recognised in Other Comprehensive Income	obligation 756.58 46.94 45.36 92.30 - 12.90 (16.35)	plan assets (533.93) (32.01) (32.01) (2.66)	222.65 46.94 13.35 60.29 (2.66) 12.90 (16.35) (6.11)

(All amounts in ₹ million, unless otherwise stated)

(II)	The net liability disclosed above relates to funded plans are as follows:		
	Particulars	As at	As at
		December 31, 2021	December 31, 2020
	Present value of funded obligation	796.82	756.58
	Fair value of plan assets	(548.61)	(533.93)
	Deficit	248.21	222.65
(III)	Significant estimates		
	The significant actuarial assumptions were as follows :		
	Particulars	As at	As at
		December 31, 2021	December 31, 2020
	Discount rate	6.35%	6.00%
	Salary growth rate	7.50%	7.50%
	Attrition rate	7.00%	7.00%

### (IV) Sensitivity of actuarial assumptions

The sensitivity of defined benefit obligation to changes in the weighted principal assumptions is:

	Impact on defined benefit obligation	
	[Increase / (Decrease)]	
	As at As	
	December 31, 2021	December 31, 2020
Discount rate		
1 % increase	(43.68)	(43.12)
1 % decrease	48.44	47.85
Future salary increase		
1 % increase	51.53	50.39
1 % decrease	(47.78)	(46.74)
Attrition rate		
1 % increase	(4.80)	(3.89)
1 % decrease	3.57	5.23

The above sensitivity analysis have been determined based on reasonable possible changes of the respective assumptions occurring at the end of the year and may not be representative of the actual change. It is based on a change in the key assumption while holding all other assumptions constant. When calculating the sensitivity to the assumption, the same method is used to calculate the liability recognised in the Balance Sheet. The methods and types of assumptions used in preparing the sensitivity analysis did not change compared to the previous year.

Projected benefits payable from the fund in future years from the date of reporting:

		As at	As at
		December 31, 2021	December 31, 2020
Upto 1 year		90.57	66.66
Between 2 to 5 years		348.84	331.22
Between 6 to 10 years		427.45	405.60
More than 10 years		357.13	342.12
	Total	1,223.99	1,145.60

The weighted average duration of the defined benefit obligation is 6 years. (December 31, 2020: 6 years)

(V)	The major categories of plan assets are as follows:		
	Particulars	As at	As at
		December 31, 2021	December 31, 2020
	Funds managed by insurer	100%	100%



(All amounts in ₹ million, unless otherwise stated)

E Superannuation

The Group provides for superannuation for employees qualifying specified eligibility criteria. The amount of superannuation payable on retirement/termination is computed on the basis of employee's category and number of years of service. The superannuation plan is a funded plan.

(I) The amounts recognised in balance sheet and movements in the net benefit obligation over the year are as follows :

ue of ation	Fair value of plan assets	Net amount
9.21	(4.57)	24.64
1.65	-	1.65
2.08	(0.33)	1.75
	× /	
3.73	(0.33)	3.40
-	(0.07)	(0.07)
0.36	-	0.36
1.50	-	1.50
1.86	(0.07)	1.79
-	-	-
2.46)	2.46	-
2.34	(2.51)	29.83
ue of ation	Fair value of plan assets	Net amount
2.34	(2.51)	29.83
1.75	-	1.75
	(0.15)	1.79
1.94		
1.94	(0.15)	3.54
<u>1.94</u> 3.69		(0.02)
	(0.02)	(1.0.4)
	(0.02)	(1.94)
3.69	(0.02)	(0.47)
3.69 - 1.94)	(0.02)	· · ·
3.69 - 1.94)	(0.02)	· · ·
3.69 - 1.94) ).47)	-	(0.47)
3.69 - 1.94) ).47)	(0.02)	(0.47)
3 1.: 2.:	47) 41)	47) - 41) (0.02) - (6.80)

 (II) The net liability disclosed above relates to funded plans are as follows : Particulars

Particulars	As at	As at
	December 31, 2021	December 31, 2020
Present value of funded obligation	30.36	33.34
Fair value of plan assets	(6.22)	(2.51)
Deficit	24.14	29.83

(All amounts in ₹ million, unless otherwise stated)

(III) Significant estimates

The significant actuarial assumptions were as follows :

Particulars	As at	As at
	December 31, 2021	December 31, 2020
Discount rate	6.35%	6.00%
Attrition rate	7.00%	7.00%

#### (IV) Sensitivity of actuarial assumptions

The sensitivity of defined benefit obligation to changes in the weighted principal assumptions is:

Assumption	Impact on defined	l benefit obligation
	[ Increase / (	(Decrease) ]
	As at	As at
	December 31, 2021	December 31, 2020
Discount rate		
1 % increase	(1.28)	(1.37)
1 % decrease	1.39	1.48
Attrition rate		
1 % increase	(0.26)	(0.28)
1 % decrease	0.33	0.34

The above sensitivity analysis have been determined based on reasonable possible changes of the respective assumptions occurring at the end of the year and may not be representative of the actual change. It is based on a change in the key assumption while holding all other assumptions constant. When calculating the sensitivity to the assumption, the same method is used to calculate the liability recognised in the Balance Sheet. The methods and types of assumptions used in preparing the sensitivity analysis did not change compared to the previous year.

Projected benefits payable from the fund in future years:

		As at	As at
		December 31, 2021	December 31, 2020
Upto 1 year		9.31	5.51
Between 2 to 5 years		14.70	19.43
Between 6 to 10 years		11.12	12.41
More than 10 years		6.56	6.16
	Total	41.69	43.51

The weighted average duration of the defined benefit obligation is 4 years. (December 31, 2020: 4 years)

### (V) The major categories of plan assets are as follows:

Particulars	As at	As at
	December 31, 2021	December 31, 2020
Funds managed by insurer	100%	100%

Risk exposure for the above plans

Through its defined benefit plan, the Group is exposed to a number of risks, the most significant of which are detailed below:

(i) Asset-liability mismatch risk

Risk which arises if there is a mismatch in the duration of the assets relative to the liabilities. In managing the plan assets, Board of Trustees reviews and manages these risks associated with the funded plan. Each year, the Board of Trustees reviews the level of funding in the gratuity plan. Such a review includes asset -



(All amounts in ₹ million, unless otherwise stated)

liability matching strategy and investment risk management policy (which includes contributing to plans that invest in risk averse markets). The Board of Trustees aim to keep annual contributions relatively stable at a level such that no plan deficits (based on valuation performed) will arise.

(ii) Asset volatility

> All plan assets are maintained in a trust fund managed by a public sector insurer i.e., LIC of India. LIC has a sovereign guarantee and has been providing consistent and competitive returns over the years. The Group has opted for a traditional fund wherein all assets are invested primarily in risk averse markets. The Group has no control over the management of funds but this option provides a high level of safety for the total corpus. A single account is maintained for both the investment and claim settlement and hence, 100% liquidity is ensured. Also, interest rate and inflation risk are taken care of.

(iii) Discount rate risk

> The present value of the defined benefit obligation is calculated using discount rate based on Government bonds. The decrease in the bond yield will increase the defined benefit obligation, however the same will be partially offset by an increase in value of plan assets.

(iv) Future salary escalation risk

> The present value of the defined benefit obligation is calculated by reference to the future salaries of plan participants. As such, an increase in salary of the plan participants will increase the defined benefit

### 33

	obligation.
<mark>Disclo</mark> A	osure pursuant to Ind AS 24 'Related party transactions': Name of the related parties and nature of relationship
a.	Ultimate Parent Entity / Ultimate Controlling Party KSB Stiftung and Kuborth Stiftungs GmbH
b.	Parent Entities Canadian Kay Pump Ltd. (Direct parent) KSB SE & Co. KGaA (previously KSB AG) (next most senior parent that produces Consolidated Financials for public use)
c.	Subsidiary Pofran Sales and Agency Limited
d.	Associate KSB MIL Controls Limited (previously MIL Controls Limited)
e.	Other Related Parties with whom transactions have taken place during the year: Fellow Subsidiaries:
	1 KSB S.A.S France
	2 KSB Inc., USA
	3 KSB Pumps and Valves Pty Ltd South Africa
	4 KSB Australia Pty Limited
	5 KSB Chile S.A.
	6 KSB Singapore (Asia Pacific) PTE Ltd.
	7 KSB Limited, Hongkong
	8 KSB Pumps Co.Ltd., Thailand
	9 P.T. KSB., Indonesia
	10 KSB Taiwan Co.Ltd.
	11 KSB Ltd, Tokyo

(All amounts in  $\mathbb{R}$  million, unless otherwise stated)

33 A Name of the related parties and nature of relationship (continued):

12	KSB Brazil LtdA.
13	KSB Korea Limited
14	KSB de Mexico S.A. de C.V.
15	KSB Nederland B.V.
16	DP Industries B.V., Netherland
17	KSB Pumps Arabia Ltd.
18	KSB Limited United Kingdom
19	KSB Italia S.p.A., Italy
20	KSB Pompa Armatur Sanayi ve Ticaret AS Turkey
21	KSB Shanghai Pump Co. Ltd., China
22	Dalian KSB AMRI Valves Co., Ltd.
23	KSB Finland Oy
24	KSB Pumps Company Limited, Pakistan
25	KSB ITUR S.A., Spain
26	KSB Tech Pvt. Ltd., India
27	GIW Industries Inc., USA
28	KSB Middle East FZE, Dubai
29	KSB Service LLC, UAE
30	KSB Polska Sp. z o.o, Poland
31	KSB Bombas e Válvulas, SA
32	KSB Malaysia Pumps & Valves Sdn. Bhd.
33	KSB Finanz S.A., Luxembourg
34	KSB Sverige Aktiebolag
35	KSB Pompes ET Robintteries Sarl, Morocco
36	KSB Service GmbH, Germany
37	KSB New Zealand
38	KSB OOO, Russia
39	KSB Vietnam Company Ltd.
40	KSB Philippines
41	KSB Colombia SAS
42	KSB Valves (Changzhou) Co.,Ltd., China
43	SISTO Armaturen S.A., Luxembourg
44	Shanghai Electric KSB Nuclear Pumps and Valves Co. Ltd., China
45	PT. KSB Sales Indonesia
46	KSB Zambia Limited
47	KSB Pumps and Valves L.t.d., Slovenia



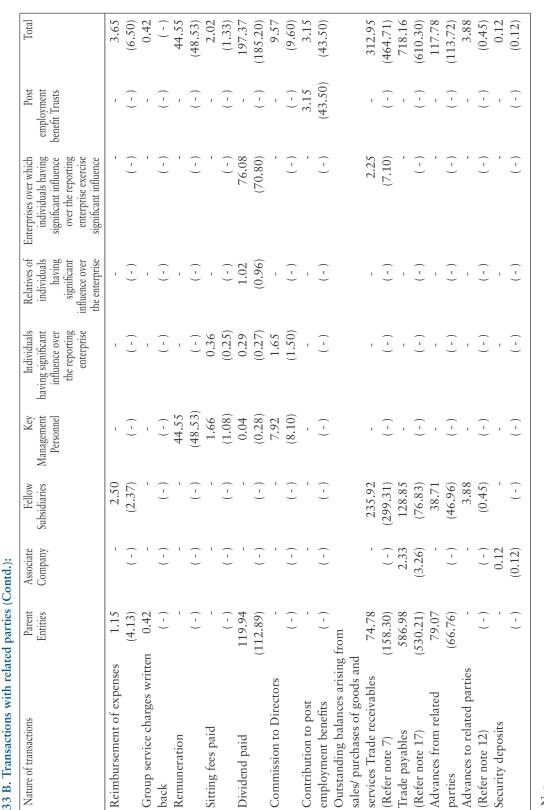
(All amounts in ₹ million, unless otherwise stated)

Т

#### 33 A Name of the related parties and nature of relationship (continued): Г

	48 KSB Pumps and Valves Limited, Kenya
	49 Pumpen-Service Bentz GmbH
	50 KSB Pump & Valve Technology service
	51 KSB (Schweiz) AG
	52 KSB Peru S.A.
	53 KSB Belgium S.A.
	54 KSB Algérie Eurl
f.	Key Management Personnel:
	1 Mr. Rajeev Jain
	2 Mr. Gaurav Swarup
	3 Mr. D. N. Damania
	4 Mr. Pradip Shah
	5 Dr. Stephan Bross
	6 Mr. V. K. Vishwanathan
	7 Dr. Matthias Schmitz
	8 Ms. Sharmila Roy Chowdhury
g.	Individuals having significant influence over the enterprise
	1 Mr. Gaurav Swarup
h.	Relatives of individuals having significant influence over the enterprise
	1 Mrs. Gyan M Swarup
	2 Mr. Vikram Swarup and Mr. Gaurav Swarup (HUF)
	3 Mr. Vikram Swarup
	4 Mrs. Bindu Swarup
	5 Mrs. Parul Swarup
i.	Enterprises over which individuals having significant influence over the reporting
	enterprise exercise significant influence
	1 The Industrial & Prudential Investment Co. Ltd.
	2 New Holding and Trading Company Ltd.
	3 Paharpur Cooling Towers Ltd.
j.	Post employment benefit Trusts
	1 KSB Pumps Employee's Gratuity Trust
	2 Grade-O-Castings Employee's Gratuity Trust
	3 KSB Pumps (Core Employee's) Superannuation Trust

<ul><li>(All amounts in ₹ million, unless otherwise stated)</li><li>33 B. Transactions with related parties:</li></ul>	unless otherwi ated parties:	ise stated)							
Nature of transactions	Parent Entities	Associate Company	Fellow Subsidiaries	Key Management Personnel	Individuals having significant influence over the reporting enterprise	Relatives of individuals having significant influence over the enterprise	Enterprises over which individuals having significant influence over the reporting enterprise exercise significant influence	Post employment benefit Trusts	Total
Purchase of goods	279.59	52.74	188.64	1	I		1	1	520.97
	(369.93)	(38.12)	(125.42)	( - )	( - )	( - )	( - )	( - )	(533.47)
Purchase of Property,	I	I	I	ı	ı	ı		ı	I
plant and equipment	( - )	(1.75)	( - )	( - )	( - )	( - )	( - )	( - )	(1.75)
Sale of goods	487.66	1.31	1,166.09	ı	ı	I	12.35	ı	1,667.41
	(518.68)	(0.23)	(1,014.56)	( - )	( - )	( - )	(28.95)	( - )	(1,562.42)
Income from services	3.09	ı	11.54	I	I	I	1	ı	14.63
	(20.48)	( - )	(10.50)	( - )	( - )	( - )	( - )	( - )	(30.98)
Site expenses	I	I	25.04	I	I	I	I	I	25.04
	( - )	( - )	(1.08)	( - )	( - )	( - )	( - )	( - )	(1.08)
Commission income	4.61	ı	ı	ı	1	ı		ı	4.61
	(5.56)	( - )	(4.43)	( - )	( - )	( - )	( - )	( - )	(66.6)
Commission expenses	12.67	I	27.60	ı	ı	I		I	40.27
	(10.10)	( - )	(15.72)	( - )	( - )	( - )	( - )	( - )	(25.82)
Group service charges	I	·	I	ı	ı	ı		ı	I
	(36.00)	( - )	( - )	( - )	( - )	( - )	( - )	( - )	(36.00)
Dividend income	I	26.83	I	ı	I	I	ı	I	26.83
	( - )	(32.71)	( - )	( - )	( - )	( - )	( - )	( - )	(32.71)
Liquidated damages	1.79	I	2.18	ı	I	I		ı	3.97
	( - )	( - )	( - )	( - )	( - )	( - )	( - )	( - )	( - )
Charges for technical /	172.87	I	13.75	I	I	I	ı	ı	186.62
professional services	(125.30)	( - )	(15.14)	( - )	( - )	( - )	( - )	( - )	(140.44)
Royalty charges	210.63	I	6.06	I	I	I	I	I	216.69
	(160.06)	( - )	(3.20)	( - )	( - )	( - )	( - )	( - )	(163.26)
Warranty charges	I	I	0.70	I	I	I	I	I	0.70
	(0.22)	( - )	(0.03)	( - )	( - )	( - )	( - )	( - )	(0.25)
Rent income	ı	I	I	ı	ı	I		ı	I
	( - )	(0.93)	( - )	( - )	( - )	( - )	( - )	( - )	(0.93)
Recovery of expenses	1.20	10.96	2.08	I	I	I	1	I	14.24
	(1.33)	(10.10)	(0.45)	( - )	( - )	( - )	( - )	( - )	(11.88)



All amounts in ₹ million, unless otherwise stated)

## Notes forming part of the Consolidated financial statements (Contd.)

KSB

1. Previous year's figures are shown in brackets. Notes :

2. The Group enters into a variety of transactions with the related parties on arm's length basis. 3. All outstanding balances are unsecured and payable in cash.

(All amounts in ₹ million, unless otherwise stated)

### 33 C. Transactions with related parties:

I Key management personnel compensation

		Year ended	Year ended
		December 31, 2021	December 31, 2020
Short term employee benefits		44.28	44.01
Post-employment benefits		0.27	4.52
	Total	44.55	48.53

Sr.	Nature of transactions	Name of the party	Year ended	Year ended
No.			December 31, 2021	December 31, 2020
1	Purchase of goods	KSB SE & Co. KGaA	279.59	369.93
		KSB MIL Controls Limited	52.74	38.12
2	Purchase of Property, plant and equipment	KSB MIL Controls Limited	-	1.73
3	Sale of goods	KSB SE & Co. KGaA	487.66	518.68
		KSB Australia Pty Limited	161.57	160.5
4	Income from services	KSB SE & Co. KGaA	3.09	20.4
		KSB Tech Pvt. Ltd., India	11.54	10.5
5	Site expenses	KSB Algérie Eurl	19.23	
		KSB Malaysia Pumps & Valves Sdn. Bhd.	1.78	0.5
		KSB Shanghai Pump Co. Ltd., China	-	0.5
5	Commission income	KSB SE & Co. KGaA KSB Service GmbH,	4.61	5.5
		Germany	-	3.9
7	Commission expenses	KSB Ltd, Tokyo	17.11	1.0
		KSB SE & Co. KGaA KSB Middle East FZE,	12.67	10.1
		Dubai	1.97	9.8
		KSB Korea Limited	4.47	3.4
8	Group service charges	KSB SE & Co. KGaA	-	36.0
9	Dividend income	KSB MIL Controls Limited	26.83	32.7
10	Liquidated damages	KSB SE & Co. KGaA	1.79	
		KSB ITALIA S.P.A.	1.96	
11	Charges for technical /	KSB SE & Co. KGaA	172.87	125.3
	professional services	KSB Tech Pvt. Ltd., India	11.09	14.7
12	Royalty charges	KSB SE & Co. KGaA	210.63	160.0

### II Material transactions with related parties



(All amounts in ₹ million, unless otherwise stated)

### 33 C. Transactions with related parties:

II Material transactions with related parties (continued)

Sr. No.	Nature of transactions	Name of the party	Year ended December 31, 2021	Year ended December 31, 2020
13	Warranty charges	KSB Pumps and Valves	December 51, 2021	December 51,2020
		(PTY)LTD.	0.47	-
		KSB Algérie Eurl	0.18	-
		KSB SE & Co. KGaA	-	0.22
14	Rent income	KSB MIL Controls Limited	-	0.93
15	Recovery of expenses	KSB MIL Controls Limited	10.96	10.10
		KSB SE & Co. KGaA	1.20	1.33
		KSB Pumps and Valves		
		(PTY)LTD.	2.00	-
16	Reimbursement of	KSB SE & Co. KGaA	1.15	4.13
	expenses	KSB S.A.S France	-	1.46
		OOO "KSB"	1.46	-
		PT KSB Indonesia	0.54	-
17	Group service charges written back	KSB SE & Co. KGaA	0.42	-
18	Remuneration	Mr. Rajeev Jain	44.55	44.21
19	Sitting fees paid	Mr. Gaurav Swarup	0.36	0.25
		Mr. D. N. Damania	0.36	0.25
		Mr. Pradip Shah	0.35	0.22
		Dr. Stephan Bross	0.17	0.18
		Mr. V. K. Vishwanathan	0.26	0.18
		Dr. Matthias Schmitz	0.27	0.07
		Ms. Sharmila Roy Chowdhury	0.25	0.18
20	Dividend paid	Canadian Kay Pump Ltd. The Industrial & Prudential	119.94	112.89
		Investment Co. Ltd.	61.54	57.12
21	Commission to	Mr. Gaurav Swarup	1.65	1.50
	Directors	Mr. D. N. Damania	1.32	1.20
		Mr. Pradip Shah	1.32	1.20
		Dr. Stephan Bross	1.32	1.20
		Mr. V. K. Vishwanathan	1.32	1.20
		Dr. Matthias Schmitz	1.32	1.20
		Ms. Sharmila Roy Chowdhury	1.32	1.20

(All amounts in ₹ million, unless otherwise stated)

### 33 C. Transactions with related parties:

II Material transactions with related parties (continued)

Sr. No.	Nature of transactions	Name of the party	Year ended December 31, 2021	Year ended December 31, 2020
22	Contribution to post employment benefits	KSB Pumps Employee's Gratuity Trust Grade-O-Castings	2.95	41.20
		Employee's Gratuity Trust	0.20	2.30

Note:

1. "Material transactions with related parties" denote entities accounting for 10% or more of the aggregate for that category of balance during respective period.

#### 34 Segment reporting

#### (A) Description of segments and principal activities

- 1 Pumps segment includes manufacturing / trading of all types of pumps like industrial pumps, submersible pumps, effluent treatment pumps, etc. and spares and services in respect thereof.
- 2 Valves segment consists basically manufacturing and trading of industrial valves and spares and services in respect thereof.

	Year ended De	cember 31, 2	021	Year ended December 31, 2020		1,2020
	Pumps	Valves	Total	Pumps	Valves	Total
(B) Segment revenue						
Total segment revenue	12,619.83	2,370.30	14,990.13	10,081.53	2,010.49	12,092.02
Inter segment revenue		(17.22)	(17.22)		(10.87)	(10.87)
Revenue from external customers	12,619.83	2,353.08	14,972.91	10,081.53	1,999.62	12,081.15
(C) Segment profit	1,627.87	172.73	1,800.60	1,242.62	115.23	1,357.85
Share of net profit of						
associate accounted for using						
the equity method			64.20			53.02
Unallocated corporate						
income/(expenses)			(0.09)			(0.08)
Finance cost			(50.40)			(33.94)
Interest income			195.76			192.72
Profit before tax			2,010.07			1,569.57
Tax expense			(516.18)			(631.73)
Profit for the year			1,493.89			937.84
(D) Segment assets	10,296.96	1,240.03	11,536.99	9,125.22	1,348.40	10,473.62
Investment in associate			697.48			662.32
Unallocated corporate assets			3,859.27			4,265.92
Total assets			16,093.74			15,401.86



(All amounts in ₹ million, unless otherwise stated)

### 34 Segment reporting

	Year ended Dece	mber 31, 20	21	Year ended I	December 31	,2020
	Pumps	Valves	Total	Pumps	Valves	Total
(E) Segment liabilities Unallocated corporate liabilities	5,129.27	832.01	5,961.28 24.08	4,973.23	733.79	5,707.02 788.66
Total liabilities			5,985.36			6,495.68
(F) Cost incurred during the period to acquire segment property, plant and equipment	412.95	68.85	481.80	407.96	11.03	418.99
(G) Depreciation and amortisation	399.20	36.14	435.34	379.85	37.85	417.70

### (H) Geographical Segments

	Year ended December 31, 2021			Year end	ed December	31,2020
	Within India	Outside India	Total	Within India	Outside India	Total
Segment revenue by geographical area based on geographical location of customers	11,947.37	3,025.54	14,972.91	9,707.85	2,373.30	12,081.15

(I) The total of non-current assets other than financial instruments, investments and deferred tax assets broken down by location of the assets is as under:

		As at December 31, 2021	As at December 31, 2020
India Other countries		3,873.38 1.91	3,568.17 2.30
	Total	3,875.29	3,570.47

(All amounts in INR million, unless otherwise stated)

### 35 Interests in other entities

(a) Subsidiary

Name of the entity	Place of business/Countr of incorporation	· ·	Ownership interest held by the Group	
	-	As at December 31, 2021	As at December 31, 2020	
Pofran Sales and Agency Limited	India	100%	100%	Commission agency
Interest in associate				
Name of the entity	Place of business	Percentage of ownership interest held by Group	Accounting method	Principal activities
KSB MIL Controls Limited	India	49%	Equity method	Manufacturing of control valves and accessories

KSB MIL Controls Limited is an unlisted entity and no quoted price is available.

### (c) Summarized financial information for associate

The summarized financial information for associate disclosed below, reflects the amounts presented in the financial statements of the relevant associate and not Group's share of those amounts.

(i) Summarized balance sheet

#### KSB MIL Controls Limited

	As at	As at
	December 31, 2021	December 31, 2020
Total current assets	1,308.41	1,437.27
Total non-current assets	722.24	515.40
Total current liabilities	610.82	602.71
Total non-current liabilities	46.44	48.32
Net assets	1,373.39	1,301.64

(ii) Reconciliation of carrying amounts

### KSB MIL Controls Limited

	As at	As at
	December 31, 2021	December 31, 2020
Opening net assets	1,301.64	1,264.54
Profit for the year	131.02	108.21
Other comprehensive income	(4.52)	(4.35)
Dividends paid	(54.75)	(66.76)
Closing net assets	1,373.39	1,301.64
Group's share in	49%	49%
Group's share in INR	672.96	637.80
Goodwill	24.52	24.52
Carrying amount	697.48	662.32



(All amounts in INR million, unless otherwise stated)

(iii) Summarized Statement of Profit and Loss

	KSB MIL Controls Limited		
	Year ended Year ended December 31, 2021 December 31, 2020		
Revenue	1,738.34	1,599.72	
Profit for the period	131.02	108.21	
Other comprehensive income	(4.52)	(4.35)	
Total comprehensive income	126.50	103.86	
Dividends received	-	-	

### (d) Commitments and contingent liabilities in respect of associates

	As at	As at
]	December 31, 2021	December 31, 2020
Share of contingent liabilities incurred jointly with other investors of the associate		
Excise and Service tax matters	0.13	0.13
Sales tax matters in dispute pending at		
various stages of appeal	-	0.25
Commitments of associate Commitment to provide funding for associate's		
capital commitments, if called	6.98	47.29
Total	7.11	47.67

#### 36 Additional information required by Schedule III

Particulars	Net Assets i.e. tota total liab		Share in profit or loss		
	As % of consolidated net assets	Amount (₹ Million)	As % of consolidated profit or loss	Amount (₹ Million)	
Parent					
KSB Limited					
December 31, 2021	93.08%	9,409.09	95.87%	1,436.17	
December 31, 2020	92.54%	8,241.97	94.34%	847.16	
Subsidiary - Indian					
Pofran Sales and Agency Limited					
December 31, 2021	0.02%	1.81	-0.01%	(0.09)	
December 31, 2020	0.02%	1.89	-0.01%	(0.08)	

(All amounts in INR million, unless otherwise stated)

Particulars	Net Assets i.e. to	otal assets minus	Share in profit or loss			
			total liabilities			
	As % of consolidated net assets	Amount (₹ Million)	As % of consolidated profit or loss	Amount (₹ Million)		
Associate - Indian (Investment as per equity method) KSB MIL Controls Limited						
December 31, 2021	6.90%	697.48	4.14%	61.99		
December 31, 2020	7.44%	662.32	5.67%	50.89		
Total - December 31, 2021	100.00	10,108.38	100.00	1,498.07		
Total - December 31, 2020	100.00	8,906.18	100.00	897.97		

#### 37 Fair value measurements

Except derivative instruments, all financial assets and financial liabilities are measured at amortised cost. Derivative instruments are classified as fair value through profit or loss. The fair value is determined using forward exchange rates at the balance sheet date. The instruments fall under level II of the fair value hierarchy as per Ind AS 113 Fair Value Measurements. Level II fair values maximise the use of observable market data and rely as little as possible on entity specific estimates. Significant inputs required to measure a level II fair value are observable. The fair value of all the instruments measured at amortised cost is not significantly different from the carrying value of such instruments.

#### 38 Financial risk management

The Group's activities exposes it to credit risk, liquidity risk and market risk. In order to minimise any adverse effects on the financial performance of the Group, derivative financial instruments, such as foreign exchange forward contracts are taken. This note explains the sources of risk which the entity is exposed to and how the entity manages the risk.

The Group's risk management is carried out by the Group's treasury department under policies approved by the Board of Directors. The board provides written principles for overall risk management, as well as policies covering specific areas, such as foreign exchange risk, interest rate risk, credit risk, use of derivative financial instruments and non-derivative financial instruments, and investment of excess liquidity.

#### (A) Credit risk

The Group is exposed to credit risk from its operating activities (primarily trade receivables) and from its financing activities, including deposits with banks and other financial instruments. For banks and other financial institutions, only high rated banks/ financial institutions are accepted. The balances with banks, loans given to employees, security deposits are subject to low credit risk and the risk of default is negligible or nil. The Group has recognized provision based on assumptions about risk of default, expected loss rates and specific identification method.

#### I Trade receivables

Credit risk arises from the possibility that customer will not be able to settle their obligations as and when agreed. To manage this, the Group periodically assesses the financial reliability of customers, taking into



(All amounts in INR million, unless otherwise stated)

account the financial condition, current economic trends, analysis of historical bad debts, ageing of accounts receivable and forward looking information. Individual credit limits are set accordingly. The Group has recognized the provision based on assumptions about risk of default, expected loss rates and specific identification method.

Movement of provision for loss allowance :

	Provision for
	Loss allowance
Provision as at January 1, 2020	174.12
Change during the year	80.83
Provision as at December 31, 2020	254.95
Change during the year	(1.74)
Provision as at December 31, 2021	253.21

#### (B) Liquidity risk

Prudent liquidity risk management implies maintaining sufficient cash and marketable securities and the availability of funding through an adequate amount of committed credit facilities to meet obligations when due and to close out market positions. Due to the dynamic nature of the underlying business, the Group's treasury maintains flexibility in funding by maintaining availability under committed credit lines.

The table below analyses the Group's financial liabilities into relevant maturity groupings based on their contractual maturities for:

- 1) all non-derivative financial liabilities, and
- 2) net and gross settled derivative financial instruments for which the contractual maturities are essential for an understanding of the timing of the cash flows.

Maturity profile of financial liabilities based on undiscounted cash flows:

	December	31,2021	December 31, 2020		
	Upto	Above	Upto	Above	
	1 year	1 year	1 year	1 year	
Borrowings	-	-	603.21	-	
Trade payables	2,791.55	-	2,627.60	-	
Lease liabilities	10.46	28.21	7.40	10.34	
Other financial liabilities	827.15	-	667.39	-	

#### (C) Market risk

I) Foreign currency risk

The Group is engaged in international trade and thereby exposed to foreign exchange risk arising from foreign currency transactions, primarily with respect to the EUR and USD. Foreign exchange risk arises from future commercial transactions and recognised assets and liabilities denominated in a currency that is not the Group's functional currency (INR). The Group's risk management policy is to hedge purchases and sales separately. The Group uses foreign exchange forward contracts to hedge its exposure in foreign currency risk.

(All amounts in INR million, unless otherwise stated)

i) Foreign currency risk exposure

The Group's exposure to foreign currency risk at the end of the reporting period expressed in ₹ million, are as follows :-

	December 31, 2021				December 31, 2020					
	EUR	USD	AUD	GBP	BDT	EUR	USD	AUD	GBP	BDT
Financial assets										
Trade receivables	72.82	580.43	-	-	-	191.55	439.30	-	-	-
Bank balances in EEFC accounts	2.29	181.75	-	-	4.92	136.17	206.21	-	-	-
Derivative assets - Foreign	-	(43.95)	-	-	-	(17.62)	(60.89)	-	-	-
exchange forward contracts										
(Sell Foreign Currency)										
Net exposure to foreign currency risk (assets) Financial liabilities	75.11	718.23	-	-	4.92	310.10	584.62	-	-	-
Trade payables	365.87	219.32	0.12	0.22	-	248.99	199.64	1.06	8.28	-
Derivative liabilities - Foreign exchange forward contracts (Buy Foreign Currency)	-	-	-	-	-	-	-	-	-	-
Net exposure to foreign currency risk (liabilities)	365.87	219.32	0.12	0.22		248.99	199.64	1.06	8.28	_

ii) Sensitivity

The sensitivity of profit and loss to changes in the exchange rates arises mainly from foreign currency denominated financials instruments:

	Impact on profit before tax		
	December 31, 2021	December 31, 2020	
EUR sensitivity			
INR/EUR - Increase by 5% (December 31, 2020-5%)*	(14.54)	3.06	
INR/EUR - Decrease by 5% (December 31, 2020-5%)*	14.54	(3.06)	
USD sensitivity			
INR/USD - Increase by 5% (December 31, 2020-5%)*	24.95	19.25	
INR/USD - Decrease by 5% (December 31, 2020-5%)*	(24.95)	(19.25)	
err 1 1·11 1·11			

\* Holding all other variables constant

II) Interest rate risk

The Group's main interest rate risk arises from short term borrowings and deposits taken / placed over a period of time on frequent basis thereby exposing the Company to interest rate risk. The Group's policy is to have fixed interest rate at the time of deal execution.

### 39 Capital management

#### a) Risk management

The Group's objectives when managing capital are to safeguard their ability to continue as a going concern, so that they can continue to provide returns for shareholders and benefits for other stakeholders, and maintain an optimal capital structure to reduce the cost of capital. For the purpose of the Group's capital management, capital includes issued equity capital and all other equity reserves attributable to the equity holders of the parent. The primary objective of the Group's capital management is to maximise the shareholders value. The Group manages its capital structure and makes adjustments in light of changes in economic conditions and the requirements of the financial covenants. The Group is virtually debt-free and has net cash and bank balance. Refer note 16 for Net debt reconciliation.



(All amounts in INR million, unless otherwise stated)

No changes were made in the objectives, policies or processes for managing capital during the years ended December 31, 2021 and December 31, 2020.

b) Dividends

	December 31, 2021	December 31, 2020
(i)	Equity shares	
	Final dividend paid for the year ended December295.87	208.85
	31, 2020 of INR 8.50 (December 31, 2019 of INR 8.00)	
	per fully paid share	
	Dividend distribution tax on final dividend	42.25
(ii)	Dividends not recognised at the end of the reporting period	
	The directors have recommended the payment of 435.10	295.87
	a final dividend of INR 12.50 per fully paid equity	
	share (December 31, 2020 - INR 8.50). This	
	proposed dividend is subject to the approval of	
	shareholders in the ensuing annual general	
	meeting.	

### 40 Recent Accounting Pronouncements:

Ministry of Corporate Affairs (MCA), vide its notification dated March 24, 2021, amended Schedule III of the Companies Act, 2013 with effect from April 1, 2021. There are key amendments relating to Division II, which relate to companies whose financial statements are required to comply with Companies (Indian Accounting Standards) Rules 2015.

The aforesaid notification is applicable for the financial year commencing from April 1, 2021. Thus management will evaluate disclosures required and applicable to Financial statements issued in respect of accounting years commencing on or after April 1, 2021."

41 The Novel Coronavirus (COVID-19) is a Global Pandemic which impacted businesses globally including in India. The Group had shutdown all plants and offices in adherence to nationwide lockdown effective March 23, 2020, as declared by Government of India to prevent and contain the spread of Coronavirus outbreak. The Group resumed its operations across India in a phased manner as the Government of India progressively relaxed the lockdown. Further, in line with the advisories, orders and directions issued by the respective local Government Authorities, to prevent and contain the spread of Novel Coronavirus (COVID-19) outbreak, most of the Group's manufacturing facilities and offices at various locations were under temporary shutdown for certain period of the quarter ended June 30, 2021. The Management has made an assessment of liquidity, recoverable values of its financial and non-financial assets taking all relevant external and internal factors into consideration and has concluded that there are no material adjustments required in the financial statements. However, the impact assessment of COVID-19 is a continuous process, given the uncertainties associated with its nature and duration. The Group will continue to closely monitor any material changes to future economic conditions.

### 42 Events occurring after the reporting period

Refer to note 39 (b) (ii) for the final dividend recommended by the directors which is subject to the approval of shareholders in the ensuing general meeting.

43 Previous year's figures have been regrouped / reclassified wherever considered necessary to conform current year's classification / disclosure.

In terms of our report of even date

For Price Waterhouse Chartered Accountants LLP Firm Registration Number: 012754N/N500016

Neeraj Sharma Partner Membership No.: 108391

Place : Pune Date : February 24, 2022 For and on behalf of the Board of Directors

Gaurav Swarup Chairman (DIN: 00374298) Place: Kolkata Rajeev Jain Managing Director (DIN: 07475640) Place: Pune

Date: February 24, 2022

D. N. Damania Director (DIN : 00403834) Place : Pune Milind Khadilkar Chief Financial Officer Place : Pune Mahesh Bhave Company Secretary Place : Pune





# Products development

Various innovative products were introduced to cater to domestic segment





# **Promotional Activities**

### **Exhibitions :**



- - - -

## TV Campaign



### In Shop Branding



### Van Campaign



### Auto Hood branding



. . . . . . . . . . . . . . . . . . .





KSB Care Charitable Trust, is the company's initiative that undertakes social welfare projects in and around the manufacturing plants, to enhance the quality of life of underprivileged children, women and the elderly. Projects are implemented in and around Pune, Nashik, Ahmednagar, Coimbatore and Kochi.

KSB Care Charitable Trust is the heart that pumps compassion and warmth into the society it lives in.



Vidya Mandal - Sponsor the skill development programme for 40 dumb and deaf students



**Bal Kalyan Sanstha** - Computer room set up with computers & required softwares



Niwara - Renovation of all dormitories and furniture replacement.



Mother Theresa Home - Installation of Solar Panels



GrowTree.com - Donation for tree plantation



Bal Kalyan Sanstha - Construction of Dining area

Pumps and Valves are our business. Social welfare is our responsibility.



